

Audit & Governance Committee Wednesday, 22 July 2020

ADDENDA

5. Statement of Accounts 2019/20 (Pages 1 - 146)

1.10 p.m.

Report by the Director of Finance.

The Accounts and Audit (Coronavirus) (Amendment) Regulations 2020 require the Director of Finance to publish the unaudited Statement of Accounts 2019/20 no later than 31 August 2020 and certify that they give a true and fair view of the County Council's financial position and income and expenditure for the year. This was achieved on 8 June 2020 and the unaudited accounts were published on the Council's website. The amended Regulations require the Statement of Accounts to be considered by a committee of the Council by 30 November 2020 and, following that consideration, to be approved by resolution of that committee. This report presents the accounts to the Audit & Governance Committee for consideration and approval, with the findings of the audit available in Ernst & Young LLP's audit results reports.

The Audit and Governance Committee is RECOMMENDED to

- (a) Consider and approve the Statement of Accounts 2019/20 at Annex 1;
- (b) Consider and approve the Letter of Representations 2019/20 for the Oxfordshire County Council accounts at Annex 3;
- (c) Consider and approve the Letter of Representations 2019/20 for the Oxfordshire Pension Fund accounts at Annex 4;
- (d) Agree that the Director of Finance, in consultation with the Chairman of the Committee (or Deputy Chairman in his absence), can make any further changes to the Statement of Accounts 2019/20 and letters of representation that may arise during completion of the audit.

This page is intentionally left blank

Division(s):

AUDIT AND GOVERNANCE COMMITTEE – 22 July 2020

STATEMENT OF ACCOUNTS

Report by Director of Finance

RECOMMENDATION

- 1. The Audit and Governance Committee is RECOMMENDED to
 - (a) **Consider and approve the Statement of Accounts 2019/20 at Annex** 1;
 - (b) Consider and approve the Letter of Representations 2019/20 for the Oxfordshire County Council accounts at Annex 3;
 - (c) Consider and approve the Letter of Representations 2019/20 for the Oxfordshire Pension Fund accounts at Annex 4;
 - (d) Agree that the Director of Finance, in consultation with the Chairman of the Committee (or Deputy Chairman in his absence), can make any further changes to the Statement of Accounts 2019/20 and letters of representation that may arise during completion of the audit.

Executive Summary

2. The Accounts and Audit (Coronavirus) (Amendment) Regulations 2020 require the Director of Finance to publish the unaudited Statement of Accounts 2019/20 no later than 31 August 2020 and certify that they give a true and fair view of the County Council's financial position and income and expenditure for the year. This was achieved on 8 June 2020 and the unaudited accounts were published on the Council's website. The amended Regulations require the Statement of Accounts to be considered by a committee of the Council by 30 November 2020 and, following that consideration, to be approved by resolution of that committee. This report presents the accounts to the Audit & Governance Committee for consideration and approval, with the findings of the audit available in Ernst & Young LLP's audit results reports.

Statement of Accounts

- 3. The Statement of Accounts 2019/20 is attached at Annex 1. This version includes changes made to the unaudited accounts as agreed with the auditors as set out below and in Annex 2.
- 4. The accounts have been compiled in accordance with the CIPFA Code of Practice on Local Authority Accounting in the United Kingdom 2019/20 (the 'Code'). An introduction to the statement of accounts is included in the Narrative Report by the Director of Finance, together with commentary on the Council's financial position and economy, efficiency and effectiveness in its use of resources over the financial year.

- 5. The statement of accounts contains the Expenditure and Funding Analysis note, followed by the four primary financial statements: The Comprehensive Income and Expenditure Statement, the Movement in Reserves Statement, the Balance Sheet and the Cash Flow Statement, together with accompanying notes. The statement of accounts also includes the Firefighters Pension Fund Accounts and the Oxfordshire Local Government Pension Fund Accounts.
- 6. There have not been any significant changes to the preparation of the Statement of Accounts for 2019/20.

Annual Governance Statement

- 7. The draft accounts were authorised for issue on 8 June 2020 which enabled the Council to proceed with the external audit within the planned timeframe. The intention was also to commence the period for the exercise of public rights at that date.
- 8. The Accounts and Audit Regulations 2015 set out that in order for the period of exercise of public rights to begin, the publication of the statement of accounts must be accompanied by the publication of the Annual Governance Statement.
- 9. The public inspection period will therefore commence on 23 July, subject to the approval of the Annual Governance Statement by this committee at the meeting on 22 July.

Impact of Covid-19

- 10. There are three areas within the statement of accounts that have the potential to be significantly impacted by Covid-19 and are subject to increased audit focus:
 - Going concern basis of preparation
 - Valuations of Property Plant and Equipment
 - Pension Liability actuarial valuation
- 11. The Code prescribes that "an authority's financial statements shall be prepared on a going concern basis; that is, the accounts should be prepared on the assumption that the functions of the authority will continue in operational existence for the foreseeable future." The Council places reliance on this and accordingly the accounts are prepared on a going concern basis. It is normal practice for external audit to make an assessment of whether or not this is reasonable. In doing so, the external auditors also place reliance on <u>Practice Note 10: Audit of financial statement of public sector bodies in the United Kingdom</u>, issued by the Public Audit Forum (a consultative and advisory forum of the four national audit agencies in the UK designed to provide a focus for developmental thinking about public audit). This sets out that the going concern issues can still arise in the public sector and may include situations where the public sector entity lacks funding for its continued existence.
- 12. The Council has incurred and is expected to incur significant additional costs and lost income as a result of Covid-19. The funding provided by Government

so far is not sufficient to meet the financial pressure. There has been significant lobbying by the local government sector setting out the immediate and medium term impact on council finances of the Covid-19 pandemic. However, the sector view has been, and remains, that funding will not be sufficient to meet costs and lost income, with a 'burden share' being expected. It is therefore appropriate to set out in the statement of accounts why, despite the current forecast shortfall in funding, the Council's accounts continue to be prepared on a going concern basis.

- 13. Note 1. Significant Accounting Policies will be updated to reflect the latest position reported to Cabinet and the work being undertaken to understand the financial impact in 2020/21 and into the medium term. It will also set out the level of General Balances and Earmarked Reserves which are available to support the budget, if required, in 2020/21 and future years.
- 14. Taking into account the level of General Balances and Earmarked reserves, it is not considered that there is a material uncertainty in respect of the Council's ability to continue as a going concern for the foreseeable future.
- 15. This assessment is still subject to review by the auditors. It is possible that the auditors will conclude that an Emphasis of Matter disclosure or a Material Uncertainty disclosure are required to be included in the audit report as a result of the operating environment created by the Covid-19 pandemic.
- 16. Note 58. Events After the Reporting Period has been updated to reflect the greater level of uncertainty around valuations of Property Plant and Equipment and Pension Fund valuations arising from changes to market conditions. Both valuations are subject to the use of assumptions by external specialists and require reliance to be placed on observable historic data and trends which may not be applicable to the current economic environment. Due to the size of the value of Property Plant and Equipment and the pension fund liability small changes to the assumptions can have a material impact on the statement of accounts. Although it should be noted that these are accounting adjustments and there would be no impact on the General Fund and therefore no impact on the Council Tax Requirement.
- 17. The audit team have sought specialist input from their inhouse valuation and actuarial teams to conclude these areas of the audit.

Changes to the unaudited accounts

18. Annex 2 sets out the agreed changes which have been made during the audit to the unaudited accounts published on 8 June 2020 and the rationale for the changes. Further changes may be identified during the conclusion of the audit.

Unadjusted differences

19. An unadjusted difference is reported when auditors identify a misstatement that has not been adjusted by management which falls above the misstatement materiality of £0.920m but below the overall materiality assessment of £18.4m.

20. At this stage there are no unadjusted differences to report for 2019/20. However, as the audit has not concluded there is a possibility that unadjusted differences could arise. If this is the case, the Letter of Representations must include management's rationale for not correcting the misstatement and be approved by the Audit and Governance Committee or by approved delegation.

Letters of Representations

- 21. Auditing standards require Ernst & Young LLP to obtain representations from management on certain matters material to their audit opinion. Separate letters of representations are required for the Oxfordshire County Council accounts and the Local Government Pension Fund accounts. The Audit & Governance Committee is required to consider and approve the letters of representations before they are signed by the Director of Finance and the Chairman of the Committee.
- 22. Draft Letters of Representation for the County Council and Pension Fund accounts are included at Annex 3 and 4 respectively. The draft letters are likely to be subject to change to reflect the outcome of the going concern work. Therefore, the committee is asked to agree that the Director of Finance, in consultation with the Chairman of the Committee (or Deputy Chairman in his absence), can make any further changes to the letters of representation that may arise during completion of the audit (recommendation d)

Conclusion of the audit

- 23. The audit cannot be concluded until after the period for the exercise of public rights has been completed and as noted above, there are other areas where audit work is still ongoing. However, the majority of the testing has been undertaken and it is expected that the audit can be concluded by early September.
- 24. It is anticipated that the auditors will issue an unqualified opinion on the 2019/20 Statement of Accounts, although it may be necessary for the auditors to include an Emphasis of Matter paragraph as a result of uncertainty arising from the impact of the Covid-19 pandemic. Ernst & Young LLP's audit results reports set out that, at this stage of the audit, there are no amounts that have been identified that are individually or in aggregate material to the presentation and disclosures of the consolidated financial statements for the year ended 31 March 2020.

LORNA BAXTER

Director of Finance

Background papers: None

Contact Officer: Hannah Doney, Head of Corporate Finance hannah.doney@oxfordshire.gov.uk

July 2020

Oxfordshire County Council

Statement of Accounts

2019/2020



Narrative Report by the Director of Finance	3
Statement of Responsibilities for the Statement of Accounts	13
Expenditure and Funding Analysis	14
Comprehensive Income and Expenditure Statement	15
Movement in Reserves Statement	16
Balance Sheet	17
Cash Flow Statement	18
Notes to the Core Financial Statements (see table on next page)	19
ଅନ୍ତ The Local Government Pension Fund Accounts ଦ୍	92
Be Fire-fighters' Pension Fund Accounts	120
Independent Auditor's Report to the Members of Oxfordshire County Council – to follow	
Annual Governance Statement – to follow	
Trust Funds	122
Glossary	123

- 1. Summary of significant accounting policies
- 2. Critical judgements in applying accounting policies
- 3. Assumptions made about the future and other sources of estimation uncertainty
- 4. Adjustments in the Expenditure and Funding Analysis
- 5. Analysis of income and expenditure by nature
- 6. Adjustments between accounting basis and funding basis under regulations
- 7. Dedicated Schools Grant (DSG)
- 8. Partnership Schemes under section 75 of the National Health Service Act 2006
- 9. Members' Allowances
- 10. Audit Fee
- 11. Senior Officers' Remuneration
- **1**2. Exit Packages
- 213. Operating Leases
- **0**14. Other operating expenditure
- ▲5. Financing and Investment Income and Expenditure
- 16. Financial Instruments Income, Expenses, Gains and Losses
- 17. Retirement Benefits
- 18. Pension Reserve
- 19. Taxation and Non Specific Grant Income
- 20. Grant Income
- 21. Related Party Transactions
- 22. Property, Plant & Equipment
- 23. Investment Properties
- 24. Assets held for sale
- 25. Intangible assets
- 26. Heritage Assets
- 27. Valuation of non current assets
- 28. Private Finance Initiative (PFI) and similar contracts Homes for Older People

- 29. Capital Spending
- 30. Capital Financing
- 31. Capital Financing Requirement
- 32. Capital Commitments
- 33. Financial Instrument Carrying Values
- 34. Financial Instrument Fair Values
- 35. Long Term Debtors
- 36. Debtors
- 37. Cash and Cash Equivalents
- 38. Risks arising from financial instruments
- 39. Creditors
- 40. Provisions
- 41. Deferred Income
- 42. Capital Grants Receipts in Advance
- 43. County Fund Balance
- 44. Earmarked Reserves
- 45. Usable Capital Receipts
- 46. Capital Grants and Contributions Unapplied
- 47. Unusable Reserves
- 48. Pooled Funds Adjustment Account
- 49. Revaluation Reserve
- 50. Capital Adjustment Account
- 51. Collection Fund Adjustment Account
- 52. Accumulated Absences Account
- 53. Cash Flow Statement Operating Activities
- 54. Cash Flow Statement Investing Activities
- 55. Cash Flow Statement Financing Activities
- 56. Contingent Liabilities and Assets
- 57. Events after the Reporting Period
- 58. Changes in Accounting Policy
- 59. Authorisation of the Accounts

Introduction

The purpose of the Narrative Statement is to provide information on the Council, its main objectives and strategies and the principal risks it faces. It sets out information to help readers understand the Council's financial position and performance during 2019/20.

Oxfordshire County Council provides services to residents, businesses and communities across the whole county.

We are responsible for children's and adult social care, public health, support for education and families, highways, waste disposal, libraries and cultural services, fire and rescue and a range of community safety services.

We participate in and lead key partnerships that work to deliver housing and growth, environmental benefits, safer communities and improved heat th and wellbeing for all Oxfordshire residents.

With our partners at Cherwell District Council, we are developing an innovative new model of working in local government, focusing on delivering joined up approaches that maximise benefits for residents.

We use the learning from this partnership to improve our work with all of Oxfordshire's councils and other organisations.

Vision for Oxfordshire

Oxfordshire County Council's ambition, as set out in our Corporate Plan, is for a county where local residents and businesses can flourish - a thriving Oxfordshire.



Our Corporate Plan 2019-22 set out our vision for thriving communities for everyone in Oxfordshire. It explained the priorities and focus for us to achieve our vision. It explained how we will realise our vision and how we measure progress through our robust performance management framework.

You can read more about our Vision and Corporate Plan on our website.

- Vision: <u>https://www.oxfordshire.gov.uk/council/our-vision</u>
- Corporate Plan 2019-22: <u>https://www.oxfordshire.gov.uk/sites/default/files/file/about-council/CorporatePlan.pdf</u>
- In February 2020 our Corporate Plan was updated. Our new corporate plan for 2020-24 is published here: <u>https://www.oxfordshire.gov.uk/sites/default/files/file/about-</u> <u>council/CorporatePlan2020.pdf</u>

Out "thriving communities" may be ones of place – from inner city areas to higher communities market towns, villages to rural hamlets – or ones based on age, race, refigion or other factors. The Council must ensure that we remain responsive to local issues and local need and must work hard to provide value for money and deliver effective and efficient services.

Our core services in 2019/20 included:

- Children, Education and Families (including the safeguarding of children, looked after children, services to vulnerable children and young people and their families, adoption and fostering services and some education services)
- Adult Social Care (commissioning and providing services which keep adults safe and provide the support our residents need for independent living).
- Services for public health including mental health
- Highways maintenance and transport planning
- Strategic spatial planning including major infrastructure, inward investment and housing growth

- Strategic environmental management including carbon emissions reduction, energy efficiency and waste disposal
- Community safety including Fire and Rescue and Trading Standards
- Cultural Services including libraries, museums and the Music Service
- Coroners' and Registration services

These services are either provided directly by the Council or are commissioned from and delivered by other organisations. Most of these services are mandatory, meaning that the Council must provide them because it is under a statutory duty to do so.

Our leadership and workforce

Our Constitution sets out the rules and procedures by which the council operates.

https://www2.oxfordshire.gov.uk/cms/content/council-constitution

The Council has 63 members (or 'councillors'), elected by the public to represent a particular local area, or 'Division'. Collectively they are responsible for the democratic structure of the council, overseeing our key policies and services and setting the council's annual budget and capital programme. More information can be found on our website.

https://www.oxfordshire.gov.uk/cms/public-site/about-your-council

The Leader of the Council is Cllr Ian Hudspeth. Cllr Hudspeth appoints a Cabinet, responsible for key decisions to manage the Council's business. Details of Cabinet members and their responsibilities can be found on our website. https://www2.oxfordshire.gov.uk/cms/content/cabinet

Employees ('officers') support Cabinet and Council in their work and manage the Council's services and operations. The Chief Executive (Yvonne Rees) leads the most senior group of officers, the Chief Executive's Direct Reports (CEDR), who advise councillors on policy and implement councillors' decisions. As at 31 March 2020 the Council's staff complement stood at 4123.42 FTE (fulltime equivalent) posts, representing 5,079 employees. Most staff are structured into one of several directorates, each responsible for a group of services and functions in support of the Council's Vision and Corporate Plan.

The Council works in close partnership with Cherwell District Council. We developed the partnership further during the year. The two councils share a Chief Executive and senior management team, and many officers work jointly across both councils. The partnership offers opportunities to join up services for residents and reduce the costs of providing services

We also work collaboratively with partners in the public, private and voluntary sector to achieve the best outcomes for our residents. Further details of how the Council works, both internally and with external partners, can be found in our Annual Governance Statement.

ග ග Outperformance

Duting 2019/20 common approaches to performance reporting, risk management and assurance were significantly enhanced to improve focus, consistency and cohesive business management across the Council. Directorates are responsible for setting their strategies and business objectives for the year ahead and the longer term, in support of ambitions and commitments set out in the Corporate Plan.

Throughout 2019/20 we have reported on each month's performance to internal managers, councillors and the public. The monthly Business Management and Monitoring Reports bring together information on performance, finance and risk, giving a balanced picture of how the Council is doing and providing audiences with greater insight into our business than in previous years. Additionally, having reported only quarterly (four times per year) in previous years, 2019/20 was our first full year of monthly reporting, which provided internal and external audiences with a more frequent opportunity to consider the Council's progress.

The monthly reports describe performance in terms of a set of 47 indicators which most clearly demonstrate progress towards the outcomes in the Corporate Plan. The Council's performance outturn for 2019/20 has been published in detail in our Business Management and Monitoring Report: February and March 2020.

https://mycouncil.oxfordshire.gov.uk/documents/s50624/CA_MAY2620R11%20 March%202020%20OCC%20Business%20Management%20and%20Monitoring %20Report.pdf

In our monthly reports we show the latest assessment of our 47 performance indicators. Most are given a Red, Amber or Green (RAG) rating, signifying whether or not progress is on track. In deciding RAG ratings we consider data on current performance and an assessment of progress. The exceptions are a small number of indicators and outcomes for which a performance target is not appropriate, but which we include in reports to provide updates on activity in these important areas. These indicators are shaded grey. At 31 March the 47 indicators were assessed as follows:

RAG	Count	%
Green	22	47%
Amber	14	30%
Red	1	2%
Grey	10	21%

Risk Management

During 2019/20 we strengthened our risk management activities. This helped us to ensure that we continued to identify and address any uncertainties relating to the achievement of our priorities. A new Risk and Opportunities Management Strategy, agreed by Cabinet in September 2019, ensured a cohesive approach to this work. The biggest risks facing the Council – known as Leadership Risks – were reported to Cabinet in our monthly Business Management and Monitoring Reports. Leadership risks are those that are significant in size and duration and could impact on the performance of the Council as a whole, and in particular on its ability to deliver its strategic priorities.

Directorates and teams within the Council also maintained "operational" risk registers to ensure that individual services, projects or areas of business remained on course. Operational risks which become more severe can be escalated to the Leadership level for management.

Our financial operating model

The Council sets a revenue budget, medium-term financial plan (MTFP) and capital programme in the February preceding the start of the financial year. There are underpinned by a Financial Strategy, Capital & Investment Strategy, Tressury Management Strategy and a risk assessment of the level of balances required. Construction of the budget and budget proposals are subject to challenge by the Council's Leadership Team and the Director of Finance. Councillors have the opportunity to question and challenge the proposals through engagement sessions and member presentations. The Performance Scrutiny Committee scrutinises the budget proposals at its meeting in December before Cabinet propose the budget, MTFP and capital programme in January. Throughout the year, regular financial monitoring reports are presented to Cabinet.

Revenue spending plans for 2019/20

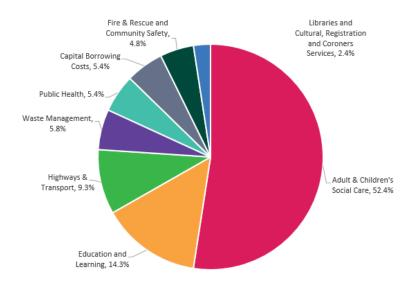
Our budget for the provision of services in 2019/20 and Medium Term Financial Plan (MTFP) to 2022/23 was agreed by Council in February 2019. The budget included funding to address demand pressures for statutory social care services which were expected to continue to rise.

The most significant risk to the 2019/20 budget was in relation to the demand led budgets and in particular children's social care, high needs and special

educational needs home to school transport which are all under significant pressure in the 2018/19 financial year when the 2019/20 budget was set. There were also a range of pressures and uncertainties in adult social care, particularly in relation to growing demand and the potential consequences of pressures on the health system. To help mitigate these risks, a contingency budget of £7.6m was built into the budget in 2019/20 to provide some degree of a safety net against directorate overspends. Savings plans continue to be an important element in setting a balanced budget and the MTFP to 2022/23 included savings of £63.7m (£36.1m in 2019/20).

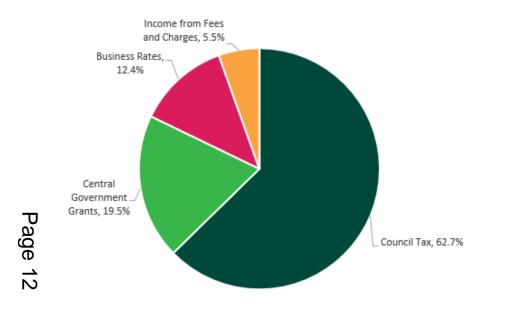
The 2019/20 budget included a planned contribution from General Balances of ± 6.0 m to support the delivery of a service redesign programme through the creation of the Transformation Reserve (See Note 44).

In total, we planned to spend £802.6m on delivering services in 2019/20:



We intended to finance £353.0m of our spending plan from specific and general government grants, contributions from other bodies, charging and interest income and a contribution from reserves and balances. Therefore, our budgeted net operating budget totalled £450.5m.

The net operating budget was financed from: Business Rates (£74.2m); and Council Tax (£376.4m). Council tax for a Band D property was set at £1,468.83. This was a 2.99% increase from 2018/19.



Revenue Financial outturn position

Revenue

As set out in the table that follows there was a ± 3.7 m variation to directorate budgets at year end. The most significant overspend was within Children's Services, of which ± 4.5 m related to an increase in demand within the Corporate Parenting budget for higher cost placements for children with complex needs.

As part of the budget setting process, a £7.6m contingency had been created to offset the risk of overspends occurring within demand led budgets. At year end, £4.0m was unallocated.

The year end position included £0.3m related to costs arising from measures to address the COVID-19 pandemic at the end of March funded by £0.3m of additional government grant. This funding was part of the £14.5m COVID-19 grant received from government at the end of March 2020. The remaining balance of £14.2m was carried forward to fund expenditure in 2020/21.

Other significant variations included additional interest of $\pounds 2.2m$, additional government grant of $\pounds 0.5m$, and additional $\pounds 0.1m$ relating to the gain from the business rate pooling arrangement. These variations were combined with the Directorate overspend and unspent contingency to give an overall Council underspend of $\pounds 2.5m$.

As part of the MTFP agreed by Council on 12 February 2019 it was agreed that \pounds 6.0m would be transferred from general balances (County Fund) to fund the Transformation Programme. In year there were further calls on general balances totalling \pounds 0.4m, increasing the total call on general balances to \pounds 6.4m. This was offset by the overall Council underspend of \pounds 2.5m which reduced the contribution from general balances to \pounds 3.9m. This is set out in the Movement on General Balances table on the following page.

	Original	Final	Actual	Variation
	Budget	Budget	Net Exp	Final Bgt
	£m	£m	£m	£m
Directorates				
Children's Services	113.745	118.062	122.955	4.893
Adult Services	184.027	183.974	184.571	0.597
Public Health*	0.000	0.000	0.000	0.000
Communities	113.466	112.896	112.166	-0.730
Resources	28.843	28.425	27.403	-1.022
	440.081	443.357	447.096	3.738
Strategic Measures				
Capital Financing	23.691	23.691	23.395	-0.296
Interest on Balances	-8.419	-8.419	-10.648	-2.229
Unringfenced Government Grants	-18.743	-19.176	-38.947	-19.771
Contingency	7.629	3.972	0.003	-3.969
In urance Recharge	2.897	2.897	2.903	0.006
Tensformation Savings	-1.500	-0.646	0.000	0.646
P Dulic Health Saving Recharge	-0.250	0.000	0.000	0.000
<u>1</u> 3	5.305	2.319	-23.294	-25.613
Contributions to/from				
Corporate Reserves				
Contributions to (+) / from (-)	11 100	11 100	20 5 47	10 207
reserves	11.160	11.160	30.547	19.387
From dia a	11.160	11.160	30.547	19.387
Funding Business Rates Top-up Grant	20.000	20.000	20.000	0.000
Business Rates	-39.896	-39.896	-39.896	0.000
Council Tax Requirement	-34.279	-34.279	-34.400	-0.121
Council Tax Surpluses	-369.065	-369.065	-369.065	0.000
Council Tax Surpluses	-7.306	-7.306	-7.306	0.000
Querell Cumplies () / Definit (1)	-450.546	-450.546	-450.667	-0.121
Overall Surplus (-) / Deficit (+) Planned Contribution from balances	6.000	6.290	3.682	-2.609
	-6.000	-6.290	0.135	6.425
Overall Increase (-) / Decrease (+) in General Balances	0.000	0.000	3.817	3.817
Seller at Datances		0.000		3.011

*Public Health is funded by the Public Health Grant. Under the terms and conditions of the grant any variation should be transferred to the Public Health Reserve.

General balances at 31 March 2020 were £24.1m. This is £4.8m higher than the risk assessed level of balances for 2019/20 and £0.7m higher than the risk assessed level of £23.4m for 2020/21 as set out in the Medium-Term Financial Plan (MTFP) approved by Council in February 2020.

Movement on General Balances	£m
General Balances at 1 April 2019	28.0
Calls on Balances/Returns to Balances	
Budgeted Contribution to Transformation Reserve	-6.0
Northfield School Revenue Costs	-0.3
Schools converting to academy status deficit	
balances	-0.1
Directorate Overspend after use of Corporate	
Contingency	-0.3
Strategic Measures underspend	2.8

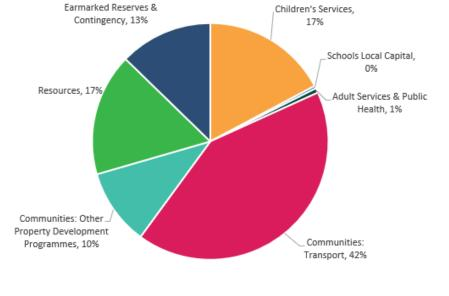
General Balances at 31 March 2020	24.1
Risked Assessed Level of General Balances 2019/20	19.3
Level of surplus balances	4.8

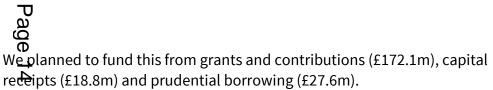
Further detail is set out in Annex C of the <u>Business Management Report to</u> <u>Cabinet on 26 May 2020</u>.

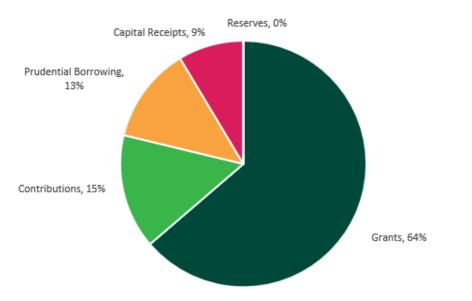
Capital

Capital investment plans for 2019/20

The original capital programme for 2019/20 was agreed by Council in February 2019. This set out an expected programme of spend of £218.5m. This included £37.6m on providing additional school places and new schools in housing developments and £91.4m on major infrastructure projects, including large road improvement schemes, and road maintenance.







In some cases, this reflected expected programmes rather than individually agreed schemes, so the position set out was overestimated at the beginning of the year.

The capital programme for 2019/20 was last updated in February 2020. At that point in the year, expected spend to 31 Match 2020 totalled £163.6m. Actual capital programme expenditure for the year 2019/20 was £105.7m. The variation between the latest programme and the final outturn is £57.9m (-35%). Of this variation, £29.8m relates to the Housing & Growth Deal programme and £7.0m relates to schemes delivered on behalf of OxLEP. These schemes will be delivered in future years.

The Capital Programme expenditure of £105.7m was funded by £78.7m of capital grants and other external contributions, £26.3m of developer contributions, £0.6m of revenue contributions and £0.1m of prudential borrowing.

Further detail is set out in the <u>Capital Outturn Report to Cabinet on 26 May</u> <u>2020</u>.

Financial Outlook and the COVID-19 pandemic

The 2020/21 revenue budget includes a planned contribution to balances of \pounds 4.6m. Taking into account the 2019/20 year end position, at the start of the year, general balances are \pounds 28.7m; \pounds 5.2m above risk assessed levels of \pounds 23.4m. This means that the County Council is in a relatively strong position to withstand the financial uncertainty created by the COVID-19 pandemic.

The government has provided some funding to local authorities to help manage additional costs incurred as a result of measures put in place to manage the pandemic. In addition to the £14.5m COVID-19 grant received in March 2020, a further tranche of funding was received in May of which the County Council's share was £12.7m taking the total allocation to £27.2m

_

Local Authorities were required to submit data on anticipated costs and lost income relating to Covid-19 to the Ministry of Housing, Communities and Local Government (MHCLG) in mid April 2020. The information required was an estimate of the impact for the 2020/21 financial year with a focus on expected costs in April 2020. Information submitted for the County Council set out an early estimate of the potential impact for 2020/21 of £64.6m. Based on the grant allocations announced to date, this leaves a potential funding shortfall of £37.3m for the 2020/21 financial year. There is also an expected impact into 2021/22, although at this stage it is not possible to accurately forecast the impact.

The ongoing impact into 2021/22 is expected due to reduced income from council tax and business rates as well as a potential on-going increase in demand in adults and children's social care and the ongoing impact of any savings planned for 2020/21 which are not delivered. Scenarios are being mediatelled which will be used to shape the early assumptions used for Service and Resource planning.

The Government has also confirmed that the Review of Relative Needs and Resource and 75% business rates retention will no longer be implemented in 2021/22. The statement also said that "the Government will continue to work with councils on the best approach to the next financial year, including how to treat accumulated business rates growth and the approach to the 2021/22 local government finance settlement". Until this approach is confirmed there is ongoing uncertainty about future funding arrangements.

Further detail is set out in Annex D of the <u>Business Management Report to</u> <u>Cabinet on 26 May 2020</u>. An update on the estimated financial impact of COVID-19 will be taken to Cabinet in June.

Basis of Preparation and Presentation

The Council produces a Statement of Accounts to provide transparency about the Council's finances, to give assurance to stakeholders that public money has been properly accounted for and that the financial standing of the council is on a secure basis.

The accounts (including notes to the accounts) for 2019/20 are set out on pages 14 to 92.

The accounts bring together all the Council's financial statements for the year 2019/20 and show its financial position as at 31 March 2020. The statements reflect both revenue and capital elements for the General Fund, including transactions relating to joint operations with other local authorities and health bodies.

The County Council is the administering authority for the Oxfordshire Local Government Pension Fund. As such, the Fund accounts are included as a disclosure within the Council's accounts.

The Statement of Accounts must provide a 'true and fair' view of the Council's financial position at 31 March 2020 and of its income and expenditure for the 2019/20 financial year. When preparing the accounts consideration is given to the materiality of information. Disclosure of information is made where omitting it could be misleading or inhibit the true and fair view.

The strong and prudent level of general balances, combined with Earmarked Reserves (Note 44), are sufficient to ensure that the County Council is able to continue to meet the cost of the provision of services over the medium term. Therefore, the accounts are prepared on a 'going-concern' basis.

Financial Statements

Compre-	Shows the accounting cost in the year of providing services in
hensive	accordance with generally accepted accounting practices rather than
Income and	the amount to be funded from taxation. Authorities raise taxation to
Expenditure	cover expenditure in accordance with statutory requirements; this may
Statement	be different from the accounting cost. The taxation position is shown in
	both the Expenditure and Funding Analysis and the Movement in
	Reserves Statement.
Movement	Shows the movement from the start of the year to the end on the
in Reserves	different reserves held by the authority, analysed into 'useable reserves'
Statement	(ie those that can be applied to fund expenditure or reduce local
	taxation) and other 'unusable reserves' (for example the Revaluation
	Reserve which holds unrealised gains and losses or the Capital
	Adjustment Account which holds adjustments between the accounting
	basis and funding basis under regulations). This statement shows how
	the movements in year of the authority's reserves are broken down
σ	between gains and losses incurred in accordance with generally
a	accepted accounting practices and the statutory adjustments required
Page	to return to the amounts chargeable to council tax for the year. The Net
	Increase/Decrease line shows the statutory General Fund Balance in the
16	year following those adjustments.
Balance	The balance sheet shows the values as at 31 March 2020 of the assets
Sheet	and liabilities recognised by the authority. The net assets of the
	authority (assets less liabilities) are matched by the reserves held by the
	authority, analysed between 'useable' and 'unusable' reserves.
Cash Flow	This summarises the changes in cash and cash equivalents during
Statement	2019/20. The statement shows how the authority generates and uses
	cash and cash equivalents by classifying cash flows as operating,
	investing and financing activities. The amount of net cash flows arising
	from operating activities is a key indicator of the extent to which the
	operations of the authority are funded by way of taxation and grant
	income or from the recipients of services provided by the authority.
	Investing activities represent the extent to which cash flows have been
	made for resources which are intended to contribute to the authority's
	future service delivery. Cash flows arising from financing activities are
	useful in predicting claims on future cash flows by providers of capital
	(ie borrowing) to the authority.

Notes to the accounts

The Notes to the Accounts explain and provide further detail behind the key items and entries within the Financial Statements. They consist of:

• Expenditure and Funding Analysis – Compares the net expenditure as funded by taxation with the accounting cost of providing services as presented in the Comprehensive Income and Expenditure Statement.

• Notes to the Accounts – Which explain some of the key items and disclosures in the accounts.

• Pension Fund Accounts – These are the accounts of the Pension Fund, which is operated for employees of the County Council, district councils and other bodies.

• Statement of Responsibilities for the Statement of Accounts – Outlines the key responsibilities in respect of the accounts, together with statements from the Chief Finance Officer and Chairman of the Audit & Governance Committee.

The objective of the Expenditure and Funding Analysis is to demonstrate to council tax payers how the funding available to the authority (ie government grants, council tax and business rates) for the year has been used in providing services in comparison with those resources consumed or earned by authorities in accordance with generally accepted accounting practices.

The Expenditure and Funding Analysis also shows how this expenditure is allocated for decision making purposes between council's directorates. Income and expenditure accounted for under generally accepted accounting practices is presented more fully in the Comprehensive Income and Expenditure Statement.

Annual Governance Statement

The Audit & Governance Committee will be asked to approve our Annual Governance Statement (AGS) at its meeting on 22 July 2020. The AGS summarises the governance framework that has been in place in the Council during 2019/20. The Statement demonstrates that we have effective arrangements for the governance of the Council and that we are satisfied that we have a robust system of internal control.

Conclusion

The end of 2019/20 was dominated by the early impacts of the COVID-19 outbreak. This will have a significant impact on the Council, our resources and our communities for several years to come. Robust financial planning and business management and reporting will be key to maintaining essential service delivery and protecting the most vulnerable.

P For 2019/20 as a whole, through careful planning and management, Oxfordshire County Council has ensured that we achieved or made good progress with our priorities for the year. We have delivered many effective and vital services to the residents and communities of Oxfordshire and have reached the end of the business year in a robust financial position.

This will serve us well in facing the uncertainties ahead in 2020/21 as we respond to the challenges of Coronavirus and continue to work towards our vision of Thriving Communities for Everyone in Oxfordshire.

The County Council's Responsibilities

The County Council is required to:

- Make arrangements for the proper administration of its financial affairs and to secure that one of its officers has the responsibility for the administration of those affairs. For Oxfordshire County Council, that officer is the Director of Finance
- manage its affairs to secure economic, efficient and effective use of resources and safeguard its assets

The Audit & Governance Committee has examined these accounts and authorised the Chairman to approve the statement of accounts on its behalf.



Chairman of the Audit & Governance Committee

The Responsibilities of the Director of Finance

The Director of Finance is responsible for the preparation of the County Council's Statement of Accounts in accordance with proper practices as set out in the CIPFA/LASAAC Code of Practice on Local Authority Accounting in the United Kingdom 2019/20 ('the Code of Practice').

In preparing this Statement of Accounts, the Director of Finance has:

- selected suitable accounting policies and then applied them consistently
- made judgements and estimates that were reasonable and prudent
- complied with the Code of Practice

The Director of Finance has also

- kept proper accounting records which were up to date
- taken reasonable steps for the prevention and detection of fraud and other irregularities

Certificate

I certify that the Statement of Accounts gives a true and fair view of the financial position of the County Council and its income and expenditure for the year ended 31 March 2020.

Signed:.....

Date

LORNA BAXTER Director of Finance A description of the purpose of this note is included in the Narrative Report.

		2018/19					2019/20	
chargea Coun	nditure ble to the ty Fund '000	Adjustments between funding and accounting basis £'000	Net Expenditure in the Comprehensive Income and Expenditure Statement £'000		Notes	Expenditure chargeable to the County Fund £'000	Adjustments between funding and accounting basis £'000	Net Expenditure in the Comprehensive Income and Expenditure Statement £'000
	112,107	44,026	156,132	Communities		112,166	33,876	146,043
	116,098	34,607	•	Children's Services		122,955	29,767	
	184,304	-1,196	•	Adult Services		184,571	702	185,273
	0	81	•	Public Health		0	-515	
σ	28,462	8,196	36,658	Resources		27,403	11,887	39,290
Pag	0	24,061	24,061	Other Corporate Costs		0	471	471
Ð	440,970	109,776	550,746	Service Costs		447,096	76,188	523,284
19				Other Income and Expenditure				
	-442,857	-26,858	-469,715	not charged to services		-443,278	-62,615	-505,893
	-1,887	82,918	81,031	Surplus (-) or Deficit (+) on Provision of Services	4	3,817	13,573	17,390
	25,719			Opening County Fund Balance at 1 April Restatement of Opening		27,971		
	365			Balances				
	26,084			Restated Balance at 1 April				
				Add Surplus (-) or deficit (+) on				
	1,887			the County Fund for the year		-3,817		
	27,971			Closing County Fund Balance at 31 March		24,154		

A description of the purpose of this statement is included in the narrative report.

		2018/19					2019/20	
E	Gross openditure	Income	Net Expenditure		Notes	Gross Expenditure	Income	Net Expenditure
	£'000	£'000	£'000			£'000	£'000	£'000
	200,546	-44,414	156,132	Communities		192,408	-46,366	146,043
	412,648	-261,943	150,705	Children's Services		409,062	-256,341	152,722
	247,003	-63,894	183,109	Adult Services		253,525	-68,252	185,273
	30,654	-30,573	81	Public Health		29,503	-30,019	-515
	39,390	-2,732	36,658	Resources		42,626	-3,336	39,290
	24,620	-559	24,061	Other Corporate Costs		1,608	-1,137	471
	954,861	-404,115	550,746	Cost of Services		928,734	-405,450	523,284
	67,661	-861	66,800	Other Operating Expenditure	14	35,348	-612	34,736
Page	42,841	-8,292	34,549	Financing and Investment Income and Expenditure	15	58,506	-10,804	47,701
Ő	0	-571,064		Taxation and Non-Specific Grant Income	19	0	-588,331	-
	0	511,001	311,001			0	300,331	300,331
20	1,065,364	-984,332	81,031	Surplus (-) or Deficit (+) on Provision of Services	5	1,022,588	-1,005,197	17,390
				Items that will not be reclassified to the Surplus (-) or Deficit (+) on the Provision of Services Surplus or Deficit on revaluation of non-current				
			-17,239	assets	49			-75,558
			651	Impairment losses on non-current assets charges to the revaluation reserve	49			750
			59,858	Remeasurements of the net defined benefit liability (asset)	18			-350,555
			43,269					-425,362
				Items that may be reclassified to the Surplus (-) or Deficit (+) on the Provision of Services				
			-3,132	Other gains or losses				-1,745
			-3,132					-1,745
_			40,137	Other Comprehensive Income and Expenditure				-427,107
			121,169	Total Comprehensive Income and Expenditure				-409,717

Children's Services, Adult Services & Public Health were previously grouped together under the People Directorate in the 2018/19 Accounts.

A description of the purpose of this statement is included in the Narrative Report

	Notes	County Fund Balance	Earmarked Reserves	Capital Receipts Unapplied	Capital Grants and Contbns Unapplied	Total Usable Reserves	Total Unusable Reserves	Total Reserves
		£'000	£'000	£'000	£'000	£'000	£'000	£'000
Balance at 1 April 2018	_ ·	26,084	96,566	22,580	48,070	193,300	-185,448	7,852
Movement in reserves during 2018/19								
Total Comprehensive Income and Expenditure		-81,031	3,132	0	0	-77,899	-43,269	-121,169
Adjustments between accounting basis and funding basis under								
statu <u>to</u> ry provisions	6	75,520	0	881	33,049	109,450	-109,450	0
Transfers to / from earmarked reserves	44	7,398	-7,398	0	0	0	0	0
Incresse (+) or Decrease (-) In Year		1,887	-4,266	881	33,049	31,551	-152,720	-121,169
Balance at 31 March 2019	_ ·	27,971	92,300	23,461	81,120	224,852	-338,168	-113,316
Movement in reserves during 2019/20								
Total Comprehensive Income and Expenditure		-17,390	1,745	0	0	-15,645	425,362	409,717
Adjustments between accounting basis and funding basis under								
statutory provisions	6	22,391	0	683	6,472	29,546	-29,546	0
Transfers to / from earmarked reserves	44	-8,818	8,818	0	0	0	0	0
Increase (+) or Decrease (-) In Year		-3,817	10,563	683	6,472	13,901	395,816	409,717
Balance at 31 March 2020		24,154	102,863	24,145	87,591	238,753	57,648	296,400

School's balances are held within Earmarked Reserves (see Note 44).

A description of the purpose of this statement is included in the Narrative Report

As at 31		Notos	Ac at 21 Ma	rch 2020
March 2019 £'000		Notes	As at 31 Ma £'000	£'000
	Long Term Assets			
1,109,194	Property, Plant and Equipment	22	1,208,640	
19,989	Investment Property	23	23,503	
1,449	Intangible Assets	25	1,226	
40,000	Long Term Investments	34	54,000	
6,741	Long Term Debtors	35	6,986	
1,177,372	Total Long Term Assets			1,294,355
	Current Assets			
0	Assets Held for Sale	24	600	
71,506	Debtors	36	72,544	
360,840	Short Term Investments	34	359,377	
34,307	Cash and Cash Equivalents	37	32,897	
466,652	Total Current Assets			465,419
	Current Liabilities			
-27,059	Short Term Borrowing	34	-29,740	
-120,958	Short Term Creditors and Revenue Receipts in Advance	39	-91,617	
-5,219	Provisions due within one year	40	-6,148	
-507	Short Term Finance Liability	28,34	-524	
-37,704	Short Term Capital Grants Receipts in Advance	42 _	-28,483	
-191,446	Total Current Liabilities			-156,512
	Long Term Liabilities			
-9,769	Long Term Creditors and Revenue Receipts in Advance	39	-13,348	
-3,563	Provisions due over one year	40	-3,023	
-321,383	Long Term Borrowing	34	-315,383	
-1,113,706	Pension Liability	18	-819,766	
-17,506	Long Term Finance Liability	28,34	-16,981	
-7,433	Deferred Income	41	-6,048	
-92,535	Long Term Capital Grants Receipts in Advance	42 _	-132,312	
-1,565,893	Total Long Term Liabilities			-1,306,860
-113,316	Net Assets (+) / Net Liabilities (-)			296,401
	Financed from:			
224,852	Usable Reserves	43-46		238,753
-338,168	Unusable Reserves	47-52		57,648
-113,316	Total Reserves			296,401

A description of the purpose of this statement is included in the Narrative Report

2	018/19 £'000		Notes	2019/20 £'000
	81,031	Net (surplus) or deficit on the provision of services		17,390
	-169,701	Adjust net surplus or deficit on the provision of services for non-cash movements	53	-43,401
Page	141,743	Adjust for items included in the net surplus or deficit on the provision of services that are investing and financing activities	_	65,245
ge 23	53,072	Net cash flows from Operating Activities		39,233
	-87,169	Investing activities	54	-40,330
	24,453	Financing activities	55	2,507
	-9,644	Net increase (-) or decrease (+) in cash and cash equivalents	-	1,410
	24,664	Cash and cash equivalents at the beginning of the reporting period		34,307
	34,308	Cash and cash equivalents at the end of the reporting period		32,897

1. Summary of Significant Accounting Policies General

The Statement of Accounts summarises the County Council's transactions for the 2019/20 financial year and its position at the year-end 31 March 2020. It has been compiled in accordance with *The Code of Practice on Local Authority Accounting in the United Kingdom 2018/19* (the *Code)*, published by the Chartered Institute of Public Finance and Accountancy (CIPFA).

Going Concern

Except where specifically stated otherwise, the Statement of Accounts is prepared on a historic cost basis, modified by the revaluation of certain categories of assets and financial instruments. The accounts have been prepared on a going concern basis, that is, the accounts have been prepared on the assumption that the functions of the County Council will continue in operational existence for the foreseeable future form the date that the accounts are authorised for issue.

ge

Aqcruals of Income and Expenditure

Activity is accounted for in the year that it takes place, not simply when the cash payments are made or received.

Where income and expenditure has been recognised, but the cash has not been received or paid, a debtor or creditor for the relevant amount is recognised in the Balance Sheet. Where it is doubtful that debts will be settled, the balance of debtors is reduced and a charge is made to revenue for the income that might not be recoverable.

Government Grants and Contributions

Government grants and third party contributions are accounted for on an accrual basis and are recognised in the Statement of Accounts when there is reasonable assurance that the County Council will comply with the conditions attached to their payment and that the grants or contributions will be received.

Grants and contributions relating to capital and revenue expenditure are recognised immediately in the Comprehensive Income and Expenditure Statement as income, except to the extent that the grant or contribution has a condition that the County Council has not satisfied. Conditions are stipulations that require the grant or contribution to be returned to the provider if the terms of the grant or contribution are not met.

Monies advanced as grants or contributions for which conditions have not been satisfied are carried in the Balance Sheet as creditors (capital monies within Capital Grants Receipts in Advance). When conditions are satisfied, the grant or contribution is credited to the relevant directorate line (attributable revenue grants and contributions) or Taxation and Non-Specific Grant Income line (un-ringfenced revenue grants and all capital grants and contributions) in the Comprehensive Income and Expenditure Statement.

Capital grants and contributions credited to the Comprehensive Income and Expenditure Statement are reversed out of the County Fund Balance in the Movement in Reserves Statement - where the grant/contribution has yet to be used to finance capital expenditure, it is posted to the Capital Grants Unapplied reserve; where it has been applied, it is posted to the Capital Adjustment Account. Amounts in the Capital Grants Unapplied reserve are transferred to the Capital Adjustment Account once they have been applied to fund capital expenditure.

Government grants and third-party contributions and donations are recognised as due to the Council when there is reasonable assurance that the Council will comply with any conditions that would require repayment of the grant or contribution if not met, and the grants and contributions will be received.

Grants and contributions are credited to the Comprehensive Income and Expenditure Statement when recognised as due to the Council (i.e. specific revenue grants and contributions are credited to the relevant service line in the Cost of Services, and capital grants and contributions and non ringfenced grants are credited to Taxation and Non Specific Grant Income and Expenditure).

Where specific revenue grants and contributions are credited to the Comprehensive Income and Expenditure Statement, but the associated expenditure has not yet been incurred, the grant is set aside in an Earmarked Revenue Reserve so that it can be matched with the expenditure in a subsequent year.

Capital grants and contributions are reversed out of the General Fund Balance in the Movement in Reserves Statement and are transferred to the Capital Adjustment Account (if the grant eligible expenditure has been incurred); or to the Capital Grants Unapplied Account.

Revenue grants and contributions that have been credited to the relevant directorate line in the Comprehensive Income and Expenditure Statement that remain unapplied as at the Balance Sheet Date and are required to meet committed expenditure in future years are transferred to an earmarked referve through the Movement in Reserves Statement.

N Council tax and business rates income

The council tax and business rates income included in the Comprehensive Income and Expenditure Statement (CIES) for the year is the accrued income for the year. The difference between the income included in the CIES and the amount required by regulation to be credited to the County Fund is taken to the Collection Fund Adjustment Account and included as an adjusting item in the Movement in Reserves Statement.

The district councils in Oxfordshire are acting as agents of the County Council in collecting council tax and business rates. The cash collected from council tax payers and business rates payers belongs proportionately to the district councils and the major preceptors. There is therefore a debtor/creditor position between each district council and the County Council to recognise that the net cash paid to the County Council in the year is not the same as its share of cash collected. The County Council recognises its share of council tax and business rates debtor and creditor balances, impairment allowances for doubtful debts and provisions for losses on appeal in its Balance Sheet. The Cash Flow Statement of the County Council includes the net council tax and business rates cash received from the Collection Fund in the year.

Employee Benefits

Benefits Payable during Employment

Short-term employee benefits are recognised as an expense in the year in which employees render service to the Council.

Termination Benefits

Termination benefits are charged, on an accruals basis, to the relevant service line in the Comprehensive Income and Expenditure Statement at the earlier of when the Council can no longer withdraw the offer of those benefits or when the Council recognises costs for a restructuring.

Post-Employment Benefits

The County Council participates in four pension schemes:

- The Local Government Pension Scheme;
- The Fire-fighters' Pension Scheme;
- The Teachers' Pension Scheme; and
- The NHS Pension Scheme.

These schemes provide defined benefits to members. However, the arrangements for the teachers' pension scheme and the NHS pension scheme mean that liabilities for these benefits cannot be identified to the County Council. These schemes are therefore accounted for as if they are defined contributions schemes – no liability for future payment of benefits is recognised in the Balance Sheet and the relevant service lines in the Comprehensive Income and Expenditure Statement are charged with the employer's contributions payable in the year.

The County Council also has restricted powers to make discretionary awards of retirement benefits in the event of early retirements. Any liabilities estimated to arise as a result of an award are accounted for on the same basis as defined benefit schemes.

For the schemes treated as defined benefit schemes the Cost of Services includes:

- Current service cost the increase in the present value of a scheme's liabilities resulting from employee service in the current period. This is included in the relevant directorate line within the Cost of Services.
- Past service cost the increase in the present value of the scheme liabilities for employee service in prior periods, resulting from a scheme amendment or curtailment. This is included in Other
- $oldsymbol{
 u}$ Corporate Costs within the Cost of Services.

Gain/loss on settlement – changes in liabilities relating to actions that relieve the County Council of primary responsibility for a pension

obligation. This is included in Other Corporate Costs within the Cost of Services.

The net interest on the defined benefit liability (asset) – the change during the period in the net defined benefit liability (asset) that arises from the passage of time - is included in the Financing and Investment Income and Expenditure line of the Comprehensive Income and Expenditure Statement. Remeasurements comprising actuarial gains and losses – changes in the net pensions liability that arise because events have not coincided with assumptions made at the last actuarial valuation or because the actuary has updated their assumptions – and the return on scheme assets, excluding amounts included in net interest on the net defined liability (asset), are recognised in Other Comprehensive Income and Expenditure within the Comprehensive Income and Expenditure Statement.

Scheme assets attributable to the County Council are measured at fair value as at the Balance Sheet date. Scheme liabilities attributable to the County

Council are measured on an actuarial basis using the projected unit method. The net pensions liability is recognised in the Balance Sheet.

The amount chargeable to the County Fund for providing pensions for employees is the amount payable for the year in accordance with the statutory requirements governing each particular pension scheme. Where this amount does not match the amount charged to the Surplus or Deficit on the Provision of Services for the year the difference is taken to the Pensions Reserve via the Movement in Reserves Statement.

Fire-fighters injury awards are disability benefits paid by the County Council that do not form part of the fire-fighters pension scheme. However, the measurement of these long-term benefits is subject to the same degree of uncertainty as the measurement of fire-fighters post-employment benefits and therefore they are accounted for in the same way as fire-fighters post-employment benefits.

Property, Plant and Equipment

Assets that have a physical substance and are held for use in the production or supply of goods or services, or for administrative purposes and that are expected to be used during more than one financial year are classified as Property, Plant and Equipment. These include operational land and buildings, vehicles, plant and equipment, surplus assets, assets under construction and infrastructure.

Expenditure on the acquisition, creation or enhancement of Property, Plant and Equipment is capitalised on an accruals basis, provided that it is probable that future economic benefits or service potential associated with the item will flow to the County Council and the cost of the item can be measured reliably. This excludes expenditure on routine repairs and maintenance, which is charged directly to service revenue accounts as an expense when incurred.

Assets are initially measured at cost, comprising:

• The purchase price

- Any costs attributable to bringing the asset to the location and condition necessary for it to be capable of operating in the manner intended by management
- The initial estimate of the costs of dismantling and removing the item and restoring the site on which it is located (this only applies when the County Council has an obligation to carry out such activities when the item is acquired, constructed or installed)

The County Council does not capitalise borrowing costs incurred whilst assets are under construction.

Property, Plant and Equipment is subsequently carried in the Balance Sheet using the following measurement bases:

 Infrastructure, community assets and assets under construction – depreciated historic cost

Other Property, Plant and Equipment assets (excluding surplus assets) – current value, determined as the amount that would be paid for the asset in its existing use
 Surplus assets – fair value (at highest and best use) determined as

 Surplus assets – fair value (at highest and best use), determined as the price that would be received to sell such an asset in an orderly transaction between market participants at the measurement date

Where there is no market-based evidence of current value because of the specialist nature of an asset, depreciated replacement cost is used as an estimate of current value.

Where non-property assets have short useful lives or low values (or both), depreciated historic cost basis is used as a proxy for current value.

A *de minimis* level of £20,000 is applied for land and buildings and £15,000 for vehicles and plant, other than for schools local capital spend where a *de minimis* of £2,000 is applied.

Revaluations of property assets are undertaken on a three-year rolling programme as shown below. Material changes to asset valuations are adjusted in the interim periods.

		Date of Last Revaluation	Date of Next Revaluation
Year 1	Secondary and Special Schools, Other Educational Premises (Children's, Youth and Sports Centres), Surplus Assets and properties not re-valued.	2018/19	2021/22
Year 2	Primary, Nursery, Junior and Infant Schools	2015/16	2019/20
Year 3	Social Care Premises, Libraries, Museums and Adult Learning, Fire & Rescue Service Premises, Community Safety, Staff Housing, Central Offices and Highways Depot	2017/18	2020/21

Investment properties valuations are reviewed annually. Assets held for sale are revalued at the point of reclassification to that category.

Increases in valuations are matched by credits to the Revaluation Reserve to recognise unrealised gains. Exceptionally, gains might be credited to the Surplus or Deficit on the Provision of Services where they arise from the reversal of a loss previously charged to a directorate.

Decreases in valuations are accounted for as follows:

- Where there is a balance of revaluation gains for the asset in the Revaluation Reserve, the carrying amount of the asset is written down against that balance (up to the amount of the accumulated gains)
- Where there is no balance in the Revaluation Reserve or an insufficient balance, the carrying amount of the asset is written down against the relevant directorate in the Comprehensive Income and Expenditure Statement

Assets are assessed each year as to whether there is an indication of impairment. Where indications exist and the recoverable amount of the asset is materially lower than the carrying amount, an impairment loss is recognised for the shortfall. Where impairment losses are identified they are accounted for in the same way as decreases in valuations.

Where an impairment loss is reversed subsequently, the reversal is credited to the relevant directorate, up to the amount of the original loss, adjusted for the relevant that would have been charged if the loss had not been recognised.

Depreciation of Property, Plant and Equipment

Depreciation is provided for on all Property, Plant and Equipment with a finite life, which is determined at acquisition or revaluation. Assets in the course of construction are not depreciated until they are brought into use. Depreciation is an estimation technique that is calculated using the straight-line method with the following asset lives:

٠	Buildings:	60 years (or less if
		specified by the valuer)
•	Vehicles, plant and equipment:	between 5 and 30 years

- IT equipment and infrastructure:
- Infrastructure (roads and bridges): 35 years

Land is determined to have an infinite life and is not depreciated.

Where an item of Property, Plant and Equipment asset has major components whose cost is significant in relation to the total cost of the item, the components are depreciated separately.

Revaluation gains are also depreciated, with an amount equal to the difference between current value depreciation charged on assets and the depreciation that would have been chargeable based on their historic cost being transferred each year from the Revaluation Reserve to the Capital Adjustment Account.

Charges to Revenue for Property, Plant and Equipment

Services, support services and trading accounts are charged with a capital charge for all Property, Plant and Equipment used in the provision of services. The charge covers the annual provision for depreciation and revaluation and impairment losses where there are no accumulated gains in the Revaluation Reserve against which the losses can be written off.

The County Council is not required to raise council tax to fund depreciation or revaluation/impairment losses. However, it is required to make an annual contribution from revenue towards the reduction in its overall borrowing requirement (referred to as Minimum Revenue Provision (MRP)). Depreciation and revaluation/impairment losses are therefore replaced by the MRP contribution in the County Fund Balance by way of an adjusting transaction with the Capital Adjustment Account in the Movement in Reserves Statement.

Disposals and Non-current Assets Held for Sale

When it becomes probable that the carrying amount of an asset will be recovered principally through a sale transaction rather than through its continuing use, it is reclassified as an Asset Held for Sale. To be classified as an Asset Held for Sale the asset must meet the following criteria:

- Available for immediate sale in its present condition
- The sale must be highly probable
- Actively marketed at a reasonable sale price

between 3 and 5 years

• The sale should be expected to be completed within 1 year

Assets Held for Sale are measured at the lower of their carrying value and fair value less costs to sell at initial reclassification. Gains in fair value are recognised only up to the amount of any previously recognised losses in the Surplus or Deficit on the Provision of Services. Decreases in fair value less costs to sell are recognised in Other Operating Expenditure in the Comprehensive Income and Expenditure Statement. Depreciation is not charged on Assets Held for Sale.

If assets no longer meet the criteria to be classified as Assets Held for Sale, they are reclassified back to Property, Plant and Equipment and valued at the lower of their carrying amount before they were classified as held for sale (adjusted for depreciation or revaluations that would have been recognised had they not been classified as Held for Sale) and their recoverable amount at the date of the decision not to sell.

Agets that are to be abandoned or scrapped are not reclassified as Assets Held for Sale.

WKen an asset is disposed of, the carrying amount of the asset in the Balance Sheet is written off to Other Operating Expenditure in the Comprehensive Income and Expenditure Statement as part of the gain or loss on disposal. Receipts from disposals are credited to the same line in the Comprehensive Income and Expenditure Statement as part of the gain or loss on disposal. Any revaluation gains in the Revaluation Reserve are transferred to the Capital Adjustment Account.

Receipts from the disposal of assets in excess of £10,000 are categorised as capital receipts. Capital receipts are appropriated to the Capital Receipts Unapplied reserve from the County Fund Balance in the Movement in Reserves Statement.

The written off value of assets disposed of is appropriated to the Capital Adjustment Account from the County Fund Balance in the Movement in Reserves Statement so that there is no charge against the Council Tax.

Investment Property

Investment properties are those that are used solely to earn rentals and/or for capital appreciation.

Investment properties are measured initially at cost and subsequently at fair value (at highest and best use), being the price that would be received to sell such an asset in an orderly transaction between market participants at the measurement date. Investment properties are not depreciated and are revalued annually according to market conditions. Gains and losses on revaluation are posted to the Financing and Investment Income and Expenditure line in the Comprehensive Income and Expenditure Statement. Gains and losses on disposal are posted to Other Operating Expenditure. The gains and losses are reversed out of the County Fund Balance to the Capital Adjustment Account (or Capital Receipts Unapplied for disposal receipts over £10,000) in the Movement in Reserves Statement so that they do not impact on Council Tax.

Revenue Expenditure Funded from Capital Under Statute

Capital expenditure on non-current assets not owned by the County Council and grants given by the County Council for capital purposes are charged to the relevant directorate in the Comprehensive Income and Expenditure Statement. In accordance with statutory provisions this expenditure is transferred from the County Fund Balance to the Capital Adjustment Account in the Movement in Reserves Statement, such that there is no impact on council tax.

Private Finance Initiative (PFI) and similar contracts (service concession arrangements)

PFI type contracts involve a private sector entity (the operator) constructing or enhancing property used in the provision of a public service, and operating and maintaining that property for a specified period of time. The operator is paid for its services over the period of the arrangement. Where the County Council controls or regulates the services provided by the operator and controls the residual interest in the property at the end of the term of the arrangement the contract meets the tests for accounting as a service concession arrangement.

Properties used in service concession arrangements are recognised as Property, Plant and Equipment of the County Council. The original recognition of the assets at fair value (based on the cost to purchase the assets) is matched by the recognition of liabilities for amounts due to the operators to pay for the assets and deferred income where the operator part funds the assets from income from third parties. Once recognised on the Balance Sheet these assets are revalued and depreciated in the same way as other Property, Plant and Equipment owned by the County Council.

The amounts payable to the service concession arrangement operators each year are analysed into five elements:

Page 30

The value of services received during the year – charged to the relevant directorate in the Comprehensive Income and Expenditure Statement

- Finance costs an interest charge on the outstanding finance liability
 charged to the Financing and Investment Income and Expenditure
 line in the Comprehensive Income and Expenditure Statement
- Payments towards the finance liability applied to write down the Balance Sheet liability towards the operator
- Contingent rents inflationary increases in the amounts to be paid for the property arising during the contract – charged to the Financing and Investment Income and Expenditure line in the Comprehensive Income and Expenditure Statement. Note for the County Council's current service concession arrangement there is no inflation applied to the elements of the contract payments relating to the property build costs and therefore no contingent rents.
- Lifecycle replacement costs recognised as a capital prepayment in the Balance Sheet and transferred to Property, Plant and Equipment when capital works are undertaken.

Deferred income is released to the relevant directorate in the Comprehensive Income and Expenditure Statement on a straight line basis over the service concession period.

Leases

Leases are classified as finance leases where the terms of the lease transfer substantially all the risks and rewards incidental to ownership of the property, plant or equipment from the lessor to the lessee. All other leases are classified as operating leases.

Where a property lease covers both land and buildings, the land and buildings elements are considered separately for lease classification.

Arrangements that do not have the legal status of a lease but convey a right to use an asset in return for payment are accounted for under this policy where fulfilment of the arrangement is dependent on the use of specific assets.

Where the County Council is the lessee, property, plant and equipment held under a finance lease is recognised on the Balance Sheet at the commencement of the lease at its fair value at the lease's inception (or the present value of the minimum lease payments, if lower). The asset recognised is matched by a liability for the obligation to pay the lessor. Premiums paid on entry into a lease are applied to writing down the lease liability. Contingent rents are charged as expenses in the periods in which they are incurred. The lease payments are apportioned between a charge for the acquisition of the interest in the asset – applied to writing down the liability, and a finance charge – charged to the Financing and Investment Income and Expenditure line in the Comprehensive Income and Expenditure Statement. Once recognised on the Balance Sheet, assets recognised under finance leases are accounted for in the same way as other Property, Plant and Equipment, subject to depreciation being charged over the lease term if this is shorter than the asset's estimated useful life. Rentals paid by the Council under operating leases are charged to the relevant directorate in the Comprehensive Income and Expenditure Statement on a straight-line basis over the lease period except where the contractual payment terms are considered to be a more systematic and appropriate basis.

Where the County Council leases an asset to others under a finance lease, the asset is written out of the Balance Sheet as a disposal. At the commencement of the lease, the carrying amount of the asset is written off to the Other Operating Expenditure line in the Comprehensive Income and Expenditure Statement as part of the gain or loss on disposal. A gain, representing the County Council's net investment in the lease, is credited to the same line in the Comprehensive Income and Expenditure Statement as part of the gain or loss on disposal, matched by a long-term debtor in the Balance Sheet. Finance lease rentals receivable are apportioned between a charge for the acquisition of the interest in the property – applied to write down the long-term debtor (together with any premiums received), and finance income credited to the Financing and Investment Income and Expenditure line in the Comprehensive Income and Expenditure Statement.

The gain credited to the Comprehensive Income and Expenditure Statement on disposal is required under statute to be treated as a capital receipt. Where a premium has been received, this is posted out of the County Fund Balance to the Capital Receipts Unapplied reserve in the Movement in Reserves Statement. Where the amount due in relation to the lease asset is to be settled by the payment of rentals in future years, this is posted out of the County Fund Balance to the Deferred Capital Receipts Reserve in the Movement in Reserves Statement. When the future rentals are received, the element for the capital receipt for the disposal of the asset is used to write down the long-term debtor and the deferred capital receipts are transferred to the Capital Receipts Unapplied reserve. The written-off carrying amount of the asset on disposal is appropriated to the Capital Adjustment Account from the County Fund Balance in the Movement in Reserves Statement so that there is no impact on Council Tax. Where the County Council leases an asset to others under an operating lease, the asset is retained on the Balance Sheet. Rental income is credited to the relevant directorate in the Comprehensive Income and Expenditure Statement on a straight-line basis over the lease period (including any premiums received at the commencement of the lease).

Cash and Cash Equivalents

Cash is represented by cash in hand and bank deposits repayable without penalty on notice of not more than 24 hours. Cash equivalents are shortterm, highly liquid investments that are readily convertible to known amounts of cash and which are subject to an insignificant risk of changes in value. The County Council treats the following as cash equivalents:

- Instant Access Call Accounts
- Instant Access Short Term Funds
- Deposits with one working day to maturity from date of deposit

Financial Assets

The Council's business model is to hold investments to collect contractual cash flows. Financial assets are therefore classified as amortised cost, except for those whose contractual payments are not solely payment of principal and interest (ie where the cash flows do not take the form of a basic debt instrument).

Financial assets are classified into three types:

- Amortised cost
- Financial assets at fair value through Other Comprehensive Income
- Financial assets at fair value through profit or loss

<u>Amortised cost</u> are initially measured at fair value and carried in the Balance Sheet at their amortised cost. Credits to the Financing and Investment Income and Expenditure line of the Comprehensive Income and Expenditure Statement for external interest receivable are based on the carrying amount of the asset, multiplied by the effective interest rate for the instrument. For the majority of the County Council's investments, the effective interest rate is the same as the actual interest receivable in accordance with the loan agreement. Short duration receivables with no stated interest rates (e.g. debtors) are measured at original invoice amount.

The Council recognises expected credit losses on all of its financial assets held at amortised cost.

Impairment losses are calculated to reflect the expectation that the future cash flows might not take place because the borrower could default on their obligations. Credit risk plays a crucial part in assessing losses. Where risk has increased significantly since an instrument was initially recognised, losses are assessed on a lifetime basis.

Where risk has not increased significantly or remains low, losses are assessed on the basis of 12-month expected losses.

The expected credit loss model also applies to lease receivables. Lifetime losses are recognised for trade receivables (debtors) held by the Council.

The County Council has made a number of loans to clients and other organisations at less than market interest rates or zero rate (referred to in the Code as soft loans). For the County Council there are no material differences between the fair value and the nominal value of such loans and no adjustments are made on initial recognition of these loans.

Where assets are identified as impaired because of a likelihood arising from a past event that payments due under the contract will not be made, the carrying value of the asset is reduced through the use of an allowance account and a charge made to the Financing and Investment Income and Expenditure line in the Comprehensive Income and Expenditure Statement.

Any gains and losses arising on the derecognition of assets are credited/debited to the Financing and Investment Income and Expenditure line in the Comprehensive Income and Expenditure Statement.

<u>Financial assets at fair value through Other Comprehensive Income</u> are initially measured and carried in the Balance Sheet at fair value. Where the asset has fixed or determinable payments, credits to the Financing and Investment Income and Expenditure line in the Comprehensive Income and Expenditure Statement for interest receivable are based on the amortised cost of the asset multiplied by the effective interest rate for the instrument. Where there are no fixed or determinable payments, income is credited to the Comprehensive Income and Expenditure Statement when it becomes receivable.

Assets are maintained in the Balance Sheet at fair value. Values are based on:

- Instruments with quoted market prices the market price
- Other instruments with fixed and determinable payments discounted cash flow analysis

The inputs to the measurement techniques are categorised in accordance with the following three levels:

- Level 1 inputs quoted prices (unadjusted) in active markets for identical assets that the County Council can access at the measurement date
- Level 2 inputs inputs other than quoted prices included within Level 1 that are observable for the asset, either directly or indirectly
- Level 3 inputs unobservable inputs for the asset

Changes in fair value are balanced by an entry in the Financial Instruments Revaluation Reserve and the gain/loss recognised in Other Comprehensive Income and Expenditure (except for impairment losses).

Where assets are identified as impaired because of a likelihood arising from a past event that payments due under the contract will not be made, the asset is written down through the use of an allowance account and a charge made to the Financing and Investment Income and Expenditure line in the Comprehensive Income and Expenditure Statement.

Any gains and losses arising on the derecognition of assets are credited/debited to the Financing and Investment Income and Expenditure line in the Comprehensive Income and Expenditure Statement, along with any accumulated gains/losses recognised in the Financial Instruments Revaluation Reserve.

<u>Financial assets at fair value through profit or loss</u> are initially measured and carried in the Balance Sheet at fair value. Movements in fair value are balanced by posting gains and losses to the Financing and Investment Income and Expenditure line in the Comprehensive Income and Expenditure Statement as they arise. Any residual gains and losses arising on derecognition are also credited/debited to the Comprehensive Income and Expenditure Statement. The basis of fair value and the inputs to the measurement techniques is the same as for Financial assets at fair value through Other Comprehensive Income.

The carrying amounts of individual financial assets are separated into their current (short-term) and non-current (long-term) elements for presentation within the Balance Sheet.

Financial Liabilities

Financial liabilities are recognised on the Balance Sheet when the Council becomes a party to the contractual provisions of the financial instrument. Financial liabilities are initially measured at fair value and are carried at their amortised cost.

Interest is charged to the Financing and Investment Income and Expenditure line in the Comprehensive Income and Expenditure Statement, based on the carrying amount of the liabilities, multiplied by the effective rate of interest for the instruments. This means that:

• The amount included in the Balance Sheet is the outstanding principal repayable, plus accrued interest; and

• Interest charged to the Comprehensive Income and Expenditure Statement is the amount payable for the year according to the loan agreement.

Financial liabilities are de-recognised when the obligation is discharged, cancelled or expires.

Debt Redemption

The County Council complies with legislation to charge a Minimum Revenue Provision (MRP) to the County Fund revenue account for the repayment of debt by making a straight-line charge of the outstanding pre-2008 capital expenditure as at 1 April 2017 calculated over a 50-year period and making provision for repayment of prudential borrowing in equal instalments over the estimated life of the asset for which the borrowing is undertaken. In addition, the provision for repayment of debt includes an amount equal to the amount that is taken to the Balance Sheet to reduce the liabilities in respect of PFI and similar contracts and for the prepayment of lifecycle costs relating to these contracts, and an amount equal to the amount that is taken to the Balance Sheet to reduce liabilities in respect of finance leases.

Provisions

Provisions are made where the County Council has a present obligation (legal or constructive) as a result of a past event that probably requires settlement by a transfer of economic benefits or service potential, and a reliable estimate can be made of the amount of the obligation. Provisions are reviewed annually and are adjusted to reflect the current best estimate against the appropriate directorate in the Comprehensive Income and Expenditure Statement. When payments are eventually made they are charged directly to the provision.

Insurance

The County Council has a policy of self-insurance of claims across its main insurance categories. In accordance with the Code the insurance provision is set aside to cover insurance claims actually received and awaiting resolution that have been advised to the County Council and which it has been decided to be insured internally rather than externally. Subject to identified contingent liabilities there are no significant unfunded risks.

Contingent liabilities and contingent assets

The County Council discloses contingent liabilities in the notes to the accounts. Contingent liabilities are possible obligations arising from past events and whose existence will be confirmed by one or more uncertain events occurring in the future and are not wholly under the County Council's control. Contingent liabilities also arise in circumstances where a provision would otherwise be made but either it is not probable that there will be a transfer of economic benefits or where the obligation cannot be measured with sufficient reliability.

Financial guarantee contracts come under the definition of financial instruments and are initially recognised in the accounts at fair value. This only applies to guarantees entered into after 1 April 2006. Any entered into be recognised as contingent liabilities. If payment under the guarantee becomes probable the liability would be determined in accordance with the requirement for provisions.

The County Council discloses contingent assets in the notes to the accounts. Contingent assets are possible assets that arise from past events and whose existence will be confirmed only by the occurrence or non-occurrence of one or more uncertain future events not wholly within the control of the County Council.

Reserves

A reserve, whether capital or revenue, results from events that have allowed monies to be set aside, surpluses, or decisions causing anticipated expenditure to have been postponed or cancelled. These can be spent or earmarked at the discretion of the County Council. Earmarked revenue reserves can be used to set aside available monies for major anticipated capital schemes, for projects or service arrangements that the County Council may wish to carry out, business unit surpluses, service efficiency savings and contingent liabilities where a provision is not required. Reserves are established and used for different reasons. These include:

- Usable reserves reserves that can be used at the County Council's discretion to fund either revenue or capital spend
- Unusable reserves reserves relating to unrealised gains, such as the Revaluation Reserve, that are not "cash backed" and cannot be used to fund future capital or revenue spending and reserves relating to differences between accounting policy and statutory requirements, such as the Capital Adjustment Account.

Earmarked reserves are created by appropriating amounts from the County Fund Balance in the Movement in Reserves Statement. When expenditure to be financed from a reserve is incurred it is charged to the appropriate directorate. The reserve is then appropriated back into the County Fund Balance in the Movement in Reserves Statement so that there is no net charge against Council Tax for the expenditure.

Group Accounts

The County Council is required to prepare group accounts where it has interests in subsidiaries, associates and/or joint ventures, subject to consideration of materiality. For 2019/20 the County Council did not have any such interests that are considered material and therefore prepared these accounts only as a single entity rather than as group accounts.

The County Council participates in a number of joint operations (e.g. pooled budget arrangements with the health sector and the Oxfordshire Local Enterprise Partnership, OxLEP). The County Council accounts directly (in its single entity accounts) for its part of the assets, liabilities, income, expenditure and cash flows held within or arising from such an arrangement.

There are a number of circumstances where the County Council exercises limited influence and these are disclosed as related parties. Under these circumstances, transactions with these bodies are charged against the appropriate service in the Comprehensive Income and Expenditure Statement, and balances owed by them or to them are included in debtors and creditors.

Schools

Under the Code, local authority maintained schools are considered to be separate entities with the balance of control lying with the Council. The Code requires that the income, expenditure, assets and liabilities of maintained schools be accounted for in the single entity accounts of the Council rather than requiring consolidation in the Group Accounts.

In accordance with the Education Reform Act 1988, the scheme of Local Management of Schools provides for the carry forward of individual school surpluses and deficits. These are held as usable earmarked reserves and are committed to be spent on schools.

Taxation

The County Council is exempt from income tax, corporation tax and from can tak and from can tak and from can tak and from can tak and tak and

Value Added Tax is excluded from both revenue and capital in terms of both in **60** me and expenditure except where the County Council is not able to recover VAT on expenditure.

The County Council incurs landfill tax, which is charged on a tonnage basis to the County Council by its waste disposal contractors.

In addition, the County Council incurs stamp duty land tax on the acquisition of property freeholds and leaseholds, climate change levy on its energy bills and insurance premium tax on its insurance costs. Also, the County Council incurs employer's national insurance contributions based on a percentage of staff salaries.

Where the County Council incurs tax, this cost is charged to directorates in the Comprehensive Income and Expenditure Statement.

Rounding

In preparing the Statement of Accounts all numbers, including totals, have been rounded independently to avoid unacceptable rounding errors. This may mean that some tables do not cross cast.

2. Critical judgements in applying accounting policies

In applying the accounting policies set out in Note 1, the County Council has had to make certain judgements about complex transactions or those involving uncertainty about future events. The critical judgements made in the Statement of Accounts are:

The County Council has made an assessment of the balance sheet • treatment of schools' non-current assets in accordance with IAS 16 Property, Plant and Equipment and IAS17 Leases. Where assets are owned by the Council and used by maintained schools, the economic benefits and service potential of the asset is considered to be within the control of the Council and therefore the assets are recognised on the Council's balance sheet. Where they are owned by trustees and used by maintained schools (in most cases Voluntary Aided and Voluntary Controlled schools) the Council has assessed that the trustees permit the assets to be used for voluntary education and have not reassigned rights to the assets to the school or governing body. Therefore the assets are not recognised on the Council's balance sheet. In some cases school sites are part owned by the Council and part by trustees. These assets are treated in line with the above. In accordance with the Schools Standards and Framework Act 1998, ownership of playing fields rests with the Council and these are therefore recognised on the Council's balance sheet (subject to de-minimis valuations). The property valuers (an MRICS qualified County Council employee and Carter Jonas) are informed of changes to the ownership of Council assets by the Council's Legal Services department, and any adjustments to the value of assets as a consequence are reflected in the Council's balance sheet.

- School land and buildings that have transferred to academy trusts under 125 year leases (or where the freehold has transferred) have been written out of the County Council's Balance Sheet based on an assessment in accordance with IAS17 Leases and IAS16 Property, Plant and Equipment. Newly constructed School land and buildings that are the subject of short-term lease/license agreements with academy trusts but are expected to transfer under 125 year leases have also been written out of the County Council's Balance Sheet based on this assessment.
- An assessment under IFRIC 12 Service Concession Arrangements concluded that the County Council controls the residential care services provided under the agreement with Oxfordshire Care Partnership (OCP) and the residual value of all but one of the homes at the end of the agreement. This includes Chilterns Court Care Centre which came into peration during 2016/17. Except for the home where the residual value at the end of the contract rests with OCP, the accounting policies for PFI and similar contracts have been applied to the arrangement and the momes (valued at £43.010m as at 31 March 2020) are recognised as Property, Plant and Equipment on the Balance Sheet. A finance liability has been recognised on the Balance Sheet for the amounts due to be paid under the contract for the new homes built by OCP.
- The County Council is acting as the Accountable Body for the Oxfordshire Local Enterprise Partnership (OxLEP). OxLEP became a company Limited by Guarantee (Not for Profit) in April 2015 (Company Registration Number 09519056). It is a business led organisation that works for all of its stakeholders in business, academia and local authorities. The Board of 18 members is led by a private sector Chairman and Deputy Chairman, supported by the Oxfordshire Growth Board Chairman; a Joint Committee which brings together Local Authority partners in a collective decision-making structure. The Leader of the County Council is a member of the OxLEP Board. The Business representation comes from across all sectors and all sizes of business. It exists to drive the economic growth of Oxfordshire and the creation of Jobs for our communities.
- In accounting for OxLEP it has been assessed that the County Council is acting as the principal in accordance with IAS 18 Revenue and therefore transactions have been included in the County Council's accounts. OxLEP's expenditure is largely funded by government grants for which the County Council is the accountable body and the Council remains exposed to risks such as the repayment of grants in the event of non-compliance. In addition, the council plans to undertake borrowing in the future on behalf of OxLEP in advance of receipt of Business Rates in the Enterprise Zone, to deliver planned infrastructure improvements. This generates a requirement to increase the Council's Capital Financing Requirement. This means that the Council is not simply acting as an intermediary by passporting funds to OxLEP and is acting beyond the remit of an agent. The Council received £24.305m Local Growth Fund in 2019/20 on behalf of OxLEP, which was applied to capital expenditure during the year. In respect of revenue, the Council received £ 0.905m core funding from MHCLG, £0.126m relating to European Regional Development Fund grants from MHCLG, £0.744m from the Department for Business, Energy and Industrial Strategy and other grant totalling £0.071m. OxLEP is preparing financial accounts for 2019/20, along with the Letter of Representation, which are expected to be considered by the OxLEP Board on 23 June 2020. The Board expects to formally adopt these financial accounts at the company's Annual General Meeting in September 2020.
- Based on an assessment in accordance with IFRS 10 Consolidated Financial Statements and IFRS 11 Joint Arrangements, and taking into account materiality, the County Council has concluded that it does not have control, joint control or significant influence of any other entities. Therefore, the County Council has no subsidiaries, joint ventures or associates and there is no requirement to prepare group accounts for 2019/20.
- The County Council has two pooled budgets with the Oxfordshire Clinical Commissioning Group (OCCG) and one with Oxford Health NHS

Foundation Trust. These pooled budgets operate to deliver better outcomes for people supported by Adult Social Care within the People Directorate. Based on an assessment in accordance with IFRS 11 Joint Arrangements and IAS 15 Revenue (in relation to principal and agent transactions), the Pooled Budgets are considered to be joint operations. This means that only expenditure and income attributable to the County Council (and equal to the authority's contribution as set out in Note 8) is included in the Council's accounts.

- The OCCG is the Accountable Body for Oxfordshire's allocation of the Better Care Fund and will be held to account by NHS England for the appropriate use of the resources locally. The Better Care Fund allocation received by OCCG forms part of its contribution to the Better Care Fund Pooled Budget and as such is reported within the OCCG's accounts.
- In accordance with IAS 32 Financial Instruments: Presentation, the County Council determines the short term/long term categorisation of borrowing by reference to the earliest date on which the lender can coequire payment. The right to increase the interest rate payable without limit, as in a 'Lender Option, Borrower Option' (LOBO) loan, is treated as a right to require repayment. Consequently, LOBOs are classified as short-term where option dates are due within 12 months of the balance sheet date.

3. Assumptions made about the future and other major sources of estimation uncertainty

The Statement of Accounts contains estimated figures that are based on assumptions made by the County Council about the future or that are otherwise uncertain. Estimates are made taking into account historical experience, current trends and other relevant factors. However, because balances cannot be determined with certainty, actual results could be materially different from the assumptions and estimates made. The items in the County Council's Balance Sheet as at 31 March 2020 for which there is significant risk of material adjustment in the forthcoming year are as follows:

Property, Plant and Equipment

The financial year 2019/20 was year two of a three-year cycle, a total of £324.855m Property, Plant & Equipment assets were re-valued by an MRICS qualified County Council employee and Carter Jonas. As at 31 March 2020 the County Council had £670.365m of operational land and buildings on its Balance Sheet. The Council's Property, Plant and Equipment have been valued on one of the following three bases under IFRS: Fair Value (Existing Use Value (EUV)) - method used to value operational property assets other than specialised property assets. Depreciated Replacement Cost (DRC) method used to value operational property assets of a specialised nature. Fair Value (Market Value) – method used to value property assets held as investments, surplus or for sale. Due to valuation techniques used a 1% Movement in values since the last valuation date would change the reported value of other land and buildings and surplus assets by £6.704m (£6.033m in 2018/19). Buildings are depreciated over useful lives that are dependent on assumptions about the level of repairs and maintenance of those buildings. Reductions in the budget for repairs and maintenance spending brings into doubt the useful lives assigned to buildings. If the useful life of buildings is reduced, depreciation increases and the carrying amount of the building falls. It is estimated that the annual depreciation charge for buildings would increase by £44.242m for every year that useful lives had to be reduced.

As at the valuation date of 31 March 2020, less weight can be attached to previous market evidence for comparison purposes in order to inform opinions of value. The current response to COVID-19 means that there is an unprecedented set of circumstances on which to base a judgement. The valuations are therefore reported on the basis of 'material valuation uncertainty', less certainty – and a higher degree of caution – should be attached to the valuation than would normally be the case.

Pensions Liability

Estimation of the net liability to pay pensions (£819.766m) as at 31 March 2020) depends on a number of complex judgements relating to the discount rate used, the rate at which salaries and pensions are projected to increase and mortality rates. The assumptions used are set out in the Retirement Benefits Note 18. The County Council uses a firm of actuaries, Hymans Robertson LLP, to provide expert advice about the assumptions to be applied. The discount rate used is based on corporate bond yields that reflect the duration of the employer's liabilities.

The effects on the net pension liability of changes in the discount rate or mortality rates are provided in the sensitivity analysis table in the Retirement Benefits note. However, the assumptions interact in complex ways. During 2019/20 the County Council's actuaries advised that the net pendion liability had increased by £98.855m as a result of the return on plan as and decreased by £449.410m attributable to updating of the assumptions relating to pensions liabilities.

Fu^{Pe}her uncertainty has been created by the Court of Appeal Judgements in the cases of McCloud and Sergeant regarding age discrimination arising from pension scheme transition arrangements. This has an impact on the net pension liability for the LGPS and Fire Fighter Pension Scheme. The actuary has made assumptions regarding the impact and this has been included in the valuation of the County Council's net liability.

When the LGPS benefit structure was reformed in 2014, transitional protections were applied to certain older members close to normal retirement age. The benefits accrued from 1 April 2014 by these members are subject to an 'underpin' which means that they cannot be lower than what they would have received under the previous benefit structure. The underpin ensures that these members do not lose out from the introduction of the new scheme, by effectively giving them the better of the benefits from the old and new schemes.

In December 2018 the Court of Appeal upheld a ruling ("McCloud/Sargeant") that similar transitional protections in the Judges' and Firefighters' Pension Schemes were unlawful on the grounds of age discrimination. The implications of the ruling are expected to apply to the LGPS (and other public service schemes) as well. The UK Government requested leave to appeal to the Supreme Court but this was denied at the end of June 2019. The outcome of the two tribunals have been deemed to provide evidence that a legal obligation has been created under age-discrimination legislation, resulting in a liability. Furthermore the 15 July 2019 written statement by the chief secretary to the treasury that the McCloud and Sargeant judgements would apply to all public service pension schemes has also been deemed to provide evidence that there is a legal obligation. LGPS benefits accrued from 2014 may therefore need to be enhanced so that all members, regardless of age, will benefit from the underpin. Alternatively, restitution may be achieved in a different way, for example by paying compensation. In either case, the clear expectation is that many more members would see an enhanced benefit rather than just those currently subject to these protections.

As details of the remedy for the schemes has not been drafted this creates a lot of uncertainty about the basis for valuing the impact of the Judgements on the pension schemes.

At present, it is clear that all members of the schemes who fell outside the transitional arrangements for both the LGPS and Fire Fighters Pension Scheme at the relevant transition date will need to have their benefits brought up to the level of members in their scheme who were protected under those arrangements. However, it is unclear about what else will be in scope of the revised schemes. Areas of uncertainty include:

- Transfers within and between schemes and funds;
- Impact on survivor benefits which may have started since the transition date;

• Impact on pension sharing on divorce liabilities since the transition date.

In 2018/19 the actuary made an estimate of the increase in liability through the retrospective increase to members' benefits and this was recognised as in increase in the past service cost for the Fund employers. Changes in the liability arising from changes in assumptions in the 2019/20 accounts have been treated as an actuarial gain/loss within remeasurement of the defined benefit liability (asset) line reported in Other Comprehensive Income and Expenditure within the Comprehensive Income and Expenditure Statement (CIES).

The actuary has rolled forward the assumptions applied for 2018/19 as they do not believe there is any significant new information for 2019/20 to justify further changes and costs to employers.

There is also uncertainty regarding the impact of Guaranteed Minimum Persion (GMP) requirements. This arises where a pension scheme was 'contracted out' of additional state pension arrangements. If the contracted our pensions benefits are less than the pensioner would have received if the contracting out had not applied the pension scheme would be required to increase the pension paid to reach the GMP.

The UK government website states that:

"Defined benefit pensions schemes that were Contracted-out Salary Related (COSR) schemes before contracting-out ended on 6 April 2016 need to provide a Guaranteed Minimum Pension (GMP) to members for contracted-out service between 6 April 1978 and 5 April 1997. The GMP is payable at age 60 for a woman and at age 65 for a man."

The GMP will be recognised at a 'past service cost'. The actuary has made an assessment for this, and as at 31 March 2020 and has concluded that all GMP increases have already been valued within the liabilities and do not require any further adjustments.

4. Adjustments in the Expenditure and Funding Analysis

This note provides a reconciliation of the main adjustments to the net expenditure chargeable to the County Fund to arrive at the amounts reported in the Comprehensive Income and Expenditure Statement.

	ustments for ital Purposes (Note A)	2018/19 Net Charge for the Pensions Adjustments (Note B)	Other Differences (Note C)	Total Adjustments		Adjustments for Capital Purposes (Note A)	2019/2 Net Charge for the Pensions Adjustments (Note B)	20 Other Differences (Note C)	Total Adjustments
	£'000	£'000	£'000	£'000		£'000	£'000	£'000	£'000
Page 40	37,164 24,370 96 0 819 52	8,505 11,484 4,452 140 5,134 21,667	-1,643 -1,247 -5,743 -59 2,243 2,341	34,607 -1,195 81	Communities Children's Services Adult Services Public Health Resources Other Corporate Costs	23,227 2,731 -3,186 0 1,230 1,708	188	101 12,258 -1,807 -703 6,191 1,972	702 -515 11,887
	62,501	51,383	-4,108	109,776	Service Costs	25,711	32,464	18,013	76,188
	-60,416	22,207	11,351	-26,858	Other Income and expenditure not charged to services	-71,011	24,150	-15,755	-62,615
	2,085	73,590	7,243	82,918	Surplus (-) or Deficit (+)	-45,300	56,614	2,259	13,573

Children's Services, Adult Services & Public Health were previously grouped together under the People Directorate in the 2018/19 Accounts.

Note A - Adjustments for Capital Funding and Expenditure Purposes Service lines have been adjusted to:

- add in depreciation, amortisation, impairment and revaluation gains/losses and capital expenditure on third party assets which is not recognised on the County Council's balance sheet.
- remove capital expenditure funded from revenue and finance lease/service concession principal repayments which are not chargeable to service expenditure under generally accepted accounting practice.
- transfer expenditure and income for the disposal of assets to 'Other income and expenditure not charged to services'.

Other income and expenditure not charged to services has been adjusted to:

- Temove the statutory charge for capital financing i.e. Minimum Revenue
 Provision which is not chargeable under generally accepted accounting practices

Note B - Net change for the removal of pension contributions and the addition of pension (IAS19) related expenditure and income

Service lines have been adjusted to remove employer pension contributions made by the County Council in accordance with statute and replace with current service costs, past service costs/curtailments and settlements.

Other income and expenditure not charged to services has been adjusted to add in the net interest on the defined benefit liability and adjust for the firefighters pension fund top-up grant.

Note C - Other Differences

Service lines have been adjusted to:

- add in expenditure for staff holiday entitlement.
- remove transfers to/from earmarked reserves which did not form part of service expenditure under generally accepted accounting practice.
- transfer expenditure and income for trading operations and financing costs to, and other corporate service costs/income from, the 'Other income and expenditure not charged to services' line.
- remove expenditure recharged from one service to another within the County Council

Other income and expenditure not charged to services has been adjusted to:

- add in the difference between the amount received under statutory regulations for Council Tax and Business Rates notified when the budget was set and the income recognised under generally accepted accounting practices. This is a timing difference as any difference will be brought forward in future Surpluses or Deficits on the Collection Fund.
- remove corporate transfers to/from earmarked reserves which are not recognised as expenditure under generally accepted accounting practice.

5. Analysis of income and expenditure by nature

This note provides an analysis of the income and expenditure that comprises the Surplus or Deficit on the Provision of Services within the Comprehensive Income and Expenditure Statement.

2018/19 £'000	Income and Expenditure	2019/20 £'000
	Fees, charges and other service	
-67,028	income	-73,152
-519,056	Government grants and contributions	-513,412
-4,262	Interest and investment income	-7,272
	Income from council tax and non-	
م 393,134	domestic rates	-410,772
ge	Proceeds from the disposal of non-	
1ge -854	current assets	-589
-984,332	Total Income	-1,005,197
376,978	Employee benefits expenses	366,873
545,748	Other service expenses	545,381
	Depreciation, amortisation,	
30,221	impairments and revaluations	18,578
18,886	Interest payable and similar charges	29,630
	Net interest expense on the pension	
26,096	defined liability	26,869
	Costs from the disposal of non-current	
67,435	assets	34,176
1,065,364	Total Expenditure	1,021,508
81,031	Surplus (-) or Deficit (+) on the Provision of Services	16,310

A segmental analysis of fees, charges and other service income is shown in the table below.

2018/19 £'000	Fees and Charges by Directorate	2019/20 £'000
-16,510	Communities	-20,457
-10,965	Children's Services	-11,949
-38,876	Adult Services	-39,277
7	Public Health	-7
-167	Resources	-332
-517	Corporate	-1,131
-67,028	Total Fees and Charges	-73,152

6. Adjustments between accounting basis and funding basis under regulations

This note details the adjustments that are made to the total comprehensive income and expenditure recognised by the County Council in the year in accordance with proper accounting practice to the resources that are specified by statutory provisions as being available to the County Council to meet future capital and revenue expenditure.

			2018/19								
F	unty und lance	Ear- marked Reserves	Capital Receipts Unapplied	Capital Grants & Contbns Unapplied	Unusable Reserves		County Fund Balance	Ear- marked Reserves	Capital Receipts Unapplied	Capital Grants & Contbns Unapplied	Unusable Reserves
£	'000	£'000	£'000	£'000	£'000		£'000	£'000	£'000	£'000	£'000
						Adjustments to Revenue Resources					
						Pension Costs transferred to (or from) the Pensions					
	73,590				-73,590	Reserve	56,614				-56,614
						Financial instruments transferred to the Financial					
	-2					Instrument Adjustment Account	-2				2
	2,019				-2,019	Gain or Loss on the valuation of pooled investment funds Council Tax and Business Rates transferred to the	11,263				-11,263
Page 43	-2,116				2 116	Collection Fund Adjustment Account	0				0
<u>G</u> e	2,110				2,110	Holiday pay transferred to the Accumulated Balances	0				0
	-215				215	Account	-128				128
ដ						Reversal of entries included in the Surplus of Deficit on the					
						Provision of Services in relation to capital expenditure to					
	148,498				-148,498	the Capital Adjustment Account	77,450				-77,450
						Adjustments between Revenue and Capital Resources					
						Transfer of non-current asset sale proceeds to the Capital					
	-754		754			Receipts Unapplied Reserve	-516		516		
						Statutory provision for the repayment of debt transferred					
	-10,220				10,220	to the Capital Adjustment Account	-10,273				10,273
	0 100				0 1 2 0	Capital expenditure financed from revenue balances	500				500
	-9,130 -88,957			-4,143	-	transferred to the Capital Adjustment Account Capital grants and contributions applied	-580 -100,552	1 1		-4,422	580 104,974
	-00,957			-4,143	93,100		-100,552			-4,422	104,974
	-37,192			37,192		Capital gains and contributions receivable not applied to finance capital expenditure	-10,894			10,894	
	-51,152			51,152		Adjustments to Capital Resources	-10,004			10,004	
			107		107				100		100
			127		-127	-1,			168		-168
	75,521	0	881	33,049	-109,451	lotal	22,382	0	684	6,472	-29,538

7. Dedicated Schools Grant (DSG)

The County Council's expenditure on schools is funded primarily by grant monies provided by the Department for Education, the Dedicated Schools Grant (DSG). An element of DSG is recouped by the Department to fund academy schools in the County Council's area. DSG is ringfenced and can only be applied to meet expenditure properly included in the Schools Budget, as defined in the School and Early Years Finance (England) Regulations 2013. The School Budget includes elements for a range of educational services provided on an authority-wide basis and for the Individual Schools Budget (ISB), which is divided into a budget share for each maintained school. DSG income and expenditure is part of the Children's Services Directorate. Details of the deployment of DSG receivable for 2019/20 (with comparators) are as follows:

	20	018/19				2019/20	
	Central Expenditure	ISB	Total		Central Expenditure	ISB	Total
	£000	£000	£000		£000	£000	£000
			469,524	Final DSG before Academy recoupment			480,339
Page			-253,794	Less Academy figure recouped for the year			-271,139
ge			215,730	Total DSG after Academy recoupment			209,200
44 –			4,765	Brought forward from previous year			2,374
			-4,765	Less carry forward to next year agreed in advance			-2,374
			215,730	Agreed initial budgeted distribution			209,200
		348	348	In year adjustments		20	20
		87	87	Prior year adjustments		106	106
_	0	435	216,165	Final budget distribution	0	126	209,326
-	-42,292		-42,292	Less actual central expenditure	-50,265		-50,265
		-176,264	-176,264	Less Actual ISB deployed to schools		-169,575	-169,575
	0	0	0	County Council contribution	0	0	0
-	-42,292	-176,264	-218,556	Total Actual Expenditure	-50,265	-169,575	-219,840
-			4,765	Plus carry forward agreed in advance			2,374
			2,374	Carry forward to next year			-8,140

Included within the negative DSG balance above is a negative balance of £11,122k on the High Needs DSG. This is a deficit arising from the costs of provision for young people with additional educational needs exceeding the grant provided. The recognition of the negative reserve in the 2019/20 accounts reflects the statutory reporting requirements for 2020/21 which prevent the application of the general fund to meet this deficit. From 1 April 2020, the deficit on High Needs is ringfenced within DSG. The County Council has an action plan to meet part of the deficit but it is unlikely that full recovery of the deficit will be possible in the short term.

8. Partnership schemes under section 75 of the National Health Service Act 2006

Oxfordshire County Council, Oxfordshire Clinical Commissioning Group and Oxford Health NHS Foundation Trust are working together to improve services and support for the people of Oxfordshire. Under Section 75 of the National Health Services Act 2006, the council has existing and long-standing agreements to pool resources and deliver shared objectives. The overarching intention is that working together across service areas will lead to better outcomes for service users, more effective decision making, and better use of pooled resources. Pooled budget income and expenditure is part of the Adult Services Directorate.

Pooled Budget	Better Care Fun	id Pool	Adults with Care and S	upport Needs	Mental Health Provider Pool			
Partner	Oxfordshire C Commissioning		Oxfordshire Cl Commissioning		Oxford Health NHS Foundation Trust			
Purpose P age	Commissions services for o adults with physical disabilit home placements, servic community resilience and h (eg. care at home and day prevention and care	ies including care ces supporting ospital avoidance y time services),	Commissions services for a age with a learning disability assessed needs along with su with an acquired brain injury supported living and res placements. Some service us payments and organise t	or mental health upport for people . Services include sidential care sers receive direct	Provides integrated health and social care support to adults with Mental Health needs. Oxford Health NHS Foundation Trust			
₽ Léad Partner	Oxfordshire Coun	ty Council	Oxfordshire Count	y Council				
	2018/19	2019/20	2018/19	2019/20	2018/19	2019/20		
	£'000	£'000	£'000	£'000	£'000	£'000		
Total Gross Expenditure	227,244	236,314	158,556	171,169	10,434	9,302		
Funded by:								
Council Contribution *	-81,224	-81,206	-86,148	-89,669	-2,135	-1,802		
Partner Contribution	-75,075	-80,019	-66,814	-76,133	-8,299	-7,500		
Service User Contributions	-29,737	-30,605	-4,501	-4,208				
Better Care Fund	-37,130	-39,382	0	0				
Other External Contribution	-1,684	0	0	0				
Other Income	-2,394	-5,102	-1,093	-1,161				
Total Gross Income	-227,244	-236,314	-158,556	-171,171	-10,434	-9,302		

*Note that the Authority's Contribution to the Adults with Care and Support Needs Pool 2019/20 includes £1,802k (£1,802k in 2018/19) which is passported to the Mental Health Provider Pool and forms part of the Authority's total contribution of £1,802k (£2,135k, in 2018/19).

9. Members' Allowances

Members' Allowances	2018/19 £'000	2019/20 £'000
Allowances	930	974
Travel and Subsistence	27	30
Total	957	1,004

Members' allowances expenditure is part of the Resources Directorate.

10. Audit Fee

The County Council's external auditors are Ernst & Young. The following fees were incurred relating to external audit and grant certification work. This expenditure is part of the Resources Directorate.

Audit Fee	2018/19 £'000	2019/20 £'000
C R e of Practice Work	90	140
Cectification of grant claims and Returns	12	13
Tetal	102	153

11. Senior Officers' Remuneration

The Accounts and Audit Regulations 2015 require disclosure of remuneration for senior staff. Remuneration for these purposes includes all sums paid to or receivable by an employee including expense allowances chargeable to tax and non-taxable termination payments including enhancement, redundancy and pay in lieu of notice.

Two sets of disclosures are required. Firstly, the number of employees whose total remuneration (excluding employer pension contributions) exceeded £50,000. Secondly, individual remuneration details (including employer pension contributions) for each senior employee, as defined by the regulations, whose salary is more than £50,000 per year (pro-rata for part-time staff). Senior employees whose salary is over £150,000 are disclosed by name, the remaining senior employees are disclosed by post title.

The number of employees whose remuneration (excluding employer pension contributions) exceeded £50,000 is set out in the following table. In accordance with the 2015 regulations, the figures exclude senior employees whose remuneration is disclosed separately.

In addition to amounts disclosed in the Senior Officer Remuneration Note: £0.143m received from Cherwell District Council for joint posts £0.159m paid to Cherwell District Council for joint posts

Band		Nu	imber of	Employe	es	
Danu		2018/19			2019/20	
£	School	Non School	Total	School	Non School	Total
50,000-54,999	53	140	193	44	157	201
55,000-59,999	29	52	81	40	60	100
60,000-64,999	28	39	67	23	48	71
65,000-69,999	25	12	37	22	17	39
70,000-74,999	9	16	25	13	5	18
75,000-79,999	5	20	25	8	8	16
80,000-84,999	3	4	7	6	21	27
85,000-89,999	1	2	3	1	3	4
90,000-94,999	1	4	5	0	5	5
95,000-99,999	0	2	2	0	2	2
100,000-104,999	0	6	6	1	1	2
105,000-109,999	0	0	0	0	4	4
110,000-114,999	0	0	0	0	1	1
115,000-119,999	0	0	0	1	2	3
120,000-124,999	0	0	0	0	2	2
125,000-129,999	0	1	1	0	2	2
130,000-134,999	0	0	0	0	0	0
135,000-139,999	1	0	1	0	0	0
140,000-169,999	0	1	1	0	2	2
Total	155	299	454	159	340	499

2019/20 Post Holder Information	Salary (Including Fees & Allowances)	Expense Allowances and Other Emoluments	Compensation for Loss of Employment	Total Remuneration Excluding Pension Contributions	Employers Pension Contribution	Total Remuneration Including Pension Contributions	Contribution to (+) from (-) Cherwell District Council	Cost to Oxfordshire County Council
	£	£	£	£	£	£		£
Chief Executive - Yvonee Rees *	0	0	C	0	0	0	124,502	124,502
Corporate Director Commercial Development								
Assets & Investments (Started March 2020) **	6,327	0	C	6,327	1,259	7,587	-2,500	5,087
Director of Law and Governance **	130,171	0	C	130,171	25,904	156,075	-34,200	121,875
Corporate Director Place and Growth *	0	0	C) 0	0	0	26,479	26,479
Corporate Director Public Health								
(Started August 2019)	78,608	0	C	78,608	11,304	89,912	<u>.</u>	89,912
Corporate Director Adults & Housing Services								
(Started September 2019)	76,621	0	C	76,621	15,248	91,869)	91,869
Corporate Director Children Services	137,790	0	C	137,790	27,420	165,210)	165,210
Copporate Director Customers & Organisational								
Dependent *	0	0	C) 0	0	0	95,584	95,584
Director of Finance **	128,631	0	C	128,631	25,598	154,229	-5,900	148,329
Chief Fire Officer (to August 2019) & Corporate								
Director Communities (from 1 September 2019)**	94,174	8,761	C	102,935	17,626	120,560	-16,000	104,560
Chief Fire Officer	120,163	0	C	120,163	34,607	154,770		154,770
Director for Adult Services (to May 2019)	10,946	0	C	10,946	2,178	13,124	Ļ	13,124
Total	783,432	8,761	C	792,193	161,143	953,336	187,965	1,141,300

Oxfordshire County Council has several joint posts under the Partnership Agreement with Cherwell District Council:

* denotes staff employed by Cherwell District Council and the County Council is charged a share of their salary costs Chief Executive 62%, Corporate Director Place & Growth 70%, Corporate Director Customers & Organisational Development 70% Oxfordshire County Council also paid Cherwell a contribution of £0.056m for Apprenticeship Levy and employer's National Insurance contributions.

** denotes staff employed by the County Council and a charge is made to Cherwell District Council for a share of the salary costs Corporate Director Communities 30%, Corporate Director Commercial Development Assets & Investments 30% Director of Law and Governance 20%, Director of Finance (shared from February 2020) 35%

2018/19 Post Holder Information	Salary (Including Fees & Allowances)	Expense Allowances and Other Emoluments	Compensation for Loss of Employment	Total Remuneration Excluding Pension Contributions	Employers Pension Contribution	Total Remuneration Including Pension Contributions	Contribution to (+) from (-) Cherwell District Council	Cost to Oxfordshire County Council
	£	£	£	£	£	£		£
Chief Executive - Yvonne Rees (from Oct 2018)*							74,817	74,817
Chief Executive - Peter Clark (to Sept 2019)	185,347	0	154,048	339,394	17,761	357,155		357,155
Strategic Director for People & Director for Public								
Health - (to Jan 2019)	138,357	0	0	138,357	16,797	155,154		155,154
Director for Children's Services	128,775	0	0	128,775	25,626	154,401		154,401
Director for Adult Services	128,775	0	0	128,775	25,626	154,401		154,401
Deguty Director for Public Health								
(In Firm Director from Feb 2019)	110,370	0	0	110,370	15,783	126,153		126,153
Strategic Director for Communities	144,228	0	0		28,701	172,929		172,929
Di A Tor Planning and Place	115,600	0	0	115,600	23,004	138,604		138,604
Director for Infrastructure Delivery	115,600	0	0	115,600	23,004	138,604		138,604
Director for Property, Assets and Investment	102,241	0	0	102,421	21,273	123,694		123,694
Director for Community Safety								
and Chief Fire Officer	137,799	0	0	137,799	29,902	167,702		167,702
Strategic Director of Resources (Interim)								
and Director of Law & Governance**	132,149	0	0	132,149	26,298	158,446	-13,954	144,492
Director of Finance	126,109	0	0	126,109	25,096	151,205		151,205
Assistant Chief Executive (Interim from Nov 2018)*							43,969	43,969
Total	1,565,349	0	154,048	1,719,576	278,872	1,998,448	104,832	2,103,280

The Chief Executive (*), Assistant Chief Executive (*) and the Director of Law and Governance (**) are joint posts under the Partnership Agreement with Cherwell District Council. The Chief Executive and Assistant Chief Executive are employed by Cherwell District Council and the County Council is charged a share of their salary costs. This share is 61.2% and 70% respectively. The Director of Law and Governance is employed by the County Council and a charge is made to Cherwell District Council for 20% of the salary costs.

12. Exit Packages

The number of exit packages agreed in the year and the cost of those packages is given in the tables below. Exit packages include compulsory and voluntary redundancy costs, pension contributions in respect of added years and costs of early retirements without actuarial reduction in benefits, ex-gratia payments and other departure costs. Ill-health retirements are excluded because they do not meet the Code's definition of termination benefits.

The bandings in the tables include exit packages in the year they were individually agreed. The bandings are based on HR records for leavers in the year adjusted for accruals. Where there is a difference between the accrued amount and the actual payment in the following year this is shown as a reconciling adjustment at the foot of the table – in some instances the actual payment was higher than the accrued amount and in other instances the actual payment was lower. The bandings exclude exit packages provided for as part of redundancy provision in the year the provision was created – the individual exit packages charged against redundancy provisions are included in the bandings in the year of departure.

Evit packages			201	L8/19			2019/20						
Exit packages	Comp	ulsory	0	ther	T	otal	Compulsory		Other		Тс	otal	
Band (£)	No.	£'000	No.	£'000	No.	£'000	No.	£'000	No.	£'000	No.	£'000	
<u>0</u> - 19,999	23	123	32	181	55	304	20	187	24	142	44	329	
2 0,000 - 39,999	4	105	5	136	9	241	3	92	5	122	8	214	
@ 0,000 - 59,999	1	46	3	141	4	187	5	243	0	0	5	243	
<u>6</u> 0,000 - 79,999	1	75	2	132	3	207	0	0	1	78	1	78	
'8 0,000 - 99,999	0	0	0	0	0	0	0	0	1	81	1	81	
100,000 - 149,999	1	147	0	0	1	147	3	383	0	0	3	383	
150,000 - 199,999	0	0	0	0	0	0	0	0	0	0	0	0	
200,000 - 249,999	0	0	0	0	0	0	0	0	0	0	0	0	
250,000 - 299,999	1	270	0	0	1	270	0	0	0	0	0	0	
Total	31	766	42	590	73	1,356	31	905	31	423	62	1328	
Add new provisions created						0						0	
Less amounts provided for in previous													
year						-14						0	
Add unused amount of previous													
year's provision						0						0	
Adjust for differences between													
payments and accruals						-282						-303	
Total cost of exit packages in the													
Comprehensive Income and													
Expenditure Statement						1,060						1,025	

13. Operating Leases

From time to time, the County Council acquires assets under operating leases. The minimum lease payments and contingent rents charged, and sublease payments received for the year, together with future commitments and future sublease payments receivable are set out below, together with comparative figures for 2018/19.

		2019/20				
County Council as Lessee	Plant, vehicles & equipment	Land and buildings	Total	Plant, vehicles & equipment		Total
	£'000	£'000	£'000	£'000	£'000	£'000
Minimum lease payments						
charged in year	1,806	2,170	3,976	1,677	2,215	3,893
Contingent rents charged	,	,		,	,	í
i D year	282	95	377	232	109	341
妃 lease payments						
received in year	0	-572	-572	0	-547	-547
Future minimum lease pay	ments:					
Within 1 year	902	1,975	2,878	1,348	1,769	3,118
Within 2nd - 5th years	1,198	4,281	5,479	1,051	4,537	5,588
6th year and beyond	861	2,634	3,495	0	2,041	2,041
Total commitments	2,961	8,891	11,852	2,400	8,347	10,747
Total future sublease						
payments receivable	0	-522	-522	0	515	515

The County Council leases out property under operating leases for the provision of accommodation for services, such as Homes for Older People, pre-schools and waste re-cycling centres. Contingent rents include backdated rent increases.

		2018/19			2019/20		
County Council as Lessor	Plant, vehicles & equipment	Land and buildings	Total	Plant, vehicles & equipment	Land and buildings	Total	
	£'000	£'000	£'000	£'000	£'000	£'000	
Minimum lease payments receivable in							
year Contingent rents	0	2,182	2,182	0	2,168	2,168	
receivable in year	0	1,133	1,133	0	876	876	
Future minimum lease payments receivable:							
Within 1 year	0	1,797	1,797	0	1,823	1,823	
Within 2nd - 5th years	0	5,586	5,586	0	5,455	5,455	
6th year and beyond	0	39,936	39,936	0	38,452	38,452	
Total Receivable	0	47,319	47,319	0	45,731	45,731	

14. Other Operating Expenditure

Other Operating Expenditure comprises the gain or loss on the derecognition of non-current assets. The gain or loss is the amount by which the disposal proceeds (if any) are more (gain) or less (loss) than the amount which the non-current asset is held on the balance sheet together with the costs of disposal. In order to comply with statutory/proper practices, the entry is reversed in the Movement in Reserves Statement leaving the cost of disposals chargeable to revenue net of other receipts as a charge against the County Fund. Regulations permit disposal costs of up to 4% of the sale proceeds to be charged against the capital receipt.

Other Operating Expenditure	2018/19 £'000	2019/20 £'000
💭 pital Receipts	-773	-516
disposal costs charged against capital receipts	19	0
Net Capital Receipts	-754	-516
Other Receipts	-107	-96
Total Receipts	-861	-612
Carrying value of non-current assets		
derecognised	67,416	35,256
Disposal costs charged to the General Fund	245	93
Total Disposal costs	67,661	35,348
Other Operating Expenditure	66,800	34,736
Adjustments between accounting basis and		
funding basis	-66,662	-34,740
Net Charge to the General Fund	138	-4

15. Financing and Investment Income and Expenditure

A breakdown of the items within the Financing and Investment Income and Expenditure line in the Comprehensive Income and Expenditure Statement is as follows:

Financing and Investment Income and Expenditure	2018/19 £'000	2019/20 £'000
Interest payable and similar charges	18,886	18,367
Gain or Loss on the valuation of pooled investment fu	nds	11,263
Interest receivable and similar income	-4,262	-7,272
Income and Expenditure in relation to investment		
properties and change in their fair value	-2,282	1,192
Net pensions interest expense	26,096	26,869
Net fire-fighters Pension Fund Top-Up Grant	-3,889	-2,719
Financing and Investment Income and Expenditure	34,549	47,701
Adjustments between accounting basis and funding		
basis	-19,925	-36,606
Net Charge to the General Fund	14,624	11,095

16. Financial Instruments - Income, Expenses, Gains or Losses

Financial instruments include bank deposits, investments, debtors (excluding statutory debtors), long-term debtors (excluding lifecycle prepayments), creditors (excluding statutory creditors), borrowings, finance leases and the finance liability element of service concession arrangements. The Code requires financial instruments to be classified into defined categories of assets and liabilities. These are explained in the Summary of Significant Accounting Policies in Note 1. The income, expenses, gains and losses recognised in the Comprehensive Income and Expenditure Statement in relation to financial instruments are as follows.

2018/19	201	18/19			2019/20	2019/20			
Financial Liabilities	Financi	ial Assets	Total		Financial Liabilities	Financi	Financial Assets		
Liabilities at amortised cost £'000	Assets at amortised cost £'000	Assets at fair value through profit and loss £'000	£'000		Liabilities at amortised cost £'000	Assets at amortised cost £'000	Assets at fair value through profit and loss £'000	£'000	
18,183			18,183	Interest Expense	17,864			17,864	
			0	Decreases in fair value				11,263	
	911		911	Impairment Losses		503		503	
		178	178	Fee expense			179	179	
18,183	911	178	19,271	Total expense in Surplus or Deficit on the Provision of Services	17,864	503	11,442	29,809	
								0	
	-3,960		-3,960	Interest Income		-3,601		-7,979	
		-301	-301	Increases in fair value			0	0	
0	-3,960	-301	-4,262	Total income in Surplus or Deficit on the Provision of Services	0	-3,601	-4,378	-7,979	
			15,009	Net gain (-) / loss (+) for the year				21,83(

17. Retirement Benefits

As part of the terms and conditions of employment of its employees, the County Council offers retirement benefits. Although these benefits will not actually be payable until employees retire, the County Council has a commitment to make the payments that need to be disclosed at the time that employees earn their future entitlement.

The County Council participates in four pension schemes. Only a small number of Public Health staff that transferred from the NHS when the service became a County Council function in April 2013 participate in the NHS Pension Scheme and this is therefore excluded from the disclosures below.

The Local Government Pension Scheme (LGPS)

This is a defined benefit statutory scheme administered in accordance with the Local Government Pension Scheme Regulations 2013 (as amended) and provides benefits based on final salary and length of service on retirement (for benefits accrued up to 31 March 2014) and career average revalued salary (for benefits accrued from 1 April 2014).

The County Council is the Administering Authority for the Fund. The Pension Fund Committee oversees the management of the Fund whilst the day to day fund administration is undertaken by teams within the County Council. Where appropriate some functions are delegated to the Fund's professional advisers. The accounts of the Oxfordshire Local Government Pension Fund are set out on pages 93 onwards.

As Administering Authority to the Fund, the County Council, after consultation with the Fund Actuary (Hymans Robertson LLP) and other relevant parties, is responsible for the preparation and maintenance of the Funding Strategy Statement and the Statement of Investment Principles. These are amended when appropriate based on the Fund's performance and funding. The LGPS is a funded scheme, meaning that the County Council and employees pay contributions into a Fund, calculated at a level intended to balance the pension liabilities with investment assets. The County Council may also grant additional benefits to LGPS members on retirement under the Discretionary Payment Regulations which are not paid from the Fund – these are referred to as LGPS unfunded benefits below.

Employer contributions are set every 3 years as a result of the actuarial valuation of the Fund required by regulations. The actuarial valuation at 31 March 2016 set the contribution rates for the period 1 April 2017 to 31 March 2020. There are no minimum funding requirements in the LGPS but the contributions are generally set to target a funding level of 100% using the actuarial valuation assumptions. The total contributions expected to be made by the County Council to the Local Government Pension Scheme (LGPS) in 2020/21 are £32.385m for funded benefits (£31.126m was expected for 2019/20). For 2019/20 the estimated duration of the County Council's liabilities is 20 years for funded benefits and 3-5 years for unfunded benefits (16.7 years and 3-5 years respectively for 2018/19).

The County Council currently participates in the Oxfordshire County Council pool with 28 other employers with admissions agreements in order to share experience of risks they are exposed to in the Fund. At the 2019 valuation, the deficit on the whole pool was calculated and allocated to each employer, along with the costs of future benefits of the combined membership of the pool, such that all employers within the pool shared the same overall contribution rate. The next re-allocation will be carried out at the 2022 valuation, should the employer remain in the pool.

Should the County Council's withdraw from the Fund, a cessation value would be carried out in accordance with Regulation 64 of the LGPS Regulations 2013 which would determine the termination contribution due by the County Council, on a set of assumptions deemed appropriate by the Fund Actuary.

Curtailment costs arise as a result of the payment of unreduced pensions on early retirement. The capitalised cost of the additional benefits relative to those reserved for under IAS19 is £0.307m for 2019/20 (£0.040m for 2018/19). As a result of some members of the Oxfordshire Pension Fund transferring to/from another employer over the year, liabilities have been settled at a cost different to the amount reserved for under IAS19. The capitalised gain of this settlement is £4.168m (£3.319m for 2018/19).

The fire-fighters Pension Schemes

There are five separate schemes relating to fire-fighters pensions – the 1992 scheme, the 2006 scheme, the 2015 scheme, the Retained Modified scheme and the fire-fighters compensation scheme for injury benefits and ill health retirements. Each of these are defined benefit statutory schemes administered in accordance with the Firefighters' Pension Scheme Regulations 2014 and Fire Pension Orders 1992 and 2006 and provide benefits based on final salary and length of service on retirement, other than the 2015 scheme which provides benefits accrued from 1 April 2015 based on career average revalued salaries.

The County Council is the Administering Authority for each of the schemes. The day to day administration is undertaken by teams within the County Council. Where appropriate some functions are delegated to the schemes' professional advisers.

The 1992, 2006, 2015 and the Retained Modified schemes are unfunded schemes, meaning that there are no investment assets built up to meet the pensions liabilities and cash has to be generated to meet actual pension payments as they fall due. The County Council and employees pay contributions into a fund account and where these are not sufficient to meet pension payments for the year, the deficit is met by central government top-up grant. Any surplus in the pension fund in the year is paid back to central government. The Fire-fighters Pension Fund Accounts are set out at on pages 121 to 122. Employer contributions are set every four years as a result of the

combined actuarial valuation of the fire-fighters' pension schemes required by the Home Office on behalf of the Secretary of State. The last completed actuarial valuation was at 31 March 2012 and set contributions for the period from 1 April 2015 to 31 March 2019. The actuarial valuation as at 31 March 2016 set new rates from 1 April 2019.

The fire-fighters' compensation scheme injury benefits and ill health retirements are paid on a pay as you go basis. There are no assets held to back the liabilities of the scheme.

For ease of presentation the figures for all the fire-fighters schemes have been combined within the tables in this note. Most of the firefighters defined benefits liabilities relate to the 2015 scheme.

The total of contributions (including government top-up grant) and injury/ill health retirement benefit payments expected to be made by the County Council in 2020/21 is £4.4m (£5.7m in 2019/20). The estimated duration of the County Council's combined liabilities for the fire-fighters' scheme for 2019/20 is 19.2 years (18.7 years for 2018/19). There are no curtailments or settlements to report relating to the fire-fighters pension schemes.

The Teachers' Pension Scheme

This is a defined benefit scheme administered in accordance with the Teachers' Pensions Regulations 2014 and provides benefits based on final salary and length of service (for benefits accrued up to 31 March 2015) and career average revalued salary (for benefits accrued from 1 April 2015). The Scheme is administered by Capita on behalf of the Department for Education.

The Scheme is an unfunded pension scheme, in which payments from the Scheme are funded by contributions from current employees and employers with the difference between these contributions and Scheme expenditure financed by the Exchequer. The County Council contributes towards the costs of the scheme by making contributions based on a percentage of members' pensionable salaries as set by the Secretary of State for Education, taking advice from the Scheme's actuary. The employer contribution rates for 2019/20 increased to 23.68% from September 2019 (16.48% for 2018/19 and for the first half of 2019/20). The total expected payments to beneficiaries for 2019/20 is £5.868m (£3.765m 2018/19).

The Teachers' Pension Scheme is a defined benefit scheme, but because of the way the scheme is centrally managed the County Council is unable to identify its share of the underlying assets and liabilities of the scheme and it is therefore classified as a defined contribution scheme for accounting purposes. Charges are included in the Surplus or Deficit in the Provision of Services but there are no liabilities to disclose in the Balance Sheet with the exception of all pension payments relating to added years which the County Council has awarded to teachers under the Discretionary Payment Regulations. As the County Council is responsible for funding these added years payments on a pay as you go basis they are treated as a defined benefit scheme.

The County Council is exposed to a number of risks from participating in the pension schemes accounted for as defined benefit schemes outlined above. Risks common to all of the schemes are:

- Interest rate risk the liabilities are assessed using market yields on high quality corporate bonds to discount the liabilities. Given the volatile nature of market yields the yield on high quality corporate bonds could fall leading to an increase in the liabilities.
- Inflation risk the benefits are linked to inflation and so increased costs may emerge if inflation is higher than expected.
- Longevity risk in the event that the members live longer than assumed more benefits will be paid out than expected. There are also other demographic risks.

As a funded scheme, the LGPS gives exposure to other additional risks:

- Investment risk The Fund holds investment in asset classes, such as equities, which have volatile market values and while these assets are expected to provide real returns over the long-term, the short-term volatility can cause additional funding to be required if a deficit emerges.
- Interest rate risk The Fund's liabilities are assessed using market yields on high quality corporate bonds to discount the liabilities. As the Fund holds assets such as equities the value of assets and liabilities may not move in the same way.
- Inflation risk deficits may emerge to the extent that the assets are not linked to inflation.

In addition, as many unrelated employers participate in the Oxfordshire County Council Pension Fund, there is an 'orphan liability risk' where employers leave the Fund but with insufficient assets to cover their pension obligations so that the difference may fall on the remaining employers.

All of the risks above may also benefit the County Council, for example higher than expected investment returns or employers leaving the funds with excess assets which would eventually get inherited by the remaining employers, market yields may rise or inflation be less than expected reducing the value of the liabilities and ongoing cost of benefit accrual.

The cost of retirement benefits arising from defined benefit schemes are recognised in the Cost of Services when they are earned by employees rather than when the benefits are eventually paid as pensions. However, the charge the County Council is required to make against the County Fund (and hence Council Tax) is based on cash payable in the year so the real cost of pension benefits is reversed out in the Movement in Reserves Statement. The following table sets out the transactions that have been made in the accounts:

Pension Fund Comprehensive Income and Expenditure Statement	Local Government I & Teacher's A		Fire Fighters' Pension Schemes		Total	
	2018/19 £'000	2019/20 £'000	2018/19 £'000	2019/20 £'000	2018/19 £'000	2019/20 £'000
Cost of Services						
Current Service Cost	59,906	68,350	5,400	5,900	65,306	74,250
Past Service Costs	14,462	307	9,900	0	24,362	307
(Gain) / Loss from settlements	-3,319	-4,168	0	0	-3,319	-4,168
Administration Expenses	626	651	0	0	626	651
Financing and Investment Income & Expenditure						0
Net Interest Expense	18,996	20,169	7,100	6,700	26,096	26,869
Gevernment Top-Up Grant / Surplus payable to Government	0	0	-3,889	-2,719	-3,889	-2,719
Seplus / Deficit on the Provision of Services	90,671	85,309	18,511	9,881	109,182	95,190
Other Comprehensive Income and Expenditure						
Resyrn on plan assets	-48,799	98,855	0	0	-48,799	98,855
Actuarial gains (-) and losses (+) from demographic assumptions	0	-76,529	-19,200	-8,600	-19,200	-85,129
Actuarial gains (-) and losses (+) from financial assumptions	105,006	-188,891	19,800	-26,000	124,806	-214,891
Experience gains (-) and losses (+)	1,951	-151,490	1,100	2,100	3,051	-149,390
Other acturial gains (-) and losses (+)	0	0	0	0	0	C
Total retirement benefits charged to the Comprehensive Income						
and Expenditure Statement	148,829	-232,746	20,211	-22,619	169,040	-255,365
Movement in Reserves Statement						
Reversal of net charges made to the Surplus/Deficit on the Provision						
of Services for retireemnt benefits in accordance with the code	-57,100	-50,309	-16,489	-6,306	-73,590	-56,614
Actual amount charged against the General Fund Balance for pensions in the year	33,571	35,000	2,022	3,576	35,592	38,576

The net liabilities set out in the following table show the underlying longterm commitments that the County Council has to pay retirement benefits.

Pension Liability	2018/19 £'000	2019/20 £'000
Present value liabilities:		
Local Government Pension Scheme funded		
benefits	2,001,105	1,662,070
Local Government Pension Scheme		
unfunded benefits	21,545	17,694
Fire Fighters' Pension Schemes	276,691	250,497
Teachers' Added Years	54,752	45,001
Total Present value liabilities	2,354,094	1,975,263
FairPalue of assets in the Local Government		
Pension Scheme	1,240,388	1,155,497
Net Liabilities in the scheme:		
Local Government Pension Scheme funded	760,718	506,573
Local Government Pension Scheme	21,545	17,694
Fire Fighters' Pension Schemes	276,691	250,497
Teachers' Added Years	54,752	45,001
Total Net Liabilities	1,113,706	819,766

The total net liability is £819,766,000 at 31 March 2020 (2018/19 \pm 1,113,706,000). It should be noted however that the pension liability valuation in accordance with accounting requirements is only a snapshot in time and will likely fluctuate year on year. The statutory arrangements for funding the deficit ensure that:

- The deficit on the Local Government Pension Scheme will be made good by increased contributions over the remaining working life of employees, as assessed by the scheme actuary
- The rates of employee and employer contributions for the Firefighters' Pension Schemes will be reviewed regularly by actuaries acting on behalf of the government to ensure that they reflect the true cost of accruing pensions
- Finance is only required to be raised to cover teachers added years benefits and fire-fighters injury pensions and unfunded ill health retirements when they are actually paid

Liabilities have been assessed on an actuarial basis using the projected unit method, an estimate of the pensions that will be payable in future years dependent on assumptions about mortality rates, salary levels etc. The schemes have been assessed by Hymans Robertson LLP, an independent firm of actuaries using estimates based on the latest full valuation of the scheme - at 31 March 2019 for the Local Government Pension Scheme and 31 March 2019 for the Fire-fighters Pension Schemes.

A reconciliation of the opening and closing balances of the present value of scheme liabilities is shown on the following table.

	Local Government Pension Scheme & Teacher's Added Years		Fire Fighters' Pension Schemes		Total	
Liabilities	2018/19 £'000	2019/20 £'000	2018/19 £'000	2019/20 £'000	2018/19 £'000	2019/20 £'000
Opening Balance at 1 April	1,893,168	2,077,402	258,502	276,691	2,151,670	2,354,094
Current Service Cost	60,532	69,001	5,400	5,900	65,932	74,901
Interest Expense	49,384	49,944	7,100	6,700	56,484	56,644
Contributions by scheme participants	9,566	10,033	1,400	1,400	10,966	11,433
Acturial gains and losses - demographic assumptions	0	-76,529	-19,200	-8,600	-19,200	-85,129
Acturial gains and losses - financial assumptions	105,006	-188,891	19,800	-26,000	124,806	-214,891
Experience gains and losses	1,951	-151,490	1,100	2,100	3,051	-149,390
Other actuarial gains and losses	0	0	0	0	0	0
Benefits Paid	-49,461	-56,563	-3,422	-4,976	-52,883	-61,539
Past Service Costs	14,462	307	9,900	0	24,362	307
😡ain) / Loss from settlements	-7,206	-8,449	0	0	-7,206	-8,449
e Fighters pension scheme top-up grant	0	0	-3,889	-2,719	-3,889	-2,719
Cosing balance at 31 March	2,077,402	1,724,765	276,691	250,497	2,354,093	1,975,263

The Fire-fighters' Pension Schemes and Teachers Added Years have no assets to cover liabilities. Assets in the Local Government Pension Scheme are valued at fair value, principally market value of investments.

A reconciliation of the fair value of assets in the Local Government Pension Scheme is shown on the following table:

Access of Fair Value	Local Government Pension Scheme (funded)			
Assets at Fair Value	2018/19 £'000	2019/20 £'000		
Opening Balance at 1 April	1,171,412	1,240,388		
Interest Income	30,388	29,775		
Return on plan assets	48,799	-98,855		
Other actuarial gains and losses	0	0		
Administration expenses	0	0		
Employer Contributions	28,533	30,096		
Contributions by scheme participants	9,566	10,033		
Benefits Paid	-44,423	-51,659		
Settlements received / (paid)	-3,887	-4,281		
Closing balance at 31 March	1,240,388	1,155,497		

The assets in the Local Government Pension Scheme consist of the following categories:

Accesto	At	31 March 2019		At	31 March 2020	
Assets	£'000	£'000	%	£'000	£'000	%
Equities						
Consumer	27,835			0		
Manufacturing	17,746			0		
Energy and Utilities	15,365			0		
Financial Institutions	31,076			0		
Health and Care	17,109			0		
Information and Technology	22,471			0		
		131,603	11%		0	0%
Debt Securities						
UK Government	122,533			115,035		
Other O	24,240			25,925		
De la companya de la company	i	146,773	12%		140,961	12%
Ф Depyatives (quoted in an active market)		·			,	
For exchange	1,469			-742		
		1,469	0%		-742	0%
Cash and cash equivalents						
Cash	48,727			30,810		
		48,727	4%		30,810	3%
Private Equity					-	
All	48,930			45,168		
	i	48,930	4%		45,168	4%
Investment Funds and Unit Trusts		·			,	
Equities	591,478			662,837		
Infrastructure	6,653			13,935		
Bonds	86,178			86,987		
Other	185,586			185,231		
	<u> </u>	869,896	70%	· · · ·	948,990	81%
Total		1,247,397	100%		1,165,187	100%

The main assumptions used in the retirement benefit calculations are as follows:

	Local Government Pension Scheme (funded)			vernment Scheme nded)		Fire-fighters' Pension Schemes		dded Years
	2018/19	2019/20	2018/19	2019/20	2018/19	2019/20	2018/19	2019/20
Longevity Assumptions:					S2NMA/S2N	S2NMA/S2N		
	S2PA with a 90%	S2PA with a 90%	S2PA with a 90%	S2PA with a 90%	FA with a	FA with a	S2PA with a 90%	S2PA with a 90%
Base Table*	multiplier	multiplier	multiplier	multiplier	multiplier	multiplier	multiplier	multiplier
Men:								
Rate of improvement	1.50%	1.50%	1.50%	1.50%	1.25%	1.25%	1.50%	1.50%
Log gevity from 65 (currently aged 65) (yrs)	23.4	22.2	23.4	22.2	27.3	26.4	23.4	22.2
L gevity from 65 (currently aged 45) (yrs)	25	22.9	25	22.9	28.4	27.5	25	22.9
W R nen:								
Rate of improvement	1.50%	1.50%	1.50%	1.50%	1.25%	1.25%	1.50%	1.50%
Longevity from 65 (currently aged 65) (yrs)	25.5	24.3	25.5	24.3	29.4	28.5	25.5	24.3
Longevity from 65 (currently aged 45) (yrs)	27.8	25.6	27.8	25.6	30.6	29.7	27.8	25.6
Financial Assumptions:								
Retail Price Index (RPI) increases	3.50%	3.30%	3.50%	3.30%	3.50%	3.40%	3.50%	3.30%
Consumer Price Index (CPI) increases	2.50%	2.40%	2.50%	2.40%	2.50%	2.50%	2.50%	2.40%
Rate of increases in salaries	3.80%	1.90%	3.80%	1.90%	3.50%	2.80%	3.80%	1.90%
Rate of increases in pensions and deferred								
pensions	2.50%	1.90%	2.50%	1.90%	2.50%	1.90%	2.50%	1.90%
Rate for discounting scheme liabilities	2.40%	2.30%	2.40%	2.30%	2.40%	2.30%	2.40%	2.30%

In addition, the following assumptions have been made for the Local Government Pension Scheme:

- Members will exchange half of their commutable pension for cash at retirement.
- Members will retire at one retirement age for all tranches of benefit, which will be the pension weighted average tranche retirement age.
- The proportion of the membership that had taken up the option to pay 50% of contributions for 50% of benefits at the previous valuation date will remain the same.

For the Fire-fighters Scheme:

- Members will exchange 90% of the maximum tax free cash up to HMRC limits of their commutable pension for cash at retirement.
- Members will retire at the earliest age they are able to do so without reduction.

The effect of an increase or decrease in the assumptions used to calculate the pension liability is set out below

	Local Government Pen	sion Scheme (funded)	Fire-Fighters' Pension Scheme		
	Approximate % increase to Employer Liability	Approximate monetary amount (£'000)	Approximate % increase to Employer Liability	Approximate monetary amount (£'000)	
0.5% decrease in Real Discount Rate	9%	155,626	10%	25,483	
05% increase in Pension Increase Rate	8%	143,694	8%	20,027	
🛱 % increase in Salary Increase Rate	1%	11,015	1%	2,411	
Byear increase in member life expectancy	3% - 5%	33,000 to 55,000	3%	7,514	
0					

18. Pension Reserve

The movements on the Pension Reserve are set out in the following table:

Pension Reserve	2018/19 £'000	2019/20 £'000
Balance as at 1 April Net charge made for retirement benefits	-980,258	-1,113,706
in accordance with IAS19 Remeasurements of the new defined	-73,590	-56,614
liability	-59,858	350,555
Balance as at 31 March	-1,113,706	-819,766

19. Taxation and non - specific Grant Income

A breakdown of the items in the Taxation and Non-Specific Grant Income line within the Comprehensive Income and Expenditure Statement is:

Taxation & Non Specific Grant Income	2018/19 £'000	2019/20 £'000	
Council Tax Income	360,074	376,371	
Non Domestic Rates	33,059	34,401	
Non Ringfenced Government Grants	68,892	78,845	
Capital Grants and Contributions	109,039	98,714	
Total	571,064	588,331	

Under the Business rates Retention Scheme the County Council receives a 10% share of the business rates collected by Oxfordshire district councils.

20. Grant Income

The County Council recognised the following grants in the Comprehensive Income and Expenditure Statement.

Grant issuing body	Credited to Taxation and Non Specific Grant Income	2018/19 £'000	2019/20 £'000	Credited to Services	2018/19 £'000	2019/20 £'000
	Revenue Support Grant	5,868	-	Regional Growth Fund	5,771	6,000
	Business Rate Top Up Grant	39,046	39,896	Winter Pressures (Adult Social Care)	2,292	2,292
Ministry of Housing, Communities and Local	New Homes Bonus	3,366	3,642			
Government	Section 31 Grant					
oovernment	- Business Rates and Other Reliefs	3,020	9,913			
	Levy Accounts Surplus	1,086	241			
	COVID-19 Support Grant	-	14,539			
	Expanded Troubled Families Scheme - PBR	602	1,106			
Department of Health and	Independent Living Fund Grant	3,562	3,454	Public Health Grant	30,528	29,722
Gocial Care	Adult Social Care Support Grant	1,432	3,915	Better Care Fund	6,444	-
				Improved Better Care Fund	1,060	8,099
62				Dedicated Schools Grant	216,165	209,326
				Pupil Premium Grant	7,508	7,022
Department for Education				Universal Infant Free School Meals	4,738	4,390
				Sixth Form Funding	1,053	422
				Teachers' Pay Grant	-	4,369
				PE and Sports Grant	2,603	2,454
				Fire (additional pension contributions)	-	1,362
Home Office				Asylum Seekers	2,153	2,786
Various	Other Revenue Grants	10,909	2,138	Other Revenue Grants	6,373	6,737
Various	Capital Grants	90,358	66,935	Capital Grants	17,270	12,667
Various	Developer Contributions	17,685	25,794			
Various	Other Capital Contributions	996	5,985			
	Total	177,930	177,558	Total	303,958	297,648

21. Related Party Transactions

The County Council is required to disclose material transactions with related parties – bodies or individuals that have the potential to control or influence the County Council or to be controlled or influenced by the County Council. Disclosure of these transactions allows the reader of the accounts to assess the extent to which the County Council might have been constrained in its ability to operate independently or might have limited another party's ability to pursue its interests independently.

Central government is responsible for the statutory framework within which all local authorities operate and provides the majority of the County Council's funding in the form of general and specific grants which are set out in Note 20.

Page 63

Officers

The County Council administers the Oxfordshire Pension Fund and this is a related party. During the year ended 31 March 2020, the County Council made employer contributions totalling £30.196m to the Fund. The County Council charged the Fund £1.445m for expenses incurred in administering the Fund. As at 31 March 2020 £3.466m was due to the Pension Fund and £0.760m by the Pension Fund.

The Director for Planning and Place is a non-executive board member
of The Low Carbon Hub. The Council paid £0.047m to the Low Carbon
Hub in 2019/20.
The Director of Finance is a trustee at Fremantle Trust. During 2019/20
the Council commissioned ad hoc older people's services from the
Trust. The Council paid £0.024m for nursing home placements in
2019/20

One councillor is a trustee of the charity running Vale House dementia
care home which received payment of £1.575m from the County
Council in 2019/20. The councillor receives no remuneration for the
trusteeship and had no involvement in the award of the contract.
Councillor Kieron Mallon is a member of the Thames Valley Police &

Councillor Kieron Mallon is a member of the Thames Valley Police & Crime Panel and became Chairman of the Panel in January 2020.

	The County Council incurred costs of £0.431m in 2019/20 for three
bs	interim directors contracted through Penna Plc.
Relationships	The County Council incurred costs of £0.183m in 2019/20 for one
ioi	interim deputy director contracted through Gatenby Sanderson Ltd.
lat	The County Council incurred costs of £0.066m in 2019/20 for one
Re	programme manager contracted through Badenoch & Clark.
ial	The County Council incurred costs of £0.071m in 2019/20 for one
Commercial	interim director seconded from Atkins Ltd.
E L	PricewaterhouseCoopers LLP have been contracted to support the
5	County Council with its Transformation programme. In 2019/20 the
Ŭ	Council paid PricewaterhouseCoopers LLP £5.040m.

Since October 2018, the County Council has been working in a partnership with Cherwell District Council through a Section 113 agreement. Oversight of the partnership is through an informal joint working group with elected members from both councils and a joint working committee to deal with any formal decision making requirements.

58

Elected Members

22. Property, Plant and Equipment

2019/20	Other Land & Buildings	Vehicles, Plant, Furniture & Equipment	Infrastructure Assets	Surplus Assets	Assets Under Construction	Total Property Plant & Equipment	Service Concession assets included in PPE
	£'000	£'000	£'000	£'000	£'000	£'000	£'000
Cost or valuation as at 1 April	622,435	27,647	638,086	4,090	38,014	1,330,272	32,315
Additions	2,963	3,862	36,628	0	40,125	83,579	372
Revaluation increases (decreases) recognised in the Revaluation Reserve	62,943	0	0	79	0	61,943	10,384
Revaluation increases (decreases) recognised in the Surplus / Deficit on the Provision							
of Services	12,920	0	0	369	0	13,288	2,898
Derec om ition - disposals	0	-661	0	0	0	-661	0
Dereconnition - other	-35,582	-2,369	0	0	9	-36,862	-372
Assets classified to / from Held for Sale	-600	0	0	0	0	-600	0
Assets silassified to / from Investment Properties	-4,703	0	0	0	0	-4,703	0
Assets 🔂 lassified to / from Intangible assets	0	0	0	0	15	15	0
Transfers *	1,384	1,397	2,331	-500	-4,611	0	-2,062
Other movements in cost or valuation	0	0	0	0	-34	-34	0
Cost or valuation as at 31 March	661,760	29,878	677,044	4,038	73,518	1,446,238	43,536
Depreciation and Impairment as at 1 April	-19,137	-13,197	-188,702	-43	0	-221,079	-467
Depreciation charge	-10,477	-2,973	-19,335	-44	0	-32,830	-641
Depreciation and impairment written out to the Revaluation Reserve	12,505	0	0	30	0	12,535	404
Depreciation and impairment written out to the Surplus / Deficit on Provision of							
Services	1,161	0	0	21	0	1,182	158
Impairment losses / (reversals) recognised in the Revaluation Reserve	-750	0	0	0	0	-750	0
Impairment losses / (reversals) recognised in the Surplus / Deficit on Provision of							
Services	-12	0	0	0	0	-12	0
Derecognition - disposals	0	609	0	0	0	609	0
Derecognition - other	525	2,203	0	18	0	2,747	20
Transfers	-182	190	0	-7	0	0	0
Depreciation and impairment as at 31 March	-16,367	-13,167	-208,037	-26	0	-237,598	-526
Net book Value at 31 March 2019	603,297	14,451	449,385	4,047	38,014	1,109,194	31,849
Net book Value at 31 March 2020	645,392	16,710	469,007	4,012	73,518	1,208,640	43,010

2018/19	Other Land and Buildings	Vehicles, Plant, Furniture & Equipment	Infrastructure Assets	Surplus Assets	Assets Under Construction	Total Property, Plant and Equipment	Service Concession assets included in PPE
	£'000	£'000	£'000	£'000	£'000	£'000	£'000
Cost or valuation as at 1 April	584,191	113,475	604,952	3,484	28,318	1,334,421	30,856
Additions	2,890	2,192	31,807	14	18,852	55,755	1,872
Revaluation increases (decreases) recognised in the Revaluation Reserve	18,854	0	0	-2,065	0	16,789	0
Revaluation increases (decreases) recognised in the Surplus / Deficit on the							
Provision of Services	670	0	0	-684	0	-13	0
Derecognition - disposals	0	-179	0	0	0	-179	0
Derecognition - other	-66,539	-3,977	0	0	-5,984	-76,500	-412
Transfers	82,368	-83,864	1,327	3,340	-3,172	0	0
Other movements in cost or valuation	0	0	0	0	0	0	0
Cost or valuation as at 31 March	622,435	27,647	638,086	4,090	38,014	1,330,272	32,315
De preciation and Impairment as at 1 April	-3,022	-20,829	-170,479	-4	0	-194,335	0
Depreciation charge	-9,782	-2,860	-18,222	-38	0	-30,903	-467
Repreciation and impairment written out to the Revaluation Reserve	447	0	0	3	0	450	0
Depreciation and impairment written out to the Surplus / Deficit on							
envision of Services	965	0	0	1	0	966	0
Impairment losses / (reversals) recognised in the Revaluation Reserve	-637	0	0	-14	0	-651	0
Impairment losses / (reversals) recognised in the Surplus / Deficit on							
Provision of Services	-64	0	0	0	0	-64	0
Derecognition - disposals	0	162	0	0	0	162	0
Derecognition - other	1,703	1,592	0	0	0	3,295	0
Transfers	-8,747	8,738	0	8	0	0	0
Depreciation and impairment as at 31 March	-19,137	-13,197	-188,702	-43	0	-221,079	-467
Net book Value at 31 March 2018	581,169	92,647	434,473	3,480	28,318	1,140,086	30,856
Net book Value at 31 March 2019	603,297	14,451	449,385	4,047	38,014	1,109,194	31,849

23. Investment Properties

	2018	/19	2019	/20
Investment Properties	Non- current £'000	Current £'000	Non- current £'000	Current £'000
Opening Balance at 1 April	17,937	о	19,989	0
Derecognition Net gain (+) / losses from fair	-197	0	0	0
value adjustments Assets reclassified to / from	2,200	0	-1,194	0
Inv est ment Properties	0	0	4,703	0
Other changes	49		4	
CloSing balance at 31 March	19,989	0	23,502	0
- 00 - 00				

None of the investment properties are held under operating leases. There are no restrictions on the realisability of investment property or the remittance of income and proceeds of disposal.

Classification in the fair value hierarchy, together with additional information for property classified as level 3 within the hierarchy is provided in the table overleaf.

The fair value for the agricultural properties has been based on the market approach using current market conditions and recent sales prices and other relevant information for similar assets in the local authority area. Market conditions are such that similar properties are actively purchased and sold and the level of observable inputs are significant, leading to the properties being categorised at Level 2 in the fair value hierarchy.

The office and commercial units located in the local authority area are measured using the income approach where the expected cash flows from the properties are discounted (using a market-derived all risks discount rate) to establish the present value of the net income stream.

The authority's office and commercial units are therefore categorised as Level 3 in the fair value hierarchy as the measurement technique used significant unobservable inputs to determine the fair value measurements (and there is no reasonably available information that indicates that market participants would use different assumptions).

	Fair	Fair Value at 31 March	Additional Information for level 3 properties				
	Value Level	2020 £'000	Valuation technique	Unobservable inputs	Range (weighted average used)	Sensitivity	
Agricultural units & other level 2							
assets	2	15,624					
Office units	3	485	Income approach using an all risks discount	Discount Rate	8% - 11% (10%)	Significant changes in market conditions will effect the discount rate	
ာ ည တြောmmercial units			rate to asses capital value			and will result in a significantly lower or	
G ommercial units	3	7,393		Discount Rate	5% - 6% (5%)	higher fair value	
67		23,502		1	1	1	

The movement for investment properties categorised at level 3 in the hierarchy as follows:

The fair value of the authority's investment property is measured annually at each reporting date. All valuations are carried out internally, in accordance with the methodologies and bases for estimation set out in the professional standards of the Royal Institution of Chartered Surveyors. The authority's valuations experts work closely with finance officers reporting directly to the chief financial officer on a regular basis regarding all valuation matters.

Level 3	2018/19 £'000	2019/20 £'000
Balance at 1 April Net gains (+) / losses (-) from fair	1,675	4,791
value adjustments	-148	98
Transfers to / from Level 3	3,264	2,989
Additions	0	0
	4,791	7,878

24. Assets Held for Sale

	2018/19 £'000	2019/20 £'000
Balance at 1 April	0	0
Assets newly classified as held for sale:		
Property, Plant and Equipment	0	600
Balance at 31 March	0	600

All of the assets held for sale are classified as current assets because they are expected to be realised within the next 12 months. In 2019/20 £0.6m way reclassified as Assets Held for Sale.

25. Intangible Assets

	2018/19 £'000	2019/20 £'000
Gross Carrying value at 1 April	3,993	2,185
Transfers from Assets Under Construction	0	-15
Derecognition	-1,808	0
Gross Carrying value at 31 March	2,185	2,170
Amortisation and Impairment at 1 April	-2,337	-736
Amortisation for the year	-207	-207
Derecognition	1,808	0
Amortisation and Impairment at 31 March	-736	-943
Net Book Value at 1 April	1,656	1,449
Net Book Value at 31 March	1,449	1,227

26. Heritage Assets

Heritage assets are assets that are intended to be preserved in trust for future generations because of their cultural, environmental or historical associations. This category of assets excludes assets with heritage characteristics that are used by the County Council in the provision of services - these are accounted for as operational assets within Property, Plant and Equipment.

The main heritage assets held by the County Council comprise museum collections, history centre collections and archaeological sites.

Information is not available on the cost of the heritage assets held by the County Council, other than for a very small number of items, as the majority have been donated or acquired by excavation. The County Council considers that obtaining valuations for the museum and history centre collections would involve a disproportionate cost in comparison to the benefits to the users of the accounts and therefore does not recognise these assets on the Balance Sheet. The County Council does not consider that reliable valuation information can be obtained for the archaeological sites because of the diverse nature of the sites and lack of comparable market values, and therefore does not recognise these assets on the Balance Sheet.

Although current valuation information is not available to recognise the heritage assets on the Balance Sheet, contents insurance of £2.979m for the Museum Service and the Oxfordshire History Centre (based on historic valuations) provides an indication of the value of these items not recognised on the Balance Sheet.

σ

27. Valuation of non-current assets

It is the policy of the County Council to revalue land, buildings and component assets within Property, Plant and Equipment on a threeyear rolling programme, as follows:

Year 1: Secondary and special schools, Other educational premises (including children's, youth and sports centres), surplus assets and other properties not re-valued within the past 3 years

Year 2: Primary, nursery, junior and infant schools

Year 3: Social care premises, libraries, museums and adult learning premises, Fire & Rescue Service and Community Safety premises, staff housing, central offices and highways depots

In addition, material changes in asset valuations are adjusted for in the interim periods.

In same are revalued at the point of reclassification to that category.

Property valuations are conducted by the County Council's internal and external property valuers. They provide an annual valuation report and valuation certificate which give details of their opinion of the value of specific assets, basis of valuation, assumptions made and details of the rolling programme, additional and ad-hoc valuations. Valuations have been undertaken in accordance with the RICS Valuation Standards published by the Royal Institution of Chartered Surveyors. The basis of valuations is set out in Note 1.

28. Private Finance Initiative (PFI and similar contracts – Homes for Older People)

The County Council has one PFI type contract (service concession arrangement) with an external operator, The Oxfordshire Care Partnership, relating to the provision of residential care homes and care services. The Cabinet Member for Adult Social Care represents the Council's interests as a director of the Partnership. Provision of residential care services was originally in 19 homes across Oxfordshire under a 25 year contract with The Oxfordshire Care Partnership which came into operation in 2001. The County Council had an average of 70% of the beds in these homes. Under this arrangement, nine of the homes are subject to long term leases and these assets had previously been excluded from the County Council's Balance Sheet. A further ten homes were transferred to the contractor but with short term leases as the homes did not meet required property standards. These have now all been reprovided through a redevelopment programme.

The operator has built nine new homes and four extra care housing schemes through the redevelopment programme, whilst eleven homes have been closed. The Oxfordshire Care Partnership also operate the new Chilterns Court Care Centre built by the County Council, which was completed in 2016/17 and replaces the former care home in Henley. Under the Code, the County Council is required to recognise homes that meet tests in respect of control of services and control of the residual interest in property on its Balance Sheet. All homes under the contract are included on the County Council's Balance Sheet, with exception of one home that does not meet the control tests specified in the Code. At the end of the contract, all properties currently on the Balance Sheet revert to County Council ownership.

The council's original 25 year agreement with Oxfordshire Care Partnership will end in 2026/27, however The Oxfordshire Care Partnership will continue to operate the homes until the end of 2031/32. There is no requirement for the County Council to purchase a set number or value of beds during the years 2027/28 to 2031/32 other than the obligation of both parties to maintain existing placements as at 31 March 2028. After 2026/27 all services will be purchased as spot contracts and numbers will vary, so there will be no further payments under this service concession arrangement. The value of assets recognised under service concession arrangements at each Balance Sheet date and the movements in value during the year are provided as a memorandum to the movement in Property Plant and Equipment (Note 22).

The financial liabilities arising from the service concession arrangement and an analysis of movements in the year are set out below:

	2018/19 £'000	2019/20 £'000
Balance at 1 April Liability repaid in the year	18,339 -402	17,937 -454
Baiance at 31 March ເວັ ບັ	17,937	17,483

Depils of payments due to be made under the service concession arrangement are as follows, with comparative figures for 2018/19 below.

The service concession arrangement forms part of the finance liability recorded on the Balance Sheet, together with finance leases and forward deals on investments. A reconciliation of the service concession liability to the total finance liability is as follows:

	Long-Term		Current	
	At 31	At 31	At 31	At 31
	March	March	March	March
	2019	2020	2019	2020
	£'000	£'000	£'000	£'000
Service Concession Arrangement	17,483	16,970	454	513
Finance Leases	23	11	53	12
Total Finance Liability	17,506	16,981	507	525

		Service Costs	Principal Repayments	Interest Costs	Lifecycle Replacement Payments	Total
		£'000	£'000	£'000	£'000	£'000
	Within 1 year	17,061	513	2,296	926	20,796
2019/20	2-5 years	72,993	2,809	8,428	4,088	88,318
	6-10 years	27,350	14,161	3,608	2,297	47,416
	Total	117,404	17,483	14,331	7,311	156,529
	Within 1 year	16,607	454	2,355	890	20,306
2018/19	2-5 years	69,151	2,487	8,750	3,931	84,319
	6-10 years	42,659	14,997	5,581	3,380	66,617
	Total	128,417	17,937	16,687	8,201	171,242

29. Capital Spending

The County Council's total capital spend for 2019/20 was £105.671m. Details of the expenditure are set out in the table below:

Capital Spending by Scheme	£'000
John Watson (Primary)	1,530
SW Bicester (Whitelands) Secondary	7,963
Barton West New Primary School	4,003
Matthew Arnold - 1FE Expansion	1,396
Southam Rd, Banbury	3,269
Bloxham, Warriner 9FE	2,939
The Swan School	2,002
Schemes under £1m	11,077
Children's Services	34,179
Better Care Fund Disabled Facilities Grant	5,868
Schemes under £1m	368
ထိ Adult Services	6,236
Φ Housing Deal ∇ Harwell Oxford Entrance	2,265
Harwell Oxford Entrance	1,496
Eastern Arc Ph1 Access-Headington	3,986
Oxford riverside routes to city centre	6,009
Oxford Cowley Road Carriageway	1,299
A361 Road Safety Improvements	3,647
Street Light LED replacement	1,295
Oxford Parks Cycle Route improvements	1,000
Carriageway Structural Maintenance 19-20	3,589
Surface Dressing 19-20 (ST)	1,451
Surface Dressing Pre-patching 19-20	1,067
Structural Patching 19-20	1,947
Section 42 Routine Surface Dressing	1,140
HCIP 1920 Surface Dressing	1,966
HCIP 1920 Minor patching	3,854
HCIP 1920 Structural Patching	1,782
Cogges Manor Farm	1,009
Schemes under £1m	21,616
Communities	60,418

Capital Spending by Scheme (continued)	£'000
Schemes under £1m	1,222
Resources	1,222
Sub Total Capital Programme	102,055
Capitalised Purchase Of Vehicles Fire Service	774
Capitalised ICT 19/20 >£0.5m Childrens Services Phase 1	1,935
Capitalised ICT 19/20 <£0.5m	878
Capital Loans	29
Total Capital Spending	105,671

Capital Spending by Asset Class	£'000
Property, Plant and Equipment Intangible Assets	83,558 0
Revenue Expenditure Funded from Capital under Statute Capital Loans	22,456 29
Repayment of capital grants and contributions	0
	106,043
Less assets acquired under service concession	
arrangements	0
Less assets transferred from capital prepayment account	-372
Less assets acquired under finance leases	0
Total Capital Spending	105,671

30. Capital Financing

The capital expenditure has been financed from the following sources:

Capital Financing	2018/19 £'000	2019/20 £'000
Prudential and other unsupported		
borrowing	221	82
Capital Receipts	0	0
Grants & Contributions	93,101	104,975
Revenue	9,129	614
Total	102,451	105,671

31. Capital Financing Requirement

The Capital Financing Requirement (CFR) is a measure of the capital expenditure incurred historically by the County Council that has yet to be inanced (including assets acquired under finance leases and service concession arrangements). The movements on the CFR for the year are as follows:

Capital Financing	2018/19 £'000	2019/20 £'000
Capital Financing Requirement as at 1 April	376,731	367,643
New unsupported borrowing	221	82
Assets acquired under finance leases Service Concession arrangements - lifecycle	18	0
prepayments Residual interest - asset accumulation	856	890
prepayments	43	43
Loan repayments and other adjustments Reduction in underlying need to borrow	13	34
arising from derecognition of finance leases	-19	0
Minimum Reveneue Provision for the year	-10,220	-10,273
Increase (+) / decrease (-) in Capital		
Financing Requirement	-9,088	-9,224
Capital Financing Requirement at 31 March	367,643	358,419

32. Capital Commitments

As at 31 March 2020 the Council was contractually committed to £23.966m (£9.330m as at 31 March 2019) on the following schemes:

Capital Commitments by Scheme	£'000
Pupil Places	
Bicester, SW Secondary	4,888
Barton Park - New Primary School	3,486
Southam Rd, Banbury - New Primary School	2,567
Cholsey - Expansion to 2FE	1,566
Chesterton - Expansion to 1FE	1,479
West Witney - Expansion to 2FE	1,856
Benson - Expansion to 1.5FE	1,146
Marcham - Expansion to 1FE	616
John Blandy - Expansion to 1.5FE	1,488
Warriner, Bloxham - 2FE Expansion	621
Below £0.5m	0
	19,713
Major Infrastructure and Highways	
Access to Headington	1,379
Below £0.5m	1,677
	3,056
Property and Investments	
Bicester Library	725
Below £0.5m	472
	1,197
Total Capital Commitments	23,966

Note 1 There are no contractual commitments relating to investment properties.

Note 2 There are no contractual commitments relating to intangible assets.

33. Financial Instrument Carrying Values

Financial assets comprise long-term and short-term investments, longterm and short-term debtors (excluding statutory debtors and prepayments) and cash & cash equivalents. Financial liabilities comprise long-term and short-term borrowing, creditors (excluding statutory creditors), finance leases, the finance liability element of service concession arrangements and forward deals on investments. The Code specifies the categorisation of these assets (see pages 26 – 28 of Note 1 Summary of Significant Accounting Policies). For each category, the financial instruments disclosed in the Balance Sheet are carried at the following values:

	Long-Term		Curr	ent
Pa	At 31 March 2019 £'000	At 31 March 2020 £'000	At 31 March 2019 £'000	At 31 March 2020 £'000
C Financial assets at Antortised Cost Financial assets at fair	42,625	56,352	295,894	327,069
value through profit and loss	0	0	140,550	125,943
Total Financial assets	42,625	56,352	436,444	453,012
Financial Liabilities at amortised cost	338,889	332,364	120,256	106,235
Total Financial Liabilities	338,889	332,364	120,256	106,235

Statutory debtors and creditors, receipts in advance and the capital prepayment account are not considered to be financial instruments and are therefore excluded from the above carrying values.

The County Council has £5.515m of financial assets at amortised costs as at 31 March 2020 secured on property (£6.651m at 31 March 2019). Of this, £2.854m was new in 2019/20 (£1.000m in 2018/19). The County Council is not permitted to sell or re-pledge this collateral.

The County Council has not pledged any collateral for liabilities or contingent liabilities and, as at 31 March 2020, there were no defaults or breaches relating to loans payable.

Soft loans given by the County Council are accounted for within the balances for long-term and short-term debtors. A reconciliation of the opening and closing balance for soft loans is as follows:

	2018/19 £'000	2019/20 £'000
Balance at 1 April	4,706	2,661
Nominal value of new loans granted	0	0
Fair value adjustment on initial recognition	0	0
Loans repaid during the year	-696	-88
Impairment losses recognised	0	0
Interest credited to the Surplus / Deficit on		
Provision of Services	0	0
Other changes	-49	-114
Balance at 31 March	3,961	2,459

The soft loans comprise key worker loans for assistance with the purchase of housing, loans under the Children's Act relating to foster care accommodation, loans under the Chronically Sick and Disabled Persons Act for adaptations to homes and deferred payment agreements for clients' care costs entered into prior to the national mandatory scheme introduced from 1 April 2015. The nominal value of the soft loans as at 31 March 2020 was £2.459m (£3.961m at 31 March 2019).

34. Financial Instrument Fair Values

Fair value is the price that would be received to sell an asset or paid to transfer a liability in an orderly transaction between market participants at the measurement date. Financial assets classified as assets at fair value through profit and loss and all derivative assets and liabilities are carried in the Balance Sheet at fair value. For most assets, including shares in money market funds and other pooled funds, the fair value is taken from the market price. Financial assets at amortised cost and all non-derivative financial liabilities are carried in the Balance Sheet at amortised cost. Their fair values have been estimated by calculating the net present value of the remaining contractual cash flows at 31 March 2020, using the following methods and assumptions:

- Loans borrowed by the Council have been valued by discounting • the contractual cash flows over the whole life of the instrument at • the appropriate market rate for local authority loans.
- The value of "Lender's Option Borrower's Option" (LOBO) loans have been increased by the value of the embedded options. Lenders' options to propose an increase to the interest rate on the loan have been valued according to a proprietary model for Bermudan cancellable swaps. Borrower's contingent options to accept the increased rate or repay the loan have been valued at zero, on the assumption that lenders will only exercise their options when market rates have risen above the contractual loan rate.

- The fair values of other long-term loans and investments have been discounted at the market rates for similar instruments with similar remaining terms to maturity on 31st March.
- The fair values of finance lease liabilities and of service concession liabilities have been calculated by discounting the contractual cash flows (excluding service charge elements) at the rate for new PWLB borrowing.
- No early repayment or impairment is recognised for any financial instrument, other than short-term debtors.
- The fair value of short-term instruments, including trade payables and receivables, is assumed to approximate to the carrying amount given the low and stable interest rate environment.

Fair values are shown in the table below, split by their level in the fair value hierarchy:

Level 1 – fair value is only derived from quoted prices in active markets for identical assets or liabilities, e.g. bond prices

Level 2 – fair value is calculated from inputs other than quoted prices that are observable for the asset or liability, e.g. interest rates or yields for similar instruments

Level 3 – fair value is determined using unobservable inputs, e.g. nonmarket data such as cash flow forecasts or estimated creditworthiness

Financial Liabilities	Fair Value	Balance Sheet At 31 March 2019	Fair Value At 31 March 2019	Balance Sheet At 31 March 2020	Fair Value At 31 March 2020
	Level	£'000	£'000	£'000	£'000
Financial liabilities held at amortised cos	t:				
Long-term loans from PWLB*	2	295,516	380,299	288,146	376,025
Long-term LOBO/money market loans*	2	30,361	80,973	30,395	89,272
Finance lease payables and service					
concession liabilities	3	18,013	31,108	17,506	28,466
Total		343,891	492,381	336,048	493,763
Liabilities for which fair value is not disclose	ed **	115,255		102,551	
Total Financial Liabilities		459,145		438,599	
Recorded on balance sheet as:					
Short-term creditors		92,690		75,970	
😼 ort-term borrowing		27,059		29,740	
Short-term finance liabilities		507		525	
O ong-term borrowing		321,383		315,383	
📩 ng-term finance liabilities		17,506		16,981	
Total Financial Liabilities		459,145		438,599	

* For the purpose of fair value comparison accrued interest in relation to long term PWLB & LOBO/money market loans has been included in the long term balance sheet total

**The fair value of short-term financial liabilities including trade payables is assumed to approximate to the carrying amount.

The fair value of financial liabilities held at amortised cost is higher than their balance sheet carrying amount because the authority's portfolio of loans includes a number of loans where the interest rate payable is higher than the current rates available for similar loans as at the Balance Sheet date Similarly the discount rate implied in the service concession arrangement and finance leases is higher than the rates available for new borrowing at the Balance Sheet date

Financial Assets	Fair	Balance Sheet At 31 March 2019	Fair Value At 31 March 2019	Balance Sheet At 31 March 2020	Fair Value At 31 March 2020
	Value				
	Level	£'000	£'000	£'000	£'000
Financial assets held at fair value:					
Money market funds	1	39,544	39,544	35,968	35,968
Bond, equity and property funds	1	101,006	101,006	89,975	89,975
Financial assets held at amortised cost:					
Long-term loans to local authorities*	2	40,172	44,336	54,210	54,568
Long-term debtors	3	2,625	2,625	2,352	2,352
Total		183,347	187,511	182,505	182,863
Assets for which fair value is not disclosed **		295,723		326,859	
Total Financial Assets		479,069		509,364	
Recorded on balance sheet as:					
+png-term debtors		2,625		2,352	
D ong-term investments		40,000		54,000	
o hort-term debtors		41,298		60,737	
Short-term investments		360,840		359,377	
Cash and cash equivalents		34,307		32,897	
Total Financial Assets		479,069		509,364	

* For the purpose of fair value comparison accrued interest on long term investments has been classified as long term in the balance sheet total.

**The fair value of short-term financial assets including trade receivables is assumed to approximate to the carrying amount.

The fair value of financial assets held at amortised cost is higher than their balance sheet carrying amount because the interest rate on similar investments is now lower than that obtained when the investment was originally made.

35. Long Term Debtors

An analysis of long term debtors is set out as follows:

	At 31 March At 31 March		
	2019 £'000	2020 £'000	
Key Worker Loans	226	226	
Car Loans to Employees	22	22	
Chronically Sick and Disabled Persons Act			
loans	1,849	1,849	
Children's Act: Loans to foster carers	499	383	
Other	28	-129	
	2,625	2,352	
Capital Prepayment Account	4,116	4,634	
Total	6,741	6,986	
Total O O O			

Key Worker loans, Chronically Sick & Disabled Persons Act loans and Children's Act loans to foster carers are soft loans in that they are contracted at interest rates below market rates (zero in most cases).

The Capital Prepayment Account holds prepayments for lifecycle replacement costs relating to the service concession arrangement. As lifecycle replacements actually take place the value of the works is transferred to Property, Plant and Equipment (£0.372m was transferred in 2019/20). For one property that the County Council has control over the residual interest but not control over the services (and therefore does not meet the tests of a service concession arrangement), the account also holds an amount for the excess of the expected fair value of the property at the end of the arrangement over the amount the County Council is required to pay upon reversion. This is built up from payments made by the County Council over the life of the arrangement.

36. Debtors

Amounts falling due to the County Council in less than a year are set out as follows:

	At 31 March 2019 £'000	At 31 March 2020 £'000
Government Departments	8,998	8,251
Other Local Authorities	17,973	16,496
Health Authorities	10,738	7,752
Payments in Advance	5,574	5,303
Bodies external to general government		
(i.e. all other bodies)	41,192	48,057
	84,474	85,859
Less Impairment Allowance Account	-12,969	-13,315
Total	71,506	72,544

Under the arrangements for accounting for financial instruments, all financial assets are assessed for impairment. The Code permits the reduction in the carrying amount of financial assets to be held within an allowance account rather than adjusting the value of the financial asset directly. The movement in the debtor impairment allowance account is as follows:

Impairment Allowance	2018/19	2019/20
	£'000	£'000
Brought Forward	-11,915	-12,969
Transition to IFRS 9	-207	0
Balance at 1 April	-12,123	-12,969
Decrease in allowance	253	0
Increase in allowance	-1,099	-346
Balance at 31 March	-12,969	-13,315

37. Cash and Cash Equivalents

Cash and cash equivalents comprises the amount of cash balances held at the bank and in County Council establishments (excluding monies held on behalf of third parties), balances held in call accounts and monies held in Money Market Funds.

An analysis of cash and cash equivalents held by the County Council shows:

	At 31 March 2019 £'000	At 31 March 2020 £'000
Call Accounts	-5,238 299	-3,071 10,550
ooney Market Funds Total	39,246 34,307	25,419 32,897

38. Risks arising from financial instruments

The County Council's activities expose it to a variety of financial risks:

- Credit risk the possibility of financial loss stemming from other parties no longer being able to make payments or meet contractual obligations to the County Council
- Liquidity risk the possibility that the County Council might not have funds available to meet its commitments to make payments when they fall due
- Market risk the possibility that the County Council may suffer a financial loss as a result of changes in such measures as interest rates and movements in financial markets

The County Council's risk management of financial instruments is carried out by the Treasury Management Team, under policies approved by full Council in the Treasury Management Strategy and Annual Investment Strategy.

The Treasury Management Strategy sets out the approach to managing any borrowings the County Council may be required to undertake to meet the needs of the capital programme.

The Annual Investment Strategy sets out the County Council's policies for managing its investments and for giving priority to the security and liquidity of those investments, including the treasury limits in force to limit the treasury risk and activities of the County Council.

Credit Risk

Credit risk arises from deposits with banks and financial institutions, as well as credit exposure to the County Council's debtors. Deposits are restricted to institutions that meet the County Council's minimum credit rating criteria. Deposits are not made to banks or building societies with a FITCH short-term credit rating below F1, long-term rating below BBB-, unless there are other exceptional circumstances including Government ownership or Government guarantee.

Longer-term deposits of 1 year or more are restricted to the higher rated institutions with a minimum short-term FITCH rating of F1+, long-term rating AA-, or other Government bodies (e.g. other Local Authorities).

No credit loss allowance is recognised for investments in MMFs and pooled funds as these funds are held at market value.

Loss allowances on trade and lease receivables have been calculated by reference to the Council's historic experience of default. At the balance sheet date, the Council considered that there are no factors which indicate that the future expected loss will be materially different to the historic rate. Receivables are determined to have suffered a significant increase in credit risk where they are 90 or more days past due for Corporate debtors and 120 or more days past due for Adult Social Care debtors.

Receivables are collectively assessed for credit risk in the following groupings:

		At 1 A	pril 2019	At 31 Marach 2020		
Page 7	Allowance set aside based on historic rate	Gross Receivabl e £000	Loss allowance £000	Gross Receivable £000	Loss allowance £000	
Comorate Debtors:						
Trade receivables under						
£10k after 120 days	60%	280	148	296	145	
		280	148	296	145	
Adult Social Care debtors						
Debtors with an account	50% of total					
balance under £20k after	customer					
6 months	balance	1,516	898	2,016	1,121	
		1,516	898	2,016	1,121	
Total		1,796	1,046	2,312	1,266	

The following receivables are individually assessed for impairment:

The following receivables are	At 1 Ap	r il 2019	At 31 Marach 2020		
individually assessed for impairment:	Gross Receivable £000	Loss allowance £000	Gross Receivable £000	Loss allowance £000	
Corporate Debtors:					
Individuals and sole traders - all debts over £10k after 120 days	262	258	279	138	
Organisations - all debts over £10k after 120 days	1,576	297	764	543	
-	1,838	555	1,043	681	
Adult Social Care debtors: Adult social care debtors with an account balance over £20k after 6					
months	2,258	1,714	2,628	1,713	
	2,258	1,714	2,628	1,713	
Total	4,096	2,269	3,671	2,394	

The next table summarises the nominal value (excluding accrued interest) of the Council's investment portfolio at 31 March 2020, and confirms that all investments were made in line with the Council's approved credit rating criteria at the time of placing the investment. The table includes money market funds and call accounts classed as cash & cash equivalents at 31 March 2020.

	Counterparty	Credit Rating	Credit Rating		Ba	lance Investe	d as at 31 Mar	ch 2020		Total
		Criteria Met When Investment Placed?	Criteria Met on 31 March 2019?	Up to 1 month	≥ 1 month and < 3 months	≥ 3 months and < 6 months	≥ 6 months and < 12 months	≥ 12 months and < 24 months	≥ 24 months and < 36 months	
		YES / NO	YES / NO	£000	£000	£000	£000	£000	£000	£000
Bai	ıks									
	UK	Yes	Yes		5,000	0				5,000
Bai	nks non-UK									
age	Australia	Yes	Yes	5,000	0					5,000
	Netherlands	Yes	Yes							0
80	Singapore	Yes	Yes							0
Tot	al Banks			5,000	5,000	0	0	0	0	10,000
	al Authorities and ice Authorities	Yes	Yes	37,000	63,000	70,000	73,500	39,000	15,000	297,500
Not	ice Accounts			14,800						14,800
Bor	nd Funds	Yes	Yes	65,536						65,536
Pro	perty Funds	Yes	Yes	24,438						24,438
Мо	ney Market Funds	Yes	Yes	25,419						25,419
Cal	l Accounts	Yes	Yes	10,550						10,550
Tot	al			182,743	68,000	70,000	73,500	39,000	15,000	448,243

Notes to the Core Financial Statements

The above analysis shows that all deposits outstanding as at 31 March 2020 met the County Council's credit rating criteria at that date.

Within the £72.579m short-term debtors included in financial assets at amortised cost, £31.882m were past due at 31 March 2020 (£26.770m at 31 March 2019). The past due amount can be analysed by age as follows:

Aged Debtors	At 31 March	At 31 March
	2019	2020
	£000	£000
Less than 1 month	13,101	16,080
Between 1 and 3 months	2,758	3,433
Between 3 and 6 months	2,222	2,765
Between 6 month and 1 year	2,775	2,321
Between 1 and 3 years	3,973	4,936
Oxer 3 years	1,943	2,346
Togal	26,770	31,882

ω

Northe of these past-due short-term debtors have been individually impaired. An impairment allowance of £3.661m has been provided for past due debtors that are financial instruments based on past and current experience (£3.314m at 31 March 2019). This is the County Council's estimate of maximum exposure to uncollectability. £3.115m of the debtor impairment allowance is based on collective assessments of debtors with similar characteristics. Individual impairment allowances have been provided for monies owed from a home support provider that went into liquidation (£0.288m), overpaid allowances to foster carers (£0.117m) and for overdue library fines (£0.134m). Debt collection rates have stabilised following the initial period of transition to the new arrangements with the Hampshire County Council Integrated Business Centre, however the current estimate of uncollectability remains higher than the average for the previous 5 years. The past due debtors analysis and impairment allowance quoted above exclude those for statutory debtors as these are not considered to be financial instruments.

The key worker, CSDP Act and Children's Act loans are secured on property. Details of this collateral are provided in Note 33.

Liquidity Risk

As the County Council has access to borrowings from the Public Works Loans Board, there is no significant risk that it will be unable to raise finance to meet its commitments under financial instruments. Instead, the risk is that the County Council may be bound to replenish a significant proportion of its borrowings at a time of unfavourable interest rates. The strategy is to spread the maturity dates of fixed debt so that a significant proportion of the portfolio does not mature in any one year.

The maturity analysis of borrowing and financial liabilities is as follows:

Amount	Amount at 31 March 2020					
at 31 March 2019	Fixed Rate	Variable Rate	Other Finance Liabilities	Total		
£000	£000	£000	£000	£000		
27,566 Less than 1 year Between 1 and 2	8,827	20,913	525	30,265		
11,525 years Between 2 and 5	12,000	5,000	591	17,591		
52,985 years Between 5 and	22,000	20,000	2,230	44,230		
97,997 10 years More than 10	95,383	0	14,161	109,544		
176,383 years	161,000	0	0	161,000		
366,456	299,209	45,913	17,506	362,630		

All trade and other payables are due to be paid in less than one year.

Market Risk

The County Council is exposed to risk in terms of its exposure to interest rate movements on its borrowings and investments. Movements in interest rates have a complex impact on the County Council. For instance, a rise in interest rates would have the following effects:

- Borrowings at variable rates the interest expense charged to the • Surplus or Deficit on the Provision of Services will rise
- Borrowings at fixed rates the fair value of the long-term borrowings will . fall
- Investments at variable rates the variation in the interest income • Investments at fixed rates - the fair value of the long-term assets will fall credited to the Surplus or Deficit on the Provision of Services will be

The County Council has a number of strategies for managing interest rate risk. For example, use of Lender's Option Borrowers Option (LOBO) loans is restricted to 20% of the debt portfolio.

In response to the current low interest rate environment, the Council sets fixed and variable rate interest rate exposure limits through its Treasury Management Strategy. These are designed to ensure that the Authority is not exposed to interest rate rises which could adversely impact on the revenue budget.

The Treasury Management Strategy Team regularly review the debt and investment portfolios and the impact of interest rate changes on the annual budget.

If the return on investments had been 1% higher, with all other variables held constant, the financial effect would be as follows:

If the return on investments had been 1% higher, with all other variables held constant, the financial effect would be as follows:

2018/19	£,000	2019/20	£'000
	0 Increase in interest payable on new borrowings		0
	0 Increase in interest receivable on variable and structured investments		0
	-846 Increase in interest receivable on new fixed rate investments		-1,073
	-1,304 Increase in the gain arising from the revaluation of available for sale assets		-1,632
	-2,150 Impact on CIES		-2,705

If the return on investments had been 1% lower, with all other variables held constant, the financial effect would be as follows:

2018/19 £,000	2019/20 £'000
0 Decrease in interest payable on new borrowings	0
0 Decrease in interest receivable on variable and structured investments	0
816 Decrease in interest receivable on new fixed rate investments	981
1,304 Decrease in the gain arising from the revaluation of available for sale assets	1,632
2,120 Impact on CIES	2,613

Where prevailing rates were below 1% for new debt or investments, zero return has been assumed where a reduction in interest rates by 1% would imply a negative return. Negative return is applicable to available for sale assets.

Price Risk

The County Council does not generally invest in equity shares but does have investments in externally managed pooled funds which may invest in instruments sensitive to price movements. The fund managers monitor price fluctuations and have strategies for limiting the impact of adverse price movements of underlying investments within the pooled funds.

The Council's investment in a pooled property fund is subject to the risk of falling commercial property prices. A 5% fall in commercial property prices at **3** Ist March 2020 would result in a £1.2m (2019: £1.3m) charge to the Subplus or Deficit on the Provision of Services which is then transferred to the Pooled Investment Funds Adjustment Account.

B The Council's investment in pooled equity funds is subject to the risk of falling share prices. A 5% fall in share prices at 31st March 2020 would result in a £3.3m (2019: £3.8m) charge to the Surplus or Deficit on the Provision of Services which is then transferred to the Pooled Investment Funds Adjustment Account.

This risk is limited by the Council's maximum exposure to pooled funds of 50% of the total investment portfolio.

Foreign Exchange Risk

The council's deposits and debt instruments are denominated in sterling

39. Creditors

A breakdown of the items within the creditors category on the Balance Sheet is given in the following table:

	At 31 March 2019 £'000	At 31 March 2020 £'000
Receipts in Advance		
Government Departments	2,053	2,359
Other Local Authorities	1,244	1,121
Health Authorities	368	44
Bodies external to general government		
(i.e. all other bodies)	5,808	5,325
· · · ·	9,474	8,849
Creditors		
Government Departments	8,433	7,277
Other Local Authorities	5,200	3,357
Health Authorities	4,105	2,650
Bodies external to general government		
(i.e. all other bodies)	93,746	69,483
	111,484	82,768
Short Term Creditors and RIA Long Term Receipts in Advance	120,958 9,769	91,617 13,348
Total	130,726	104,965

Long Term Receipts in Advance relate to contributions received which have conditions attached to them that are not expected to be satisfied within the next 12 months.

40. Provision

A breakdown of the items within the Provisions category on the Balance Sheet is set out below, analysed between those due within 1 year and those due after 1 year, together with the movements for the year is as follows:

	Balance at 31 March 2019	Reclassification between short and long term	Additional provisions made in 2019/20	Amounts used in 2019/20	Unused amounts reversed in 2019/20	Balance at 31 March 2020
	£,000	£'000	£,000	£,000	£'000	£'000
Provision due within 1 year						
Insurance	851	1,513	1,554	-819	-1,767	1,332
Redundancy	0	0	0	0	0	0
MMI Scheme of Arrangement	1	0	14	-15	0	0
Business Rates	4,316	0	0	0	0	4,316
Other	51	0	500	-51	0	500
	5,219	1,513	2,068	-885	-1,767	6,148
Provision due after 1 year						
Insugance	3,563	-1,513	1,506	-243	-290	3,023
	3,563	-1,513	1,506	-243	-290	3,023
Total	8,782	0	3,574	-1,128	-2,057	9,171

	Balance at 31 March 2018	Reclassification between short and long term	Additional provisions made in 2018/19	Amounts used in 2018/19	Unused amounts reversed in 2018/19	Balance at 31 March 2019
	£'000	£,000	£'000	£,000	£'000	£'000
Provision due within 1 year						
Insurance	847	2,579	924	-619	-2,880	851
Redundancy	14	0	0	-14	0	0
MMI Scheme of Arrangement	54	0	34	-16	-71	1
Business Rates	3,537	0	4,316	0	-3,537	4,316
Joint Use	0	0	51	0	0	51
	4,452	2,579	5,325	-649	-6,487	5,219
Provision due after 1 year						
Insurance	4,772	-2,579	2,107	-490	-249	3,563
	4,772	-2,579	2,107	-490	-249	3,563
Total	9,224	0	7,432	-1,138	-6,736	8,782

Details of the provisions held at 31 March 2020 are as follows:

- Insurance claims are managed by the County Council's Insurance Team, working with external insurers and legal advisors to achieve a satisfactory outcome. The time required to settle these claims will depend upon the complexity of each case and the approach adopted by each claimant but the expectation is that these cases will be settled within 18 months to two years. In a small number of cases where the final liability is dependent on a long term medical prognosis, the claim may take longer to settle to ensure all the medical facts are known.
- The County Council has claims outstanding with Municipal Mutual Insurance Plc. (MMI). In November 2012 the directors of MMI triggered a process to wind up the business. This means the County Council may have to repay all or part of the insurance claims settled since the company ceased to trade, as well as fund any outstanding claims. A levy of 15% has been paid since 2012, and this was increased to 25% in 2016. A provision of £0.001m has been allocated as per the actuary's report of April 2020 and adjustment for updated outstanding claims figures.
- Under the Business Rates Retention Scheme the County Council is required to account for its share of the billing authorities' provision for appeals on business rates valuations.

41. Deferred Income

The deferred income balance of £6.048m at 31 March 2020 (£7.433m at 31 March 2019) relates to lease premiums received under the service concession arrangement with Oxfordshire Care Partnership and in relation to two other leases, which are being released to the Comprehensive Income and Expenditure Statement over the lives of the arrangements.

42. Capital Grants Receipts in Advance

The balance on this account represents capital grants and contributions which have been received but not yet recognised as income as they have conditions attached to them that require the monies to be returned to the provider if not used for the purposes specified. The movement on the account in 2019/20, split between short term and long term is as follows:

2018/19		3/19			2019	9/20		
Capita	l Grants	Developer Contributions	Other Contributions	Total	Capital Grants	Developer Contributions	Other Contributions	Total
£'	000	£'000	£'000	£'000	£'000	£'000	£'000	£'000
				Short Term:				
	11,674	18,364	0	30,038 Balance as at 1 April	12,151	25,389	164	37,704
P	4,522	1,173	164	5,859 Received/refunded during the year	21,031	920	0	21,950
Page				Transferred to the Comprehensive				
Je				Income and Expenditure Statement				
86	-4,044	-10,852	0	-14,896 during the year	-6,763	-24,319	-90	-31,171
0)	0	16,704	0	16,704 Transfer between short and long term	0	0	0	0
	12,152	25,389	164	37,704 Balance at 31 March	26,419	1,990	74	28,483
				Long Term:				
	0	73,537	65	73,602 Balance as at 1 April	0	92,469	65	92,534
	0	35,108	0	35,108 Received/refunded during the year	800	38,308	0	39,108
				Transferred to the Comprehensive				
				Income and Expenditure Statement				
	0	528	0	528 during the year	0	669	0	669
	0	-16,704	0	-16,704 Transfer between short and long term	0	0	0	0
	0	92,469	65	92,534 Balance at 31 March	800	131,446	65	132,311
	12,152	117,858	229	130,239 Total Balance at 31 March	27,219	133,437	139	160,795

43. County Fund Balance

The balance on the County Fund at 31 March 2020 was £24.154m (£27.971m at 31 March 2019) as shown in the Movement in Reserves Statement on page 16.

44. Earmarked Reserves

	Balance at 1 April 2018 £'000	In year movement 2018/19 £'000	Balance at 31 March 2019 £'000	In year movement 2019/20 £'000	Balance at 31 March 2020 £'000
School Reserves Vehicle and Equipment	15,177	2,132	17,309	-2,744	14,565
Reserve	2,760	142	2,901	-30	2,871
Revenue Grants and					
Contribution Reserve*	13,539	1,168	14,707	6,709	21,414
Googernment Initiatives	587	737	1,324	-518	806
Traing Accounts	658	-334	325	217	542
Council Elections	158	170	328	203	531
Parthership Reserves	654	2,004	2,659	344	3,003
On Street Car Parking	2,311	-314	1,997	13	2,010
Transformation Reserve Demographic Risk	2,482	711	3,193	-59	3,134
Reserve	0	0	0	3,000	3,000
Youth Provision Reserve Budget Prioritisation	0	0	0	1,000	1,000
Reserve	16,966	-12,077	4,889	-1,445	3,444
Insurance Reserve	8,515	2,132	10,647	745	11,392
Business Rates Reserve	150	405	555	494	1,049
Capital Reserve Budget Equalisation	31,316	-129	31,188	2,366	33,554
Reserve	1,293	-1,013	280	-280	0
Redundancy Reserve	0	0	0	548	548
Total Earmarked Reserv	, i i i i i i i i i i i i i i i i i i i	-4,266	92,300	10,563	102,863
*Includes DSG High Needs	0	0	0	-11,222	-11,222

The purposes of the earmarked reserves are as follows:-

School Reserves

In accordance with the Education Reform Act 1988, the scheme of Local Management of Schools provides for the carry forward of individual school surpluses and deficits. These reserves are committed to be spent on schools.

The following table provides an analysis of school surplus and deficits:

	Balance at 31	March 2019	Balance at 31	March 2020
Να	o. of schools	Balance £'000	No. of schools	Balance £'000
Primary Schools				
Schools in surplus	134	11,502	120	8,947
Schools in deficit	10	-358	16	-565
Secondary Schools				
Schools in surplus	0	0	0	0
Schools in deficit	1	-1,438	1	-1,527
Special Schools				
Schools in surplus	8	1,193	7	1,217
Schools in deficit	1	-112	0	0
Sub-Total Revenue	154	10,787	144	8,073
Closed schools and schools conting	gency	6,376		6,404
Schools Forum & miscellaneous ac	tivities	146		89
Total	154	17,309	144	14,565

Vehicle and Equipment Reserve

This reserve is to fund future replacements of vehicles and equipment.

Grants and Contributions Reserve

This reserve has been set up to hold the net overspent or underspent grants and contributions committed to be spent or recovered in future years. -£8.140m of the balance at 31 March 2020 relates to the Dedicated Schools Grant.

Government Initiatives Reserve

This reserve is used to hold underspends on budgets funded by unringfenced grants held that relate to specific agreed outcomes or the implementation of Government initiatives.

Trading Accounts

The reserve holds funds relating to traded activities to help manage in estimate in the second secon

Council Elections Reserve

This reserve has been established to meet the cost of County Council Elections.

Partnership Reserves

This reserve holds funds relating to partnership arrangements.

On-Street Car Parking Reserve

This surplus has arisen under the operation of the Road Traffic Regulation Act 1984 (Section 55). The purposes for which these monies can be used are defined by statute.

Insurance Reserve

This reserve covers the County Council for insurance claims that, based on the previous experience of the County Council, are likely to be received, as well as a number of insurance related issues.

An independent actuary, Arthur J Gallagher, carries out a full valuation of the County Council's employers and public liability, motor, property and personal accident liability every three years using generally accepted actuarial methods. Interim valuations take place annually in between. The last full valuation was completed as at 31 March 2020.

The actuaries projected the standard claims arising in future years in respect of the period up to 31 March 2020 at £1.476m. In addition to these claims the actuaries have also highlighted an amount in respect of Municipal Mutual Insurance Plc (MMI) clawback and non-standard claims (for example exceptional and latent claims) which in total has been assessed at £2.116m. The sum of £0.523m has been included in the reserves to cover MMI clawback noted as a contingent liability.

	At 31 March 2019 £'000	At 31 March 2020 £'000
Standard claims likely to be received as at 31 March Additional IBNR/Latent claims as assessed by	1,881	1,476
Actuarial review	1,786	2,116
MMI clawback as assessed by actuarial review	519	523
Risk management	6,461	7,305
Total	10,647	11,420

Business Rates Reserve

This reserve is being used to smooth out any volatility in the business rates collected by the District Councils on behalf of the County Council.

Capital Reserve

This reserve has been established for the purpose of financing capital expenditure in future years.

Budget Equalisation Reserve

This reserve is used to manage the cash flow implications of variations to the Medium Term Financial Plan.

Budget Prioritisation Reserve

This reserve is to help support the implementation of directorate business strategies and the Medium Term Financial Plan.

Transformation Reserve

This reserve is to fund the Council's transformation programme.

ບ ອ 45 Usable Capital Receipts

89	2018/19 £'000	2019/20 £'000
Balance at 1 April	22,580	23,461
Net receipts from sale of assets	754	516
Net receipts from repayment of loans	127	168
Receipts applied to finance capital expenditure	0	0
Balance at 31 March	23,461	24,145

This reserve has been established for the purpose of financing capital expenditure in future years. Unutilised capital receipts at 31 March 2020 have been earmarked for future schemes.

An analysis of the net capital receipts from the sale of assets is set out in the following table:

Net Capital Receipts from the sale of assets	2018/19 £'000	2019/20 £'000
Other receipts from the sale of assets under £500,000	754	516
Total	754	516

46. Capital Grants and Contributions Unapplied

The balance on this account represents grants and contributions which have been recognised as income in the Comprehensive Income and Expenditure Statement but not yet applied to finance capital expenditure.

	2018/19 £'000	2019/20 £'000
Balance at 1 April	48,070	81,120
Applied during the year	-4,479	-4,604
Recognised as income but not applied during the year	37,528	11,076
Balance at 31 March	81,120	87,591

47. Unusable Reserves

A breakdown of reserves within the unusable reserves category on the Balance Sheet is set out in the following table.

Unusable Reserves	31 March 2019 £'000	31 March 2020 £'000
Pooled Fund Adjustment		
Account	986	-10,286
Pensions Reserve	-1,113,706	-819,766
Revaluation Reserve	191,878	252,498
Capital Adjustments		
Account	577,839	630,236
Renancial Instruments		
djustment Account	-238	-236
Collection Fund		
😹 justment Account	7,976	7,976
Accumulated Absences		
Account	-2,904	-2,775
Total	-338,168	57,648

Movements on the Pensions Reserve are set out in Note 18.

48. Pooled Funds Adjustment Account

The Financial Instruments Revaluation Reserve holds gains /losses arising from the movement in fair value of assets held within the Fair Value through Other Comprehensive Income assets category.

2018/19 £'000		2019/20 £'000
0	Balance at 1 April	986
3,005	Transition to IFRS 9 - transfer to Pooled Funds Adjustment Account Transition to IFRS 9 - accumulated gains transferred to CIES	0
749	Increase in value of assets held at Fair Value through Profit and Loss	0
-448	Decrease in value of assets held at Fair Value through Profit and Loss	-11,263
-2,320	Amounts transferred to the General Fund on disposal	-8
986	Balance at 31 March	-10,286

49. Revaluation Reserve

The Revaluation Reserve contains the gains made by the County Council arising from increases in the value of Property, Plant and Equipment. The balance is reduced when assets with accumulated gains are revalued downwards or impaired, consumed through depreciation or disposed. The Reserve contains only revaluation gains accumulated since 1 April 2007, when the Reserve was created. Accumulated gains arising before that date are consolidated into the balance on the Capital Adjustment Account

2018/19		Revaluation Reserve		9/20
£'000	£'000		£'000	£'000
	189,036	6 Balance as at 1 April		191,878
16,789		Revaluation of assets	63,023	
-651		Impairment of assets	-750	
		Write back of accumulated depreciation on		
∇_{261}		revaluations	11,135	
Dr Dr		Write back of accumulated impairment on		
Page 189		revaluations	1,400	
9		Surplus or deficit on revaluation of non current		
_		assets not posted to the Surplus or Deficit on the		
	16,589	Provision of Services		74,807
		Difference between fair value depreciation and		
-3,455		historical cost depreciation	-4,691	
-10,292		Accumulated gains on assets sold or scrapped	-9,497	
		Amounts written off to the Capital Adjustment		
	-13,747	/ Account		-14,187
	191,878	3 Total Balance at 31 March		252,498

50. Capital Adjustment Account

The Capital Adjustment Account absorbs the timing differences between accounting for the consumption of non-current assets and for financing the acquisition, construction or enhancement of those assets under statutory provisions. The account is debited with the cost of acquisition, construction or enhancement as depreciation, impairment losses and amortisations are charged to the Comprehensive Income and Expenditure Statement (with reconciling postings from the Revaluation Reserve to convert fair value figures to a historical cost basis). The account is credited with the amounts set aside by the County Council as finance for the costs of acquisition, construction or enhancement. The account also contains revaluation gains accumulated on Property, Plant and Equipment before 1 April 2007, the date the Revaluation Reserve was created to hold such gains.

2018	3/19	Capital Adjustment Account	2019	/20
£'000	£'000		£'000	£'000
	600,267	7 Balance as at 1 April		577,839
		Reversal of Items relating to capital		
		expediture debited or credited to the		
		Comprehensive Income and Expenditure		
		Statement (CIES):		
		Charges for depreciation for non-current		
-30,903		assets	-32,830	
		Charges for imairment for non-current		
-64		assets	-12	
		Revaluation losses / subsequent gains on		
953		Property, Plant and Equipment	14,470	
-207		Amortisation of Intangible Assets	-207	
		Revenue Expenditure funded from		
-53,061		capital under statute	-22,422	
		Amounts of non-current assets written		
		off on disposal or sale as part of the gain/		
-67,238		loss on derecognition	-35,256	
		Removal of finance liability on		
		derecognition of assets held under		
19		finance leases	0	
	-150,501	L		-76,255

	Adjusting amounts written out of the Revalution Reserve: Difference between fair value		
3,455	depreciation and historical cost depreciation Accumulated gains on assets sold or	4,691	
10,292	scrapped 13,747	9,497	14,187
	Capital Financing applied in year:		
	Use of the Capital Receipts Reserve to		
0	finance new capital expenditure	0	
	Capital grants and contributions credited		
00.007	to the CIES that have been applied to	100 550	
96,687	capital financing	100,552	
	Application of grants to capital financing from the Capital Grants Unapplied		
4,143	account	4,422	
	Reversal of grants and contributions		
Page ⁰ 92	applied in previous years	0	
ЭĞ	Statutory provision for the financing of		
ge	capital investment charged against the		
0,220	County Fund balance	10,273	
N N	Capital expenditure charged against the		
1,400	County Fund balance	614	
	Reversal of revenue applied to capital		
0	financing in previous years	-34	
	112,450		115,827
	Movements in the market value of		
	Investment Properties debited or credited		
	2,200 to the CIES		-1,194
	Amounts of Investment Properties written		
	off on disposal or sale as part of the		
	-197 gain/loss on derecognition		0
	Revaluation losses / subsequent gains on		
	0 Assets held for Sale		0
	0 Impairment Losses on Assets held for Sale		0
	Accumulated gains on Assets held for Sale		
	0 or scrapped		0
	Amounts of Assets held for Sale written off		
	on disposal or sale as part of the gain/loss		
	0 on derecognition		0
	Repayment of loans treated as capital		
	-127 receipts		-168
	577,839 Total Balance at 31 March		630,236

51. Collection Fund Adjustment

The account holds the difference between the accrued Council Tax income and accrued Business Rates income included in the Comprehensive Income and Expenditure Statement (CIES) and the amount required by regulations to be credited to the County Fund. The movement on the account is as follows:

Due to COVID-19, district councils have until 31 July 2020 to provide the business rates information to the County Council. Note 51 will be updated with this information in the audited Statement of Accounts.

Collection Fund Adjustment Account	2018/19 £'000	2019/20 £'000
Balance as at 1 April	5,860	7,976
Decrease in Council Tax and Business Rate		
surpluses/increases in deficits	-727	350
Increases in Council Tax and Business Rate		
surpluses/reductions in deficits	2,844	-8,327
Amount by which Council Tax and Business Rate income credited to the CIES is different from the income for the year calculated in accordance with		
statutory requirements	2,116	-7,976
Balance as at 31 March	7,976	0

52. Accumulated Absences Account

The Accumulated Absences Account absorbs the differences that would otherwise arise on the County Fund balance from accruing for compensated absences earned but not taken in the year. Statutory provisions require that the impact on the County Fund balance is neutralised by transfers to or from the account.

The balance at 31 March 2020 relates to teachers' accumulated holiday pay, no accruals have been made for non-teaching staff in 2019/20 as the amounts involved are not considered to be material to the accounts.

Accumulated Absences Account	2018/19 £'000	2019/20 £'000
Balance as at 1 April	3,119	2,904
D Bettlement or cancellation of previous year's accrual	-3,119	-2,904
Amount accrued at the end of the current year	2,904	2,775
Compound by which officer remuneration charged to the Comprehensive Income and Expenditure Statement differs from remuneration chargeable in		
the year under statute	-215	-128
Balance as at 31 March	2,904	2,775

53. Cash Flow Statement - Operating Activities

The cash flows for operating activities include the following interest related items in addition to operating costs:

2018/19 £'000	Operating Activities	2019/20 £'000
15,778	Interest paid	16,828
-3,398	Interest received	-6,496

The table below provides a breakdown of the non-cash movements within operating activities summarised in the Cash Flow Statement:

Non-cash Movements	2018/19 £'000	2019/20 £'000
Depreciation/amortisation of fixed assets	-31,110	-33,037
Impairment charges/revaluation losses (-)		
Gains (+)	888	14,459
Retirement benefit adjustments	-76,303	-60,204
Debt write-offs and Impairment		
allowances	-911	-503
Other financial instrument adjustments	2	2
Provisions set aside in the year	3,474	2,671
Deferred income released	926	1,385
Movement in value of investment		
properties	2,200	-1,194
Carrying amount of non-current asset sold	-67,416	-35,256
Transfers from Capital Grants Receipts in		
Advance	14,368	30,502
Previous years' capitalised spend written-		
off	0	0
Donated assets	0	0
Other non cash adjustment	644	203
Increase/decrease(-) in inventories	0	0
Increase/decrease(-) in debtors	-2,242	10,492
Increase(-)/decrease in creditors	-14,221	27,079
Total adjustments for non-cash		
movements	-169,701	-43,401

54. Cash Flow Statement - Investing Activities

The following table provides a breakdown of the items within the Investing Activities line of the Cash Flow Statement.

Investing Activities	2018/19 £000	2019/20 £000
Purchase of property, plant and equipment,		
investment property and intangible assets	34,463	87,119
Purchase of short-term and long-term		
investments	430,962	409,737
Other payments for investing activities	899	962
Proceeds from the sale of property, plant and		
eq <u>ui</u> pment, investment property and		
intengible assets	-854	-589
C 🛱 ital grants	-181,856	-125,713
Proceeds from short-term and long-term		
in ve stments	-370,639	-411,500
Other receipts from investing activities	-144	-345
Total adjustments for investing activities	-87,169	-40,330

55. Cash Flow Statement – Financing Activities

A breakdown of the items within the Financing Activities line in the Cash Flow Statement is as follows:

Financing Activities	2018/19 £000	2019/20 £000
Cash receipts of short- and long-term borrowing	0	0
Other receipts from financing activities	0	0
Cash payments for the reduction of the		
outstanding liabilities relating to finance leases		
and on-balance sheet service concession		
arrangements	453	507
Repayments of short- and long-term borrowing	24,000	2,000
Other payments for financing activities	0	0
Total adjustments for financing activities	24,453	2,507

56. Contingent Liabilities

Nettlebed School Land

In 2006 children at Nettlebed School moved to a new school site and the old premises were sold. The Council used the sale proceeds of $\pm 1.355m$ to meet some of the costs of the new school ($\pm 2m$).

The land was originally given by the late Robert Fleming in 1914 and in 1928 to provide for the Primary School under the School Site's Act 1841. Mr Fleming died in the 1930s and his beneficiaries have brought a claim against the Council arguing that the money received from the sale of the School should go back to them on the basis that, under the act, the land had to be used for the statutory purpose of providing education and if it ceased to be used for that purpose it would revert to the estate of the person/trust who gave the land in the first place.

The Act does allow you to sell/exchange the land and use the money to buy another school and in 2018 the High Court accepted that this could be viewed as one composite transaction and the land did not revert to Mr Fleming's family. However, the Court of Appeal held a different view. They say, when the children moved off site in 2006 then the land reverted to the beneficiaries.

The Council has lodged an appeal with the Supreme Court and the case has been listed for January 2021. If the appeal is not successful, the Council will need to pay the sale proceeds to the beneficiaries. As the income from the sale was recognised as a capital receipt, this will be funded from the Capital Receipts Unapplied Reserve and will reduce the funding available for the capital programme.

Municipal Mutual Insurance Plc

The County Council has claims outstanding with Municipal Mutual Insurance (New I) Plc. In November 2012 the directors of MMI triggered a process to wind up the business. This means the County Council may have to repay all or part of the insurance claims settled since the company ceased to trade, as well as fund any outstanding claims. The current levy of 25% has been paid against settled claims, therefore as at 30 September 2019 the Council has a potential liability of £3.532m remaining on previously settled claims, plus the value of any outstanding and future claims. On Actuarial advice a further 15% of the total known liability has been secured against future clawback over the longer term. A small short-term provision of £0.001m recognised at year end in 2018/19 is no longer required.

57. Events after the Reporting Period

The accounts were authorised for issue on 8 June 2020. Events taking place after this date are not reflected in the financial statements or notes. Where events taking place before this date provided information about conditions existing at 31 March 2020, the figures in the financial statements and notes have been adjusted in all material respects to reflect the impact of this information.

COVID-19

On 23 March 2020, the Prime Minister announced that to limit the spread of coronavirus he would be requiring people to stay at home as much as possible and limiting travel to essential journeys only. This meant that many businesses became unable to continue operating, and many employees of these businesses were 'furloughed' on 80% of their salary paid for by central government. The financial and social consequences of this are not yet fully understood, however it is anticipated that the condition will exist for the short to medium-term future, and that it will have a significant impact upon the UK and global economy.

As this condition did not exist at 31 March 2020, this is a non-adjusting event, and therefore no adjustments have been made to the amounts reported in this Statement of Accounts. At this time, only a limited estimate of the financial effect on the Council can be made but it is likely that the situation will have a material impact on the Council's financial position in future years.

Following a review of the Balance Sheet as at 31 March 2020, the following areas have been identified where asset or liability values are likely to be impacted materially by COVID-19:

- Property, plant and equipment and investment property It is likely that property assets held at current value and fair value will experience significant downwards revaluations. Valuations tend to be based upon the level of income generated by the property, either through rental income or provision of services (e.g. car park charges), and both of these are likely to be negatively impacted by the current situation.
- Pension fund liability The value of the liability is highly sensitive to the actuarial assumptions used in its calculation, as set out at Note 17. On 11 March 2020, the Bank of England lowered its base rate by 0.50% to 0.25%. The rate was then further reduced to 0.10% on 19 March 2020. Any corresponding decrease in the discount rate applied to the pension fund would result in a significant increase in the liability. Conversely, changes to mortality assumptions could result in a decrease in the liability.

At the present time, the level of uncertainty is such that it is not possible to retably quantify the impact on the above areas, although it should be noted that any such impacts will be reversed out of the General Fund through the Movement in Reserves Statement under statutory requirements, therefore will not affect the Council's usable reserves position.

58. Changes in accounting policy

Q

The County Council is required to disclose information relating to the impact of an accounting change on the financial statements as a result of the adoption by the Code of Practice on Local Authority Accounting in the United Kingdom 2020/21 (the Code).

CIPFA have delayed the publication of the 2020/21 Code of Practice on Local Authority Accounting until late June / early July 2020 due to changes made necessary as a consequence of the COVID-19 pandemic. This note will be updated in the audited accounts.

Prior period adjustments may arise as a result of a change in accounting policies or to correct a material error. Changes in accounting estimates are accounted for prospectively, ie in the current and future years affected by the change and do not give rise to a prior period adjustment.

Changes in accounting policies are only made when required by proper accounting practices or the change provides more reliable or relevant information about the effect of transactions, other events and conditions on the authority's financial position or financial performance. Where a change is made, it is applied retrospectively (unless stated otherwise) by adjusting opening balances and comparative amounts for the prior period as if the new policy had always been applied.

Material errors discovered in prior period figures are corrected retrospectively by amending opening balances and comparative amounts for the prior period.

59. Authorisation of the Accounts

The draft Statement of Accounts was authorised for issue by Lorna Baxter, Director of Finance on 8 June 2020.

These statements may be subject to amendment following the conclusion of the audit.

Fund Account			
	Notes	2019 £'000	2020 £'000
Contributions and Benefits			
Contributions Receivable	6	-93,726	-100,833
Transfers from Other Schemes	7	-9,949	-13,021
Other Income	8	-465	-149
Income Sub Total		-104,140	-114,003
Benefits Payable	9	88,195	89,257
Payments to and on Account of Leavers	10	10,655	7,330
ູ ຍັງ ບັ		98,850	96,587
Net (Additions)/Withdrawals From Dealings With Members		-5,290	-17,416
Management Expenses	11	11,030	12,433
Net (Additions)/Withdrawals From Dealings With Members Returns on Investments		5,740	-4,983
Investment Income	12	-32,698	-18,378
Commission Recapture		0	0
Profits and Losses on Disposal of Investments and Changes in Market Value of Investments	16a	-132,586	174,464
Less Taxes on Income	12	244	195
Net returns on Investments		-165,040	156,281
Net (Increase)/Decrease in the Net Assets Available for Benefits During the Year		-159,300	151,298
Opening Net Assets of the Scheme Closing Net Assets of the Scheme		2,355,350 2,514,650	2,514,650 2,363,352

Net Assets Statement			
	Notes	2019 £'000	2020 £'000
Investment Assets			
Bonds	16b	296,805	300,087
Equities	16b	360,807	86,211
Pooled Investments	16b	1,581,636	1,729,191
Pooled Property Investments	16b	172,306	161,843
Derivative Contracts	16c	1,111	3,092
Cash Deposits	16d	3,567	28,111
Other Investment Balances	16d	7,429	12,401
Long-Term Investment Assets	16b	840	840
Investment Liabilities			
Derivative Contracts	16c	-384	-6,166
Other Investment Balances	16d	-869	-13,785
Total Investments		2,423,248	2,301,825
Assets and Liabilities			
Current Assets Current Liabilities	17 18	91,324 -4,419	62,466 -3,189
Net Current Assets		86,905	59,277
Long-Term Assets	19	4,497	2,250
Net Assets of the scheme available fund benefits at year end	to	2,514,650	2,363,352

The Fund's financial statements do not take account of liabilities to pay pensions and other benefits after the period end. The actuarial present value of promised retirement benefits is disclosed at Note 26.

Note 1 – Description of the fund

This description of the Fund is a summary only. Further details are available in the Fund's 2019/20 Annual Report and in the underlying statutes.

General

The Oxfordshire County Council Pension Fund is part of the Local Government Pension Scheme which is a statutory, funded, defined benefit pension scheme. Oxfordshire County Council is the administering body for this pension fund. The scheme covers eligible employees and elected members of the County Council, District Councils within the county area and envelopees of other bodies eligible to join the Scheme.

The scheme is governed by the Public Service Pensions Act 2013 and is administered in accordance with the following secondary legislation:

- The Local Government Pension Scheme Regulations 2013 (as amended)
- The Local Government Pension Scheme (Transitional Provisions, Savings and Amendment) Regulations 2014 (as amended)
- The Local Government Pension Scheme (Management and Investment of Funds) Regulations 2016.

This defined benefit scheme provides benefits related to salary for its members. Pensions paid to retired employees, their dependants, and deferred benefits are subject to mandatory increases in accordance with annual pension increase legislation. The amount is determined by the Secretary of State.

Membership

The majority of fund employers are required to automatically enrol eligible jobholders into the LGPS under the government's auto-enrolment legislation, employees may then choose to opt-out of the scheme. Some employers will have the option of whether to auto-enrol eligible jobholders into the LGPS or another qualifying scheme.

Members are made up of three main groups. Firstly, the contributors - those who are still working and paying money into the Fund. Secondly, the pensioners - those who are in receipt of a pension and thirdly, by those who have left their employment with an entitlement to a deferred benefit on reaching pensionable age.

Organisations participating in the Oxfordshire County Council Pension Fund include:

- Scheduled Bodies Local authorities and similar bodies, such as academies, whose staff are automatically entitled to become members of the Fund.
- Admitted Bodies Organisations that participate in the Fund under an admission agreement between the Fund and the organisation. Admitted bodies include voluntary, charitable and similar bodies or private contractors undertaking a local authority function following outsourcing to the private sector.
- Admitted Bodies can be split in to two groups:
 - Community Admission Bodies these are typically employers that provide a public service on a not-for-profit basis and often have links to scheduled bodies already in the Fund. Housing Corporations fall under this category.
 - Transferee Admission Bodies these are bodies that provide a service or asset in connection with the exercise of a function of a scheme employer. Typically this will be when a service is transferred from a scheme employer and is to allow continuing membership for staff still involved in the delivery of the service transferred.

Full definitions are contained in The Local Government Pension Scheme (Administration) Regulations 2008.

The table below details the composition of the Fund's membership:

	As at 31 March 2019	As at 31 March 2020
Number of Contributory		
Employees in Scheme		
Oxfordshire County Council	8,529	8,290
Other Scheduled Bodies	11,156	11,675
Admitted Bodies	606	532
	20,291	20,497
Number of Pensioners and		
Dependants		
Oxfordshire County Council	9,095	9,279
Other Scheduled Bodies	5,710	6,008
Admitted Bodies	993	1,052
ge	15,798	16,339
Deferred Pensioners		
Oxfordshire County Council	16,114	16,061
Other Scheduled Bodies	9,993	10,568
Admitted Bodies	1,340	1,299
	27,447	27,928

Unprocessed leavers are included as Deferred Pensioners.

Five Resolution Bodies and twenty Admitted Bodies joined the scheme in 2019/20, with a further forty-seven Admitted Bodies having left the scheme. One Scheduled Body joined a multi-academy trust in 2019/20 with no net impact on membership numbers. In addition, a further Scheduled Body joined a neighbouring LGPS Fund. Overall the changes did not have a significant impact on the membership of the Fund. The Admitted Body employers that joined and left the Fund were mostly small school service contracts with low membership numbers.

Funding

The Oxfordshire County Council Pension Fund is financed by contributions from employees and employers, together with income earned from investments. The contribution from employees is prescribed by statute, and for the year ending 31 March 2020 rates ranged from 5.5% to 12.5% of pensionable pay.

Employers' contribution rates are set following the actuarial valuation, which takes place every three years. The latest actuarial valuation took place in 2019 and determined the contribution rates to take effect from 01 April 2020. Employer contribution rates currently range from 12.2% to 28.4% of pensionable pay.

Benefits

Prior to 1 April 2014, pension benefits under the LGPS were based on final pensionable pay and length of pensionable service as summarised below.

	Service Pre 1 April 2008	Service Post 31 March 2008
Pension	Each full-time year worked is	Each full-time year worked is
	worth 1/80 × final	worth 1/60 × final
	pensionable salary.	pensionable salary.
Lump	Automatic lump sum of 3 ×	No automatic lump sum.
Sum	pension.	Part of the annual pension
	In addition, part of the annual	can be exchanged for a one-
	pension can be exchanged for	off tax-free cash payment. A
	a one-off tax-free cash	lump sum of £12 is paid for
	payment. A lump sum of £12	each £1 of pension given up.
	is paid for each £1 of pension	
	given up.	

From 1 April 2014 the scheme became a career average scheme, where members accrue benefits based on their pensionable pay in any given year at an accrual rate of $1/49^{\text{th}}$. Accrued pension is indexed annually in line with

the Consumer Prices Index. The normal retirement age is linked to each individual member's State Pension Age.

There are a range of other benefits provided under the scheme including early retirement, disability pensions and death benefits. Scheme members are now also able to opt to pay 50% of the standard contributions in return for 50% of the pension benefit.

Note 2 - Basis of Preparation

The accounts have been prepared in accordance with the requirements of the Code of Practice on Local Authority Accounting in the United Kingdom 2019/20.

Regulation 5(2)(c) of the Pension Scheme (Management and Investment of Funds) Regulations 1998 (SI 1998 No 1831) prohibits administering authorities from crediting Additional Voluntary Contributions to the Pension Fund. In consequence Additional Voluntary Contributions are excluded from the Net Assets Statement and are disclosed separately in Note 23.

The accounts summarise the transactions of the Pension Fund and detail the net assets of the Fund. The accounts do not take account of the obligation to pay future benefits which fall due after the year-end. The Code gives administering authorities the option to disclose this information in the net assets statement, in the notes to the accounts or by appending an actuarial report prepared for this purpose. The pension fund has opted to disclose this information in Note 26.

The accounts have been prepared on a going concern basis.

Note 3 – Summary of Significant Accounting Policies

Investments

1. Investments are shown in the accounts at market value, which has been determined as follows:

- (a) The majority of listed investments are stated at the bid price or where the bid price is not available, the last listed traded price, as at 31 March 2020.
- (b) Unlisted securities are included at fair value, estimated by having regard to the latest dealings, professional valuations, asset values and other appropriate financial information;
- (c) Pooled Investment Vehicles are stated at bid price for funds with bid/offer spreads, or single price where there are no bid/offer spreads, as provided by the investment manager.
- (d) Where appropriate, investments held in foreign currencies have been valued on the relevant basis and translated into sterling at the rate ruling on 31 March 2020.
- (e) Fixed Interest stocks are valued on a 'clean' basis (i.e. the value of interest accruing from the previous interest payment date to the valuation date has been included within the amount receivable for accrued income).
- (f) Derivatives are stated at market value. Exchange traded derivatives are stated at market values determined using market quoted prices. For exchange traded derivative contracts which are assets, market value is based on quoted bid prices. For exchange traded derivative contracts which are liabilities, market value is based on quoted offer prices.
- (g) Forward foreign exchange contracts are valued by determining the gain or loss that would arise from closing out the contract at the reporting date by entering into an equal and opposite contract at that date.
- (h) All gains and losses arising on derivative contracts are reported within 'Changes in Market Value of Investments

Foreign Currencies

2. Balances denominated in foreign currencies are translated at the rate ruling at the net assets statement date. Asset and liability balances are translated at the bid and offer rates respectively. Transactions denominated in foreign currencies are translated at the rate ruling at the date of transaction. Differences arising on investment balance translation are accounted for in the change in market value of investments during the year.

Contributions

3. Employee normal contributions are accounted for when deducted from pay. Employer normal contributions that are expressed as a rate of salary are accounted for on the same basis as employees' contributions, otherwise they are accounted for in the period they are due under the Schedule of Contributions. Employer deficit funding contributions are accounted for on the due dates on which they are payable in accordance with the Schedule of Contributions and recovery plan under which they are being paid or on receipt if earlier than the due date.

Employers' pensions strain contributions are accounted for in the period in which the liability arises. Any amount due in year but unpaid will be classed as a current financial asset. Amounts not due until future years are classed as long-term financial assets.

The Actuary determines the contribution rate for each employer during the triennial valuations of the Fund's assets and liabilities. Employees' contributions have been included at rates required by the Local Government Pension Scheme Regulations.

Benefits, Refunds of Contributions and Transfer Values

4. Benefits payable and refunds of contributions have been brought into the accounts on the basis of all amounts known to be due at the end of the financial year. Any amounts due but unpaid are disclosed

in the net assets statement as current liabilities. Transfer values are those sums paid to, or received from, other pension schemes and relate to periods of previous pensionable employment. Transfer values have been included in the accounts on the basis of the date when agreements were concluded.

In the case of inter-fund adjustments provision has only been made where the amount payable or receivable was known at the year-end. Group transfers are accounted for in accordance with the terms of the transfer agreement.

Investment Income

5. Dividends and interest have been accounted for on an accruals basis. Dividends from quoted securities are accounted for when the security is declared ex-div. Interest is accrued on a daily basis. Investment income is reported net of attributable tax credits but gross of withholding taxes. Irrecoverable withholding taxes are reported separately as a tax charge. In the majority of cases, investment income arising from the underlying investments of the Pooled Investment Vehicles is reinvested within the Pooled Investment Vehicles and reflected in the unit price. It is reported within 'Changes in Market Value of Investments'. Foreign income has been translated into sterling at the date of the transaction. Income due at the year-end was translated into sterling at the rate ruling at 31 March 2020.

Investment Management and Scheme Administration

6. A proportion of relevant County Council officers' salaries, including salary on-costs, have been charged to the Fund on the basis of time spent on scheme administration and investment related business. The fees of the Fund's general investment managers have been accounted for on the basis contained within their management agreements. Investment management fees are accounted for on an accruals basis.

Expenses

7. Expenses are accounted for on an accruals basis.

Cash

8. Cash held in bank accounts and other readily accessible cash funds is classified under cash balances as it is viewed that these funds are not held for investment purposes but to allow for effective cash management. Cash that has been deposited for a fixed period and as such as an investment, has been included under cash deposits.

Listed Private Equity

9. The fund holds a number of investments in listed private equity companies. These are included under equities as the investment is in a company that undertakes private equity related activities rather than an investment in a specific fund that makes private equity investments. This is consistent with the treatment of other equity investments as the fund does not split out any other categories from within equities, for example retail stocks.

Management Fees

10. Management fees have been accounted for based on the latest guidance from the Chartered Institute of Public Finance & Accountancy. Fees have been accounted for where the pension fund has a direct contractual obligation to pay them. This means where fees are deducted in a pooled fund they have been accounted for, but in a fund of funds the fees for the underlying funds are not included, only those the pension fund pays to the fund of funds manager.

Note 4 - Critical Judgements in Applying Accounting Policies

Unquoted Private Equity Investments

Determining the fair value of unquoted private equity investments is highly subjective in nature. Unquoted private equity investments are valued by the investment managers using various valuation techniques and this involves the use of significant judgements by the managers. The value of unquoted private equity and infrastructure investments at 31 March 2020 was \pounds 127.080m (\pounds 93.621m at 31 March 2019).

Pension Fund Liability

The pension fund liability is calculated every three years by the Fund's actuary, with annual updates in the intervening years. Methods and assumptions consistent with IAS19 are used in the calculations. Assumptions underpinning the valuations are agreed with the actuary and are summarised in Note 26. The estimate of the liability is therefore subject to significant variances based on changes to the assumptions used.

Note 5 – Assumptions Made About the Future and Other Major Sources of Estimation Uncertainty

The preparation of financial statements requires management to make judgements, estimates and assumptions that affect the amounts reported for assets and liabilities as at the balance sheet date, and the amounts reported for the revenues and expenses during the year. However, the nature of estimation means that actual outcomes could differ from those estimates.

The key judgements and estimation uncertainties that have a significant risk of causing material adjustments to the carrying amounts of assets and liabilities within the next financial year are:-

ltem	Uncertainties	Potential Impact
Actuarial	Estimation of the net liability	The actuarial present value of
Present	to pay pensions depends on a	promised retirement benefits
Value of	number of complex	included in the financial statements is
Promised	judgements relating to the	£3,519m. There is a risk that this
Retirement	discount rate used, the rate	figure is under, or overstated in Note
Benefits	at which salaries are	26 to the accounts.
	projected to increase,	
	changes in retirement ages,	Sensitivities to the key assumptions
	mortality rates and expected	are as follows:
	returns on fund assets. The	A 0.5% p.a. increase in the pension
	fund engages an actuarial	increase rate would result in an
	firm to provide expert advice	approximate 9% increase to liabilities
	on the assumptions to be	(£316m).
	applied.	A 0.5% p.a. increase in the salary
Ρ		increase rate would result in an
Page 103		approximate increase to liabilities of
Je		1% (£25m).
<u> </u>		A 0.5% decrease in the real discount
23		rate would result in an approximate
		10% increase to liabilities (£344m).
		A one-year increase in member life
		expectancy would approximately
		increase the liabilities by 3-5%.
Unquoted	Unquoted private equity and	Unquoted private equity and
Private	infrastructure investments	infrastructure investments included
Equity	are valued at fair value using	in the financial statements total
	recognised valuation	£127.080m. There is a risk these
	techniques. Due to the	investments are under, or overstated
	assumptions involved in this	in the accounts. The Pension Fund
	process there is a degree of	relies on specialists to perform the
	estimation involved in the	valuations and does not have the
	valuation.	information (i.e. the assumptions that
		were used in each case) to produce
		sensitivity calculations. Further
		details are included in Note 27.

Note 6 – Contributions

	2018/19 £'000	2019/20 £'000
Employers		
Normal	-53,554	-55,799
Augmentation	0	0
Deficit Funding	-15,821	-19,389
Costs of Early Retirement	-1,320	-1,488
	-70,695	-76,676
Members		
Normal	-22,709	-23,924
Additional *	-322	-233
	-23,031	-24,157
Total	-93,726	-100,833

Deficit recovery contributions are paid by employers based on the maximum 22 year recovery period set out in the Funding Strategy Statement. Where appropriate, the Actuary has shortened the recovery period for some employers to maintain as near stable contribution rates for those employers, in line with the Regulations.

*Local Government Scheme Additional Employees contributions are invested within the Fund, unlike AVCs which are held separately, as disclosed in Note 23.

	Employer Contributions		Contributions (Contributions Contributio		
	2018/19 £'000	2019/20 £'000	2018/19 £'000	2019/20 £'000			
Oxfordshire County Council	-28,652	-30,196	-9,360	-9,782			
Scheduled Bodies	-33,409	-38,475	-11,124	-11,835			
Resolution Bodies	-4,868	-5,133	-1,558	-1,613			
Community Admission Bodies	-2,034	-1,372	-385	-372			
Transferee Admission Bodies	-1,732	-1,500	-604	-555			

70,695	-76,676	-23,031	-24,15

Total

Note 7 – Transfers In

	2018/19 £'000	2019/20 £'000
Individual Transfers In from other schemes	-7,868	-13,021
Group Transfers In from other schemes	-2,081	0
Total	-9,949	-13,021

Note 8 – Other Income

Other Income for 2019/20 of £0.149m (2018/19 £0.465m) reflects the interest resulting from the unwinding of the discount for the long-term receivable recognised for transfers to Magistrates' Courts. The long-term receivable was calculated on a discounted cash flow basis. This resulted in a charge to the fund account in the year the long-term receivable was originally recognised representing the value of the discount. The discount is being written down over a ten-year period. Further information regarding the deferred asset is influded in Note 19.

Note 9 - Benefits

	2018/19 £'000	2019/20 £'000
Pensions Payable	71,839	75,227
Lump Sums – Retirement Grants	13,132	11,475
Lump Sums – Death Grants	3,224	2,555
Total	88,195	89,257

	Pensions Payable		Lump Sums	
	2018/19 £'000	2019/20 £'000	2018/19 £'000	2019/20 £'000
Oxfordshire County Council	35,222	36,945	6,980	5,822
Scheduled Bodies	31,745	32,883	7,128	5,884
Resolution Bodies	630	769	712	853
Community Admission Bodies	3,451	3,702	669	918
Transferee Admission Bodies	791	928	867	553
Total	71,839	75,227	16,356	14,030

Note 10 - Payment to and on account of leavers

	2018/19 £'000	2019/20 £'000
Refunds of Contributions	651	387
Payments for members joining state scheme	-19	4
Group Transfers Out to other schemes	0	0
Individual Transfers Out to other schemes	10,023	6,939
Total	10,655	7,330

Note 11 – Management Expenses

	2018/19 £'000	2019/20 £'000
Administrative Costs	2,242	2,712
Investment Management Expenses	7,334	7,865
Oversight & Governance Costs	1,454	1,856
Total	11,030	12,433

Within oversight and governance costs are fees paid to the Pension Fund's external auditors of £0.019m (2018/19 £0.030m) for the audit of the Pension Fund's Annual Report and Accounts. No other external audit fees were paid in 2019/20.

A further breakdown of Investment Management Expenses is in Note 13.

Note 12 – Investment Income

	2018/19 £'000	2019/20 £'000
Bonds	-3,750	-3,647
Equity Dividends	-25,002	-9,620
Pooled Property Investments	-3,331	-4,058
Pooled Investments – Unit Trusts & Other	-9	-302
Managed Funds		
Interest on cash deposits	-553	-702
Other – securities lending	-53	-49
	-32,698	-18,378
Irrecoverable withholding tax - equities	244	195
Total	-32,454	-18,183

Note 13 – Investment Management Expenses

	2018/19 £'000	2019/20 £'000
Management Fees	7,332	7,827
Custody Fees	2	38
Total	7,334	7,865

Investment Management & Custody Fees are generally calculated on a fixed scale basis with applicable rates applied to the market value of the assets managed. See Note 3 for details of the accounting treatment of management fees.

Note 14 – Securities Lending

The Fund operated a securities lending programme with its custodian State Street Bank and Trust Company for the duration of the financial year. Contacteralised lending generated income of £0.049m in 2019/20 (2018/19 £00553m). This is included within investment income in the Pension Fund Accounts. At 31 March 2020 £8.892m (31 March 2019 £5.344m) of stock was on the fund held £10.028m (31 March 2019 £6.006m) worth of collateral. Collateral consists of acceptable securities and government and supranational debt.

Note 15 - Related Party Transactions

The Pension Fund is required to disclose material transactions with related parties, and bodies or individuals that have the potential to control or influence the Pension Fund, or to be controlled or influenced by the Pension Fund. Disclosure of these transactions allows readers to assess the extent to which the Pension Fund might have been constrained in its ability to operate independently or might have secured the ability to limit another party's ability to bargain freely with the Pension Fund.

Members of the Pension Fund Committee and the post of Service Manager (Pensions) are the key management personnel involved with the Pension Fund. During 2019/20, the Committee consisted of nine County Councillors, two District Councillors and a beneficiary observer. Members of the Pension Fund Committee are disclosed in the Pension Fund Report and Accounts. An amount of £0.113m was paid to Oxfordshire County Council in respect of key management compensation during the financial year as follows:

	2018/19 £'000	2019/20 £'000
Short Term Benefits*	95	98
Long Term/Post Retirement Benefits	16	16
Total	111	114

*Includes allowances paid to the Chairman of the Pension Fund Committee

These figures represent the relevant proportion of the salary and employer pension contributions for the key Council staff, reflecting their work for the Pension Fund.

As the County Council is the designated statutory body responsible for administrating the Oxfordshire Pension Fund, it is a related party.

For the 12 months ended 31 March 2020, employer contributions to the Pension Fund from the County Council were £30.196m (2018/19 £28.652m). At 31 March 2020 there were receivables in respect of contributions due from the County Council of £3.466m (2018/19 £3.344m) and payables due to the County Council of £0.760m (2018/19 £0.025m) for support services.

The County Council was reimbursed £1.445m (2018/19 £1.441m) by the Pension Fund for administration costs incurred by the County Council on behalf of the Pension Fund.

Brunel Pension Partnership Ltd (Company Number 10429110)

Brunel Pension Partnership Ltd (BPP Ltd) was formed on the 14 October 2016 and oversees the investment of pension fund assets for the following LGPS

funds: Avon, Buckinghamshire, Cornwall, Devon, Dorset, Environment Agency, Gloucestershire, Oxfordshire, Somerset, and Wiltshire.

Each of the nine Administering Authorities, including Oxfordshire County Council, and the Environment Agency own 10% of BPP Ltd. Pension Fund transactions with BPP Ltd are as follows:

	2018/19 £'000	2019/20 £'000
Income	0	0
E penditure	685	1,164
Receivables	263	237
Payables	0	0

Note 16 – Investments

	Value at 31 March 2019 £'000	Value at 31 March 2020 £'000
Investment Assets		
Bonds	296,805	300,087
Equities	360,807	86,211
Pooled Investments	1,581,636	1,729,191
Pooled Property Investments	172,306	161,843
Derivatives:		
 Forward Currency Contracts 	1,111	3,092
Cash Deposits	3,567	28,111
Long-Term Investments	840	840
Investment Income Due	3,966	2,805
Amounts Receivable for Sales	3,463	9,596
Total Investment Assets	2,424,501	2,321,776
Investment Liabilities		
Derivatives:		
- Forward Currency Contracts	-384	-6,166
Management Expenses Due	-869	-13,785
Amounts Payable for Purchases	0	0
Total Investment Liabilities	-1,253	-19,951
Net Investment Assets	2,423,248	2,301,825

Note 16a – Reconciliation of Movements in Investments and Derivatives

	Value at 1 April 2019	Purchases at Cost & Derivative Payments	Sales Proceeds & Derivative Receipts	Change in Market Value	Cash Movement	Increase in Receivables / (Payables)	Value at 31 March 2020
	£'000	£,000	£'000	£'000	£'000	£'000	£'000
Bonds	296,805	666,392	-685,059	21,949			300,087
Equities	360,807	66,247	-352,573	11,730			86,211
Pooled Investments	1,581,636	416,347	-65,953	-202,839			1,729,191
Pooled Property Investments	172,306	11,338	-19,827	-1,974			161,843
Long-Term Investments	840						840
Derivative Contracts							
ာ Fဿ Offer Investment Balances	727	10,863	-10,955	-3,709			-3,074
Cash Deposits	3,567	241,897	-228,813	339	11,121		28,111
Argunts Receivable for							
Sales of Investments	3,463					6,133	9,596
Investment Income Due	3,966			40		-1,201	2,805
Amounts Payable for	-						
Purchases of Investments &	-869					-12,916	-13,785
Management Expenses							
Total	2,423,248	1,413,084	-1,363,180	-174,464	11,121	-7,984	2,301,825

Included within the above purchases and sales figures are transaction costs of £0.068m. Costs are also borne by the scheme in relation to transactions in pooled investment vehicles. However, such costs are taken into account in calculating the bid/offer spread of these investments and are not therefore separately identifiable.

There have been no employer-related investments at any time during the year.

Purchases and sales relating to derivative contracts consist of forward foreign exchange contracts that are used for the purpose of currency hedging. Further details are contained in note 16c.

	Value at 1 April 2018	Purchases at Cost & Derivative Payments	Sales Proceeds & Derivative Receipts	Change in Market Value	Cash Movement	Increase in Receivables / (Payables)	Value at 31 March 2019
	£'000	£'000	£,000	£'000	£'000	£'000	£'000
Bonds	279,802	273,511	-267,925	11,417			296,805
Eguities	713,313	162,046	-517,135	2,583			360,807
Reference of the second	1,069,635	867,562	-467,669	112,108			1,581,636
Pooled Property Investments	161,441	13,687	-8,571	5,749			172,306
Long-Term Investments Derivative Contracts	840						840
FX Other Investment Balances	-272	849,609	-849,108	498			727
Cash Deposits Amounts Receivable for	9,698	83,301	-90,322	231	659		3,567
Sales of Investments	8,153					-4,690	3,463
Investment Income Due Amounts Payable for	5,076					-1,110	3,966
Purchases of Investments & Management Expenses	-5,821					4,952	-869
Total	2,241,865	2,249,716	-2,200,730	132,586	659	-848	2,423,248

Note 16b – Analysis of Investments (excluding Derivative Contracts, Cash Deposits and Other Investment Balances)

Long-Term Investment Assets	2018/19 £'000	2019/20 £'000
Brunel Pension Partnership Ltd	840	840
Total	840	840

Bonds	2018/19 £'000	2019/20 £'000
UK Public Sector	90,463	88,160
UK Other	-	611
Overseas Public Sector	56,335	42,602
(운Public Sector Index Linked	150,007	162,526
Orerseas Public Sector index Linked		6,188
Total	296,805	300,087
0		

Equity Investments	2018/19 £'000	2019/20 £'000
UK Equities	112,286	81,488
Overseas Listed Equities:		
North America	166,787	4,168
Japan	9,947	
Europe	49,621	555
Pacific Basin	0	0
Emerging Markets	22,166	
Total	360,807	86,211

Pooled Investment Vehicles	2018/19 £'000	2019/20 £'000
UK Registered Managed Funds – Property	36,649	31,152
Non UK Registered Managed Funds –	19,522	16,603
Property		
UK Registered Managed Funds – Other	1,053,116	1,218,613
Non UK Registered Managed Funds – Other	209,540	263,771
UK Registered Property Unit Trusts	90,716	88,599
Non UK Registered Property Unit Trusts	25,418	25,490
Non UK Registered Unit Linked Insurance	318,981	246,806
Fund		
Total	1,753,942	1,891,034

Total Investments (excluding Derivative Contract, Cash Deposits and Other Investment Balances)	2018/19 £'000	2019/20 £'000
	2,412,394	2,278,172

Note 16c - Derivative Contracts

Objectives and policies

The Pension Fund Committee have authorised the use of derivatives by some of their Investment Managers as part of the investment strategy for the pension scheme.

The main objectives and policies followed during the year are summarised as follows:

Forward Foreign Exchange – in order to maintain appropriate diversification of investments within the portfolio and take advantage of overseas investment returns, a proportion of the underlying investment portfolio is invested overseas. To balance the risk of investing in foreign currencies whilst having an obligation to settle benefits in Sterling, a currency hedging programme, using forward foreign exchange contracts, has been put in place to reduce the currency exposure of these overseas investments to the targeted level.

Forward Foreign Exchange (FX)

The scheme had open FX contracts at the year-end as follows:

Contract	Settlement Date	Currency Bought £'000	Currency Sold £'000	Asset value at year end £'000	Liability value at year end £'000	Net Forward currency Contracts £'000
Forward OTC	3 months	62,531 GBP	71,004 EUR	760	-1,118	
Forward OTC	1 month	32,800 USD	25,960 GBP	860	-378	
Forward OTC	1 month	1,800 CAD	1,051 GBP		-31	
Forward OTC	1 month	2,384,000 JPY	17,068 GBP	750		
Forward OTC	1 month	19,700 EUR	17,127 GBP	481	-170	
Forward OTC	1 month	1,386 EUR	1,500 USD	89	-71	
Forward OTC	1 month	28,674 GBP	4,113,400 JPY		-2,071	
Forward OTC	1 month	47,423 GBP	61,692 USD		-2,310	
Forward OTC	1 month	931 GBP	1,750 AUD	67		
Forward OTC	1 month	2,233 GBP	3,792 CAD	85		
Forward OTC	1 month	9,781 GBP	120,373 SEK		-17	
Forward Currency Prior Year Compar	Contracts at 31 March 20 rative	20		3,092	-6,166	-3,074
	contracts at 31 March 20	19		1,111	-384	727

Note 16d – Other Investment Balances

	2018/19 £'000	2019/20 £'000
Receivables		
Sale of Investments	3,463	9,596
Dividend & Interest Accrued	3,742	2,492
Inland Revenue	224	313
Other	0	0
	7,429	12,401
Payables		
Purchase of Investments	0	-12,879
Management Fees	-850	-906
Cu <u>st</u> odian Fees	-19	0
oage	-869	-13,785
Total	6,560	-1,384

Cash Deposits

	2018/19 £'000	2019/20 £'000
Non-Sterling Cash Deposits	3,567	28,111
Total	3,567	28,111

The following investments represent more than 5% of the net assets of the scheme

	2018/19	% of Total Fund	2019/20	% of Total Fund
	£'000		£'000	
UBS Life Global Equities All Countries Fund	318,980	12.68	246,806	10.44
Brunel HG ALP GLB EQ	0	0.00	234,652	9.93
L&G World Developed Equity Index Fund	252,406	10.04	238,828	10.11
L&G UK FTSE All-Share Equity Index	179,064	7.12	145,866	6.17
L&G Core Plus Bond Fund	183,473	7.30	181,708	7.69
Brunel UK Equity Fund	438,172	17.42	351,250	14.86
Insight Broad Opportunities Fund	115,919	4.61	136,692	5.78

Note 17 – Current Assets

	2018/19 £'000	2019/20 £'000
Receivables:		
Employer Contributions	7,922	7,857
Employee Contributions	1,930	1,910
Rechargeable Benefits	1,113	1,152
Transferred Benefits	1,832	1,260
Cost of Early Retirement	724	527
Inland Revenue	78	104
Other	566	534
Cash Balances	77,159	49,122
Total	91,324	62,466

Note 18 - Current Liabilities

	2018/19 £'000	2019/20 £'000
Transferred Benefits	-1,351	-290
Benefits Payable	-1,100	-405
Inland Revenue	-987	-920
Costs of Early Retirement	-808	-740
Employer Contributions	0	-598
Staff Costs	-2	-109
Consultancy	-94	-66
Other	-77	-61
Total	-4,419	-3,189

ന്ന ല Nൽ 19 – Long-Term Assets ന

112	2018/19 £'000	2019/20 £'000
Employer Contributions	4,189	2,130
Costs of Early Retirement	308	120
Total	4,497	2,250

Long-Term assets for 2019/20 include deferred receivables in relation to the transfer of staff to Magistrates' Courts for which a payment of £21.860m is due to be received in ten equal annual instalments, in line with the national agreement reached between Actuaries on behalf of Pension Funds, and the Government Actuary Department on behalf of the Government.

Note 20 - Assets under External Management

The market value of assets under external fund management amounted to $\pounds 2,221.493m$ as at 31 March 2020. The table below gives a breakdown of this sum and shows the market value of assets under management with each external managed.

_Fund Manager	31/03/20 Market Value £'000	0 19 %	31/03/20 Market Value £'000	20 %
Brunel Pension Partnership	877,323	37.98	1,073,335	48.32
Legal & General	493,564	21.36	513,335	23.11
UBS	458,305	19.84	388,812	17.50
Wellington	267,194	11.57	1,692	0.08
Insight	115,919	5.02	136,692	6.15
Adams Street Partners	49,697	2.15	58,067	2.61
Partners Group	48,099	2.08	49,560	2.23
Total	2,310,101	100.00	2,221,493	100.00

Note 21 - Top 5 Holdings

Value of the Fund's Top Five Holdings at 31 March 2020	£,000	% of Fund
HG Capital Trust Plc	42,935	1.81
BMO Private Equity Trust Plc	11,898	0.50
UK Index linked Gilt 0.125 2044	11,503	0.49
Standard Life European Private Equity Trust	11,414	0.48
3i Group Plc	9,072	0.38

Note 22 – Taxation

The scheme is a 'registered pension scheme' for tax purposes under the Finance Act 2004. As such the Fund is exempt from UK income tax on interest received and from capital gains tax on the proceeds of investments sold. However, the Fund cannot reclaim certain amounts of withholding taxes relating to overseas investment income which are suffered in the country of origin.

Note 23 – Additional Voluntary Contributions

	Market Value 31 March 2019 £'000	Market Value 31 March 2020 £'000
P o dential	13,575	13,196

AV \underline{C} contributions of £1.316m were paid directly to Prudential during the year. (2018/19 - £1.639m).

The AVC provider to the Fund is the Prudential. The assets of these investments are held separately from the Fund. The AVC provider secures additional benefits on a money purchase basis for those members electing to pay additional voluntary contributions. Members participating in this arrangement each receive an annual statement confirming the amounts held in their account and the movements in the year. The Administering Authority does not handle these monies. Instead, if employees decide to pay AVCs their employer (the member body) sends them to Prudential.

Note 24 – Contingent Liabilities and Capital Commitments

As at 31 March 2020 the fund had outstanding capital commitments (investments) totalling £172.000m (31 March 2019 - £92.894m). These commitments relate to outstanding call payments due on unquoted limited

partnership funds held in the pooled investments and pooled property fund elements of the investment portfolio. The amounts 'called' by these funds are irregular in both size and timing from the date of the original commitment due to the nature of the investments.

Note 25 – Investment Strategy Statement

Oxfordshire County Council Pension Fund has an Investment Strategy Statement. This is published in the Pension Fund Annual Report and Accounts which is circulated to all scheme employers and is also available on the Council's webpage.

Note 26 - Actuarial Present Value of Promised Retirement Benefits

	2019 £m	2020 £m
Present Value of Funded Obligation	4,134	3,519

The movement from March 2019 can in part be explained by the normal changes over the year as new benefits are accrued and previous benefits paid out. This explains a decrease in the present value of the Funded Obligation of £204m (2019 - £153m increase).

There has been a decrease in the present value of the Funded Obligation of \pounds 411m (2019 - \pounds 305m increase) reflecting changes in the financial assumptions used by the actuary as a consequence of changes in the financial markets. The key changes in financial assumptions were:

- A decrease in the assumed level of CPI, and therefore pension increase, to 1.9% from 2.5% (net effect a decrease in Present Value of Funded Obligation)
- A decrease in the assumed level of salary increases to 1.9% from 3.7% (net effect a decrease in Present Value of Funded Obligation)

• A reduction in the discount rate to 2.3% from 2.4% (net effect an increase in Present Value of Funded Obligation).

When the LGPS benefit structure was reformed in 2014, transitional protections were applied to certain older members close to normal retirement age. The benefits accrued from 1 April 2014 by these members are subject to an 'underpin' which means that they cannot be lower than what they would have received under the previous benefit structure. The underpin ensures that these members do not lose out from the introduction of the new scheme, by effectively giving them the better of the benefits from the old and new schemes.

In December 2018 the Court of Appeal upheld a ruling ("McCloud/Sargeant") that similar transitional protections in the Judges' and Firefighters' Pension Schemes were unlawful on the grounds of age discrimination. The implications of the ruling are expected to apply to the LGPS (and other public service schemes) as well. The UK Government requested leave to appeal to the Supreme Court but this was denied at the end of June 2019. LGPS benefits accrued from 2014 may therefore need to be enhanced so that all members, regardless of age, will benefit from the underpin. Alternatively, restitution may be achieved in a different way, for example by paying compensation. In either case, the clear expectation is that many more members would see an enhanced benefit rather than just those currently subject to these protections. There will therefore be a retrospective increase to members' benefits, which in turn will give rise to a past service cost for the Fund employers.

Quantifying the impact of the judgement at this stage is very difficult because it will depend on the compensation awarded, members' future salary increases, length of service and retirement age, and whether (and when) members withdraw from active service. Salary increases in particular can vary significantly from year to year and from member to member depending on factors such as budget restraint, job performance and career progression. The Government Actuary's Department (GAD) has estimated that the impact for the LGPS as a whole could be to increase active member liabilities by 3.2%, based on a given set of actuarial assumptions. A full description of the data, methodology and assumptions underlying these estimates is given in GAD's paper, dated 10 June 2019.

The Fund's actuary has adjusted GAD's estimate to better reflect the Oxfordshire County Council Pension Fund's local assumptions, particularly salary increases and withdrawal rates. The revised estimate is that total liabilities (i.e. the increase in active members' liabilities expressed in terms of the employer's total membership) could be 0.5% higher as at 31 March 2020, an increase of approximately £6m.

These numbers are high level estimates based on scheme level calculations and depend on several key assumptions.

Note 27 - Financial Instruments Note 27a – Classification of Financial Instruments

The following table analyses the carrying amounts of financial assets and liabilities by category and net assets statement heading. No financial assets were reclassified during the accounting period.

	2018/19				2019/20			
	Fair Value through Profit & Loss £'000	Loans & Receivables £'000	Financial Liabilities at Amortised Cost £'000	Fair Value through Profit & Loss £'000	Financial Assets at Amortised Cost £'000	Financial Liabilities at Amortised Cost £'000		
Fin an cial Assets								
Bon Ques	296,805			300,087				
Equipies	360,807			86,211				
Poo le d Investments	1,581,636			1,729,191				
Poor Property Investments	172,306			161,843				
Derivatives	1,111			3,092				
Cash		80,727			77,232			
Long-Term Investments	840			840				
Other Investment Balances	7,205			12,088				
Receivables		520			487			
	2,420,710	81,247	0	2,293,352	77,719	0		
Financial Liabilities								
Derivatives	-384			-6,166				
Other Investment Balances	-869			-13,786				
Payables			-109			-390		
	-1,253	0	-109	-19,952	0	-390		
Total	2,419,457	81,247	-109	2,273,400	77,719	-390		

Note 27b - Net Gains and Losses on Financial Instruments

Financial Assets		
Fair Value through Profit and Loss	132,355	-174,803
Loans and Receivables	0	0
Financial Assets at Amortised Cost	231	339
Financial Liabilities		
Fair Value through Profit and Loss	0	0
Financial Liabilities Measured at	0	0
Ar ng rtised Cost		
Total	132,586	174,464
je		

Note 27c - Valuation of Financial Instruments Carried at Fair Value

Financial instruments have been classified in to one of the following three categories to reflect the level of uncertainty in estimating their fair values:

Level 1

Fair value is derived from quoted prices (unadjusted) in active markets for identical assets or liabilities.

Level 2

Fair value is based on inputs other than quoted prices included within Level 1 that are observable either directly (i.e., from prices) or indirectly (i.e., derived from prices).

Level 3

Fair value is determined by reference to valuation techniques using inputs that are not observable in the market.

Level 2 includes pooled funds where the valuation is based on the bid price, where bid and offer prices are published, or the net asset value provided by the issuing fund. Within Level 2 there are also listed private equity investments where the market for the security is not deemed active; for these investments the valuation is based on the most recently available bid price in the market.

Included within Level 3 are pooled private equity investments made in Limited Liability Partnerships where fair value is determined using valuation techniques which involve significant judgements by fund managers due to the unquoted nature of the underlying fund investments. The valuations are obtained from the audited financial statements of the issuing funds and are normally adjusted for cashflows where data does not cover the full financial year for the Pension Fund. Between December 2019 and March 2020 there were significant market movements, primarily resulting from the impact of the COVID-19 pandemic. As such the Fund's normal approach of taking 31 December valuations and adjusting for cashflows is unlikely to be an appropriate approximation of valuations for these funds for 2019/20. Where finalised 31 March 2020 valuations were not yet available the Fund has sought estimated valuations from fund managers.

Some listed private equity investments have been included within Level 3 of the hierarchy where it has been determined that the market for the fund is inactive. These listed private equity investments are valued using the most recently available bid price in the market.

Categorisation of financial instruments within the levels is based on the lowest level input that is significant to the fair value measurement of the instrument.

The following table presents the Fund's financial assets and liabilities within the fair value hierarchy.

Value at 31 March 2020	Level 1 £'000	Level 2 £'000	Level 3 £'000	Total £'000
Financial Assets				
Financial Assets at Fair Value	325,414	1,677,025	290,913	2,293,352
through Profit & Loss				
Financial Assets at	77,719	0	0	77,719
Amortised Cost				
Total Financial Assets	403,133	1,677,025	290,913	2,371,071
Financial Liabilities				
Financial Liabilities at Fair	-13,786	-6,166	0	-19,952
Value through Profit & Loss				
Financial Liabilities at	-390	0	0	-390
Amortised Cost				
Total Financial Liabilities	-14,176	-6,166	0	-20,342
Net inancial Assets	388,957	1,670,859	290,913	2,350,729
Ø				
Value at 31 March 2019	Level 1 £'000	Level 2 £'000	Level 3 £'000	Total £'000
Financial Assets				
Financial Assets at Fair Value	582,547	1,708,127	130,036	2,420,710

through Profit & Loss				
Financial Assets at	81,247	0	0	81,247
Amortised Cost				
Total Financial Assets	663,794	1,708,127	130,036	2,501,957
Financial Liabilities				
Financial Liabilities at Fair	-869	-384	0	-1,253
Value through Profit & Loss				
Financial Liabilities at	-109	0	0	-109
Amortised Cost				
Total Financial Liabilities	-978	-384	0	-1,362

Net Financial Assets

662,816 1,707,743 130,036 2,500,595

Reconciliation of Movement in Level 3 Financial Instruments

	UK Equities £'000	Pooled Private Equity Funds £'000	Pooled Property Funds £'000	Pooled Infrastructure Funds £'000	Long-Term Investments £'000
Market Value 31 March 2019	1,458	80,563	34,117	13,058	840
Transfers In	0	0	132,678	0	0
Transfers Out	0	0	0	0	0
Purchases	0	24,216	540	19,223	0
Sales	0	-10,346	-7,483	-1,821	0
Unrealised Gains/(Losses)	-401	-3,612	1,296	838	0
Realised Gains/(Losses)	93	4,961	695	0	0
Market Value 31 March 2020	1,150	95,782	161,843	31,298	840

	UK Equities £'000	Pooled Private Equity Funds £'000	Pooled Property Funds £'000	Pooled Infrastructure Funds £'000	Long-Term Investments £'000
Market Value	1,804	71,797	32,377	3,646	840
31 March 2018					
Transfers In	0	0	0	0	0
Transfers Out	0	0	0	0	0
Purchases	0	11,693	4,933	9,363	0
Sales	-523	-12,946	-5,525	0	0
Unrealised	-16	3,692	2,316	49	0
Gains/(Losses)					
Realised	193	6,327	16	0	0
Gains/(Losses)					
Market Value 31 March 2019	1,458	80,563	34,117	13,058	840

Transfers in are included at the 31 March 2020 market value. For 2019/20 the Pension Fund has included all pooled property funds that were held in Level 2 as at 31 March 2019 in level 3. The decision was made as all of the property funds had a material uncertainty clause included in their valuations. The clause was included as a result of the significantly reduced property market activity stemming from the COVID-19 pandemic.

Level 3 Sensitivities

Level 3 Investments	Valuation Range +/-	Value at 31 March 2020 £'000	Valuation on Increase £'000	Valuation on Decrease £'000	•
UK Equities	10%	1,150	1,265	1,035	
Pooled Private	10%	95,782	105,360	86,203	•
Equity Funds					
P😽led Property	3%	161,843	166,698	156,988	_
Funds					
Pædled	5%	31,298	32,863	29,733	
Infrastructure					_
Funds					•
Long-Term	0%	840	840	840	L
Investments					ł

Level 3 Investments	Valuation Range +/-	Value at 31 March 2019 £'000	Valuation on Increase £'000	Valuation on Decrease £'000
	100/			
UK Equities	10%	1,458	1,604	1,312
Pooled Private	10%	80,563	88,619	72,507
Equity Funds				
Pooled Property	3%	34,117	35,141	33,093
Funds				
Pooled	5%	13,058	13,711	12,405
Infrastructure				
Funds				
Long-Term	0%	840	840	840
Investments				

Note 28 - Risk

The Pension Fund is subject to risk in terms of its key responsibility to meet the pension liabilities of the scheme members as they become due. These risks relate to the value of both the assets and the liabilities of the Fund and the timing of when the payment of the liabilities becomes due.

At a strategic level, the main tools used by the Pension Fund to manage risk are:

- The triennial Fund Valuation which reviews the assets and liabilities of the Fund, and resets employer contribution rates to target a 100% Funding Level. The 2019 Valuation estimated that the current Funding Level is 99%.
- The Investment Strategy Statement which sets out the Fund's approach to the investment of funds, and sets out the approach to the mitigation of investment risk.
- The review of the Strategic Asset Allocation to ensure it is appropriately aligned to the Fund's liability profile and to ensure compliance with the Investment Strategy Statement.
- The regular review of the performance of all Fund Managers.

Key elements of the approach to managing the investment risk as set out in the Investment Strategy Statement include:

Maintaining an element of the asset allocation in assets such as fixed income securities, the behaviour of which closely mirrors that of the Fund's liabilities. The allocation to liability matching assets is regularly reviewed with the intention that the allocation will increase as the maturity of the fund increases, as was the case following the 2016 valuation. Whilst the Fund maintains a high proportion of active members where the payment of liabilities is not due for many decades and remains cashflow positive, the Fund can afford to seek the higher investment returns associated with the more volatile and illiquid asset classes.

- Maintaining an element of the asset allocation in passive equity funds which removes the risk associated with poor manager performance (though retaining the market risk).
- Ensuring a diversification amongst asset classes, and in particular an allocation to alternative asset classes for which performance has historically not correlated to equity performance.
- Ensuring a diversification of Fund Managers and investment styles (e.g. some with a growth philosophy, some with a value philosophy) to mitigate the risk of poor manager performance impacting on asset values.
- The Fund's policy on ensuring Environmental Social & Governance factors are taken into account in investment decisions. During 2019/20 the Fund has developed a Climate Change Policy dealing with how it will manage climate change related risks and opportunities. The policy was eveloped as the Fund sees climate change as single most significant risk to long-term investment performance given its systemic nature.

The key risks associated with the level of liabilities stem from the level of in the level of in the level of payable, the indexation of this benefit and the time the benefit is in payment for. These risks largely lie outside the control of the Pension Fund. Changes to the scheme were made in 2014 with the aim of making the scheme more sustainable including; linking the normal retirement age to future estimates of life expectancy to bring stability to the length of time benefits are in payment, a change in the calculation of benefits to career average revalued earnings to avoid the sudden hike possible in final benefits possible under a final salary scheme, and a switch in the basis of indexation to CPI which is generally lower than the RPI alternative.

The Actuary, when completing the 2019 Valuation, undertook sensitivity analysis calculations to look at the impact on potential liabilities and the funding level. A variation of 0.1% per annum in the discount rate would move the calculated funding level from 99% down to 98% or up to 100%. A change in the CPI assumption of 0.1% per annum would lead to a reduction in the funding level to 98% or an increase to 100%. A change to the rate of mortality

improvement of 0.25% would move the funding level down to 98% or up to 100%.

In terms of the investment in the various Financial Instruments open to the Pension Fund, the Fund is exposed to the following risks:

- Credit risk the possibility of financial loss stemming from other parties no longer being able to make payments or meet contractual obligations to the Pension Fund.
- Liquidity Risk the possibility that the Pension Fund might not have the funds available to meet its payment commitments as they fall due.
- Market Risk the possibility that the Pension Fund may suffer financial loss as a consequence of changes in such measures as interest rates, market prices, and foreign currency exchange rates.

Credit Risk

The Pension Fund's credit risk is largely associated with the Fund's investments in Fixed Interest and Index Linked Securities, Cash Deposits and Short Term Loans, where there is a risk that the other parties may fail to meet the interest or dividend payments due, or fail to return the Fund's investment at the end of the investment period.

At 31 March 2020 the Fund's exposure to credit risk predominantly related to the following investments:

Investment Category	31 March 2019 £'000	31 March 2020 £'000
UK Government Gilts	90,463	88,160
UK Corporate Bonds	183,473	181,708
UK Index Linked Gilts	150,007	163,137
Overseas Government Bonds	56,335	48,789
Non-Sterling Cash Deposits	3,567	28,111
Cash Balances	77,159	49,122
Total	561,004	559,027

The Pension Fund manages the credit risk by ensuring a diversification of investments both in terms of product and in terms of redemption dates, whilst limiting investments made to sub-investment grade bonds to those made through pooled funds. Corporate Bonds are held through a pooled fund vehicle and up to 15% of holdings can be invested in sub-investment grade bonds. Cash held in sterling at 31 March 2020 was deposited in short-term notice cash accounts and money market funds as shown in the table below:

	Rating	Balance at 31 March 2019 £'000	Rating	Balance at 31 March 2020 £'000
Money Market Funds				
Aberdeen Standard	AAA	21,000	AAA	20,000
Scote Street Global Advisors	AAA	57,644	AAA	45,162
Bank Current Accounts				
Lloyds Bank Plc	A+	1,950	A+	1,547
State Street Bank & Trust Co	AA+	132	AA+	10,524
Total		80,726		77,233

The Pension fund has no experience of default against which to quantify the credit risk against the current investments.

Liquidity Risk

Liquidity risk represents the risk that the Fund will be unable to meet its financial obligations as they fall due. At the present time, the liquidity risk is seen, relatively, as the greatest threat to the Pension Fund, although the absolute risk itself is still seen to be very low, particularly in the short term.

During 2019/20 the Pension Fund received/accrued income related to dealings with members of £114.0m (2018/19 £104.1m) and incurred expenditure related to dealings with members of £109.0m (2018/19

£109.9m). There were further receipts/accruals of £18.4m (2018/19 £32.7m) in respect of investment income, against which need to be set taxes of £0.2m (2018/19 £0.2m). The net inflow was therefore £23.2m (2018/19 £26.6m).

The figures show that the Fund is still cashflow positive at the whole fund level. A cash flow forecast is maintained for the Fund to understand and manage the timing of the Fund's cash flows. On a daily basis, the Fund holds a minimum of £40m of cash in call accounts and money market funds to meet benefit payments due, drawdowns from fund managers, and other payments due from the Fund. The Fund has also looked at longer-term cashflow forecasts to gain a greater understanding of when the balance of pension payments and contributions may become negative so as to consider how this may affect the Fund's investment strategy in the future. The Fund has already taken some steps in this regard including allocating to the Secured Income portfolio offered by Brunel Pension Partnership.

The Fund would need to experience a significant change in either the levels of contributions received, and/or the levels of benefits payable, as well as the loss of all current investment income, before it might be required to liquidate assets at financial loss.

There are risks in this area going forward as a result of continuing reductions in public expenditure, and the resulting impact on active scheme membership. The reductions in public sector expenditure will impact on the liquidity of the Pension Fund both in terms of a reduction in contributions receivable as the workforce shrinks, as well as an increase in benefits payable as staff above the age of 55 are made redundant and become entitled to early payment of their pension. There are changes to the Scheme being consulted on that could impact on scheme membership levels although these changes would be expected to impact gradually over time. In addition, some employers are adopting models that have the potential to reduce scheme membership. However, as noted above, for the Fund to reach a position where it is forced to sell assets and therefore face a potential financial loss, (as well as to forego future investment returns which have been assumed to meet pension liabilities in the future), the net movement in cash would need to be of a scale deemed unlikely in the medium-term. The Pension Fund will seek to mitigate these risks through working with employers to understand the potential for any significant membership changes and by monitoring the fund's cashflows. The fund will also provide advice to the Government on the impact of any proposals for change, as well providing clear communication to current scheme members of the on-going benefits of scheme membership and the personal risks to their future financial prospects of opting out at this time.

Market Risk

The whole of the Pension Fund's investment asset base is subject to financial loss through market risk, which includes the impact of changes in interest races, movements in market prices and movements in foreign currency rates. However, as noted above under the liquidity risk, these financial losses are not automatically realised, as all assets held by the Pension Fund are done so on a long-term basis. Subject to the liquidity risk above, it is likely to be many years into the future before any assets will be required to be realised, during which time market risk will have the opportunity to even itself out. Market risk is generally managed through diversification of investments within the portfolio in terms of asset types, geographical and industry sectors, and individual securities.

Whilst widespread recession will drive down the value of the Fund's assets and therefore funding level in the short term, this will have no direct bearing on the long-term position of the Fund, nor the contribution rates for individual employers. Under the LGPS Regulations, the Fund Actuary is required to maintain as near stable contribution rate as possible, and as such the Valuation is based on long term assumptions about asset values, with all short-term movements smoothed to reflect the long-term trends.

Interest Rate Risk

The direct exposure of the fund to interest rate risk and the impact of a 100 basis point movement in interest rates are presented in the table below. This analysis assumes that all other variables remain constant:

Asset Type	Carrying Amount as at 31 March 2020	Change in Year in the N Assets Available to Pa Benefits	
		+1%	-1%
	£'000	£'000	£'000
Cash and Cash Equivalents	28,111	281	-281
Cash Balances	49,122	491	-491
Bonds	474,996	4,750	-4,750
Total Change in Assets Available	552,229	5,522	-5,522

Asset Type	Carrying Amount as at 31 March 2019	Change in Year in the N Assets Available to Pay Benefits	
	£'000	+1% £'000	-1% £'000
Cash and Cash Equivalents	3,567	36	-36
Cash Balances	77,159	772	-772
Bonds	480,278	4,803	-4,803
Total Change in Assets Available	561,004	5,611	-5,611

In the short term, interest rate risk is difficult to quantify in that it impacts directly on both the price of fixed interest and index linked securities as well as the discount factor used to value liabilities. Increases in interest rates which will drive down security prices and asset values will also reduce the future pension liabilities and therefore improve funding levels rather than worsen them.

Currency Risk

ō

Currency risk concerns the risk that the fair value of future cash flows of a financial instrument will fluctuate due to changes in foreign exchange rates. The Fund is exposed to foreign exchange risk on financial instruments that are denominated in currencies other than the Fund's functional currency (£GBP). Risks around foreign currency rates are mitigated in part by allowing the Fund Managers to put in place currency hedging arrangements up to the value of the stock held in a foreign currency (also see note 16c).

The table below shows the impact a 10.0% weakening/strengthening of the pound against the various currencies would have on the assets available to pay benefits.

This analysis assumes that all other variables remain constant.

Currency Exposure - Asset Type	Asset Values as at 31 March 2020	Change in Year in the N Assets Available to Pa Benefits	
	£'000	+10.0% £'000	-10.0% £'000
Overseas Equities	4,723	472	-472
Pooled Global Equities	786,596	78,660	-78,660
Pooled Private Equity (LLPs)	81,755	8,176	-8,176
Pooled Property	42,092	4,209	-4,209
Infrastructure	19,915	1,991	-1,991
Cash	28,111	2,811	-2,811
Total Change in Assets Available	963,192	96,319	-96,319

Currency Exposure - Asset Type	Asset Values as at 31 March 2019	Change in Year in the N Assets Available to Pa Benefits	
	61000	+10.0%	-10.0%
	£'000	£'000	£'000
Overseas Equities	248,521	24,852	-24,852
Pooled Global Equities	571,387	57,139	-57,139
Pooled Private Equity (LLPs)	69,957	6,996	-6,996
Pooled Property	44,940	4,494	-4,494
Infrastructure	13,058	1,306	-1,306
Cash	3,567	357	-357
Total Change in Assets Available	951,430	95,144	-95,144

Other Price Risk

Other price risk represents the risk that the value of financial instruments will fluctuate as a result of changes in market prices, other than those arising from interest rate risk or foreign exchange risk.

All investments in securities present a risk of loss of capital. The maximum risk is the fair value of the financial instrument.

The effect of various movements in market price are presented in the table below along with the effect on total assets available to pay benefits assuming all other factors remain constant:

The Local Government Pension Fund Accounts

Asset Type	Value as at 31 March 2020	Percentage Change	Value on Increase	Value on Decrease	Asset Type	Value as at 31 March 2019	Percentage Change	Value on Increase	Value on Decrease
	£'000	%	£'000	£'000		£'000	%	£'000	£'000
UK Equities	81,489	10.0	89,638	73,340	UK Equities	112,286	10.0	123,514	101,057
Pooled UK Equities	497,115	10.0	546,827	447,404	Pooled UK Equities	617,237	10.0	678,960	555,513
Global Equities	4,723	10.0	5,195	4,251	Global Equities	248,521	10.0	273,373	223,669
Diversified Growth Fund	136,692	3.0	140,792	132,591	Diversified Growth Fund	115,920	3.0	119,397	112,442
Pooled Global Equities	786,596	10.0	865,256	707,937	Pooled Global Equities	571,387	10.0	628,526	514,248
UK Bonds	88,160	5.0	92,568	83,752	UK Bonds	90,463	5.0	94,986	85,940
Overseas Bonds	48,789	5.0	51,229	46,350	Overseas Bonds	56,335	5.0	59,152	53,518
UK Index Linked	163,137	5.0	171,294	154,980	UK Index Linked	150,007	5.0	157,508	142,507
Bonds					Bonds				
Po त्ता ed Corporate Boसिds	181,708	5.0	190,794	172,623	Pooled Corporate Bonds	183,473	5.0	192,646	174,299
Infastructure	31,298	5.0	32,863	29,733	Infrastructure	13,057	5.0	13,711	12,405
Popted Private Equity (LLGRS)	95,782	10.0	105,360	86,204	Pooled Private Equity (LLPs)	80,562	10.0	88,619	72,507
Pooled Property	161,843	3.0	166,699	156,988	Pooled Property	172,306	3.0	177,475	167,136
Long-Term	840	0.0	840	840	Long-Term	840	0.0	840	840
Investments					Investments				
Cash	77,233	0.0	77,233	77,233	Cash	80,726	0.0	80,726	80,726
Total Assets Available to Pay Benefits	2,355,405		2,536,588	2,174,226	Total Assets Available to Pay Benefits	2,493,120		2,689,433	2,296,807

Note 29 - Actuarial Valuation

The contribution rates within the 2019/20 Pension Fund Accounts were determined at the actuarial valuation carried out as at 31 March 2016.

This valuation showed that the required level of contributions to be paid to the Fund by the County Council for the year ended 31 March 2020 was 19.9% of Pensionable Pay. The corresponding rates of contribution that are required from the major participating employers for this period are:

		Additional
	% Pay	Monetary
		Amounts £'000
South Oxfordshire District Council	12.9	812
W <u>es</u> t Oxfordshire District Council	15.8	-
Cherwell District Council	14.9	-
	20.6	-
ପ ନ୍ଦି ord City Council Vale of White Horse District Council	13.2	716
Ontord Brookes University	14.4	606

The funding policy of the scheme is set out in the Funding Strategy Statement and can be summarised as follows:-

- To enable Employer contribution rates to be kept as stable as possible and affordable for the Fund's Employers.
- To make sure the Fund is always able to meet all its liabilities as they fall due.
- To manage Employers' liabilities effectively.
- To enable the income from investments to be maximised within reasonable risk parameters.

The actuarial method used to calculate the future service contribution rate for most Employers was the Projected Unit Method with a one year control period. The Attained Age Method has been used for some Employers who do not permit new employees to join the fund. These calculations draw on the same assumptions used for the funding target. The market value of the Fund's assets at the valuation date was £1,842m. The smoothed market value (the six month average of the market value straddling the valuation date) of the Fund's assets at the valuation date was £1,825m representing 90% of the Fund's accrued liabilities, allowing for future pay increases. The Actuary has certified contribution rates for all Fund employers from 1 April 2017, which subject to the financial assumptions contained in the valuation, would result in the deficit being recovered over a period of no more than 22 years.

The contribution rates have been calculated using assets at their smoothed market value and financial assumptions which are consistent with the assets being taken at their smoothed market value. The main financial assumptions were as follows:

Assumptions for the 2016 Valuation	Annual Rate %
Pension Increases	2.4
Short-Term Pay Increases*	2.4
Long-Term Pay Increases	3.9
Discount Rate	5.4

*Short-term pay increases are for the period to 31 March 2020.

Assumptions are also made on the number of leavers, retirements and deaths. One of the important assumptions is the mortality of existing and future pensioners. Mortality rates have been based on up to date national standard tables adjusted for the recent experience of the Oxfordshire County Council Pension Fund and make allowance for an expectation of further improvements in mortality rates in the future.

Fund Account	2018/19	2019/20
	£'000	£'000
Contributions Receivable		
From Employer:		
Normal	-1,589	-3,167
Early Retirements	0	0
Other (ill helath retirement contribution)	-55	-96
From members	-1,392	-1,421
	-3037	-4,684
Transfers In	0	-34
Benefits Payable		
Pensions	5,463	5,724
Commutations and lump sum retirement benefits	1,256	1,444
Lup sum death benefits	0	0
Other (ill health lump sums)	12	12
125	6,730	7,180
Payments to and on account of leavers		
Individual transfers out to other schemes	0	0
Miscellaneous		
Annual Allowance Charge	195	238
Interest Payments	0	19
Refunds due to employee contribution holiday	0	0
	196	257
Net amount paybale/receivable for the year		
before top-up grant receivable / payable to		
sponsoring department	3,889	2,719
Top-up grant receivable	-3,889	-2,719
Net amount paybale / receivable for the year	0	0

Net Assets Statement	2018/19 £'000	2019/20 £'000
Net Current Assets and Liabilities		
Contributions due from employer	0	0
Pension top-up grant receivable form sponsoring		
department	0	0
Other current Assets	0	0
Pension top-up grant paybale to sponsoring		
department	419	670
Other current liabilities (other than liabilities to pay		
pensions and other benefits in the future)	13	-65
Cash balance	-432	-605
Total	0	0

Basis of Preparation

The fund reflects the financial arrangements relating to the 1992, 2006, 2015 and Retained Modified Firefighters Pension Schemes and the redress payments arising from the employee contribution holiday provision.

The financial arrangements for the Firefighters Pension Scheme 1992 were made in exercise of the power conferred by section 26 of the Fire Services Act 1947, for the Firefighters Pension Scheme 2006 and the Firefighters Pension Scheme 2015 by the power conferred by section 34 of the Fire Services Act 2004.

The accounts have been prepared in accordance with the requirements of the above powers. ∇

Programment of the employers and employees' contributions towards pension liabilities

Fire Rescue Authorities are required to make a payment into their pension fund of 4x average pensionable pay in respect of all higher tier ill health retirements and 2x average pensionable pay in respect of all lower tier ill-health retirements.

As the number of firefighters who retire on grounds of ill health varies from year to year and will cause financial volatility authorities are required to spread the charges over a period of 3 years. Oxfordshire Fire & Rescue Service had one ill health retirements in 2019/20.

Central government top-up grant

The fund is operated on the principle that employer and employee contributions together meet the full cost of pension liabilities accrued from future employment and central government (Home Office) meet the costs of paying pensions to retired Fire-fighters, net of the employee and employer contributions, by means of a top-up grant.

There are no investment assets held by the fund and where employer and employee contributions paid into the pension fund are not sufficient to meet pension payments for that year, the deficit will be met by central government top-up grant. Any surplus in the pension fund is paid back to central government.

Administration and Management

The fund is administered and managed by Oxfordshire County Council staff whose time is not rechargeable to the fund.

Benefits

The funds accounts do not take account of liabilities to pay pensions and other benefits after the year end.

Membership

The following summarises the membership of the fund as at 31 March 2020.

Membership numbers	1992 Scheme	2006 Scheme	2015 Scheme
Contributors	18	7	533
Pensioners	38	429	250
Preserved Pensions	321	53	3
Total	377	489	786

Long-term pension obligations

Details of the County Council's long-term pension obligations in respect of fire-fighters can be found in the Retirement Benefits Note 17 to the core financial statements.

Trust Funds Where Oxfordshire County Council acts as sole trustee		2018/19	2019/20	
		Value of Fund £'000	No. of funds	Value of Fund £'000
Children's	Funds for the Development of Hill End Residential Centre Criminal Injuries Compensation	71	1	59
	Awards	6	1	6
	Other (under £10,000)	1	1	1
Resources	Bequest of Property at Watlington	86	1	86
Total		164	4	152
Pag				
$\overline{\mathbf{O}}$		2018/19 2019/20		L9/20
Trust Funds Where Oxfordshire County Council acts as joint trustee		Value of £'000	No. of funds	Value of £'000
Children's	Other (under £10,000)	1	1	1
Adults	Junior Citizens Trust	4	1	8

The County Council acts as a trustee for the various funds below. The funds are invested in the Stock Market and with the County Council. They do not form part of the Balance Sheet.

Other Funds	5	2018/19 Value of Fund £'000	20 No. of funds	19/20 Value of Fund £'000
Children's	City Lectureship Scholarship Other (under £10,000)	18 24	1 6	18 24
Adults	Other (under £10,000)	9	1	8
Total		51	8	50

Actuarial gains and losses

These are changes in deficits or surpluses that arise because either actual experience or events have not been exactly the same as the assumptions adopted at the previous valuation (experience gains and losses) or the actuarial assumptions have changed.

Amortised

Written off over a period of time.

Bond Fund

A fund primarily invested in government and corporate bonds. The value of the investment changes as the market value of assets held by the fund changes.

Call Account

A call account is a deposit account with a financial institution without a fixed maturity date.

Capital Receipts

Recording the sale of capital assets.

Cash Equivalent

Short-term, highly liquid investments that are readily convertible to known amounts of cash and which are subject to an insignificant risk of changes in value.

Cash Flow

The movement of money into or out of the County Council during the financial year.

Collection Fund

A fund maintained by each district council to receive all income raised through the Council Tax and Business Rates. The County Council precepts the district councils to receive its share of Council Tax receipts.

Commutation Factor

Factor used to determine the amount of lump sum payable from the amount of annual pension commuted.

Contingent Asset

A possible asset arising from past events and whose existence will be confirmed only by the occurrence of one or more uncertain future events not wholly within the County Council's control.

Contingent Liability

A condition which exists at the balance sheet date, where the outcome will be confirmed only by the occurrence or non-occurrence of one or more uncertain future events not wholly within the County Council's control, or where it is not probable that an outflow of resources will be required to settle the obligation.

Contingent Rent

The portion of a lease payment that is not fixed at the start of the lease but is based on the future amount of a factor that changes other than with the passage of time (e.g. amount of future use, future price indices).

County Fund

The main revenue fund of the County Council into which precept income and Government grants are paid and from which day-to-day payments are made.

Creditors

Amounts owed by the County Council for work done, goods received or services rendered within the financial year for which payment has not yet been made.

Current Asset

An asset which will be used up during the next accounting period e.g. cash.

Curtailment

Early retirement costs calculated in accordance with accounting standard IAS19.

Debtors

Amounts owed to the County Council for services carried out during the financial year but not yet received.

Deferred Income

Prepaid income credited to the Balance Sheet and amortised to the Comprehensive Income and Expenditure Statement to match the benefit of the receipts over the term of the contractual arrangement.

Depreciation

The systematic write-off of the reduction in value of a tangible fixed asset due to wear and tear, passing of time and technological changes over its economic useful life.

Derecognition

Removal of an asset or liability from the Balance Sheet.

Equity instrument

A contract such as an equity share in a company.

Fa<u>ir</u> value

Fair value is defined as the price that would be received to sell an asset or participants at the measurement date

Figencial asset

A right to future economic benefits controlled by the County Council that is represented by cash, an equity instrument of another entity, a contractual right to receive cash (or another financial asset) from another entity or a contractual right to exchange financial assets/liabilities with another entity under conditions that are potentially favourable to the County Council.

Financial liability

An obligation to transfer economic benefits controlled by the County Council that is represented by a contractual obligation to deliver cash (or another financial asset) to another entity, or a contractual obligation to exchange financial assets/liabilities with another entity under conditions that are potentially unfavourable to the County Council.

Financial instruments

A financial instrument is any contract that gives rise to a financial asset of one entity and a financial liability or equity instrument of another. Financial instruments include bank deposits, investments, debtors, long-term debtors, creditors, temporary loans and borrowings.

Financial Year

The County Council's accounts cover the period from 1 April in one year to 31 March in the next year.

Fixed Asset

A tangible asset that yields benefit to the County Council and the services it provides for a period of more than one year.

General Government Grants

These are general grants paid by central government in aid of local authority services as opposed to specific grants which may only be used for a specific purpose. The main general grant is Revenue Support Grant.

Hedge Fund

A hedge fund is a form of investment partnership.

Impairment

A reduction in the carrying value of an asset arising from physical damage, obsolescence or a significant decline in market value.

Inventories

Raw materials and stores which the County Council has bought and holds in stock for use as required.

Intangible Asset

An asset that does not have physical substance but is identifiable and controlled by the organisation through custody or legal rights e.g. software licenses.

International Financial Reporting Standards (IFRS)

These are issued by the International Accounting Standards Board and provide standards for the preparation of financial statements.

Lease

A method of financing capital expenditure where a rental charge is paid for an asset for a specified period of time.

Lessee

A party to a lease agreement who makes payment to use an asset.

Lessor

A party to a lease agreement who receives payment for the use of an asset.

Liabilities

Amounts owed by the County Council which will be paid at some time in the future.

Limited Liability Partnership

A pertnership in which some or all partners have limited liabilities.

Long Term Investments

Investments that are not due to mature within the next 12 months.

ယ MGPey Market Fund

Funds are invested in short dated assets including certificates of deposits, government securities and commercial papers making them highly liquid. Money Market Funds must be AAAmf rated, invest in high credit quality assets and maintain a weighted average maturity of 60 days or fewer. Investments have a stable net asset value and dividends are paid to investors on their investment.

Mortality Assumptions – Abbreviations

S1NA, S1PA and S2PA - mortality tables issued as part of the "S1" and "S2" series of mortality tables produced by the Continuous Mortality Investigation. The "S1" mortality tables are based on mortality experience from UK self-administered pension schemes between 2000 and 2006. The "S2" mortality tables are based on mortality experience from UK self-administered pension schemes between 2004 and 2011.

Net Debt

The County Council's borrowings and finance liabilities less cash and liquid resources.

Net Operating Expenditure

The amount which it costs to provide services after any specific grants and/or income from fees and charges is taken into account, but ignoring general government grant and local taxation.

Non-current Asset

A long-term asset that is not expected to be used up or realised within the next 12 months e.g. Property, Plant and Equipment.

Non Domestic Rate

A levy on businesses based on a national rate in the pound set by the government multiplied by the 'rateable value' of the premises they occupy.

Pooled Fund

Funds from individual investors are aggregated for the purposes of investment and returns are apportioned between investors according to the size of the investment.

Pooling

Where services benefit larger areas than the local authorities which provide them, the expenditure is sometimes pooled according to a formula which reflects usage of the service.

Precept

The levy made by the precepting authority (the County Council) on billing authorities (the district councils in Oxfordshire) requiring the latter to collect income from council taxpayers on their behalf.

Private Finance Initiative (PFI)

A scheme to encourage private sector investment in the public sector. Typically these involve a private sector operator building or enhancing property and operating services on behalf of a public sector organisation.

Professional Fees

The fees paid by the County Council for professional services such as those of architects and quantity surveyors. **Provision**

An amount of money put aside in the accounts for anticipated liabilities which cannot be accurately estimated e.g. insurance provision for claims awaiting resolution.

Public Works Loan Board (PWLB)

A central government agency which provides long and shorter term loans to local authorities at interest rates slightly higher than those at which the government itself can borrow. Local authorities are able to borrow a proportion of their requirement to finance capital spending from this source.

Reserves

Amounts of money put aside to meet certain categories of expenditure in order to avoid fluctuations in the charge to the County Fund.

R enue Expenditure

The County Council's day-to-day expenditure on items which include wages, supplies and services and interest charges.

Revenue Expenditure Funded from Capital Under Statute

Capital expenditure as defined by statute that does not result in the acquisition, creation or enhancement of fixed assets and is charged to the Comprehensive Income & Expenditure Statement in accordance with the accounting policy.

RIA

Receipts received in advance.

Segregated Mandate Fund

Funds from individual investors are invested on a segregated basis so that the holdings can be directly attributed to investors.

Settlement (Retirement Benefits)

Settlement relates to a bulk transfer out of the Fund as a result of functions transferring to another organisation. It reflects the difference between the liability transferred (calculated in accordance with accounting standard IAS19) and the assets transferred to settle the liability.

Specific Grants

Grants paid by the Government in respect of specific services.

Strategic Measures

This comprises interest on balances and capital financing charges. The former involves surplus cash from the County Fund which is either invested or used to reduce the need to borrow externally. The interest received is credited to the County Fund. Capital financing charges include the minimum revenue provision required and interest on outstanding debt, together with a general revenue contribution to finance capital spending.

This page is intentionally left blank

Statement of Accounts 2019/20

Annex 2

Adjusted Differences to the Unaudited Statement of Accounts 2019/20

During the course of the audit it is normal for amendments to be made to the unaudited accounts to make corrections identified by management or to address issues raised by the external audit.

The following amendments have been made relating to technical adjustments and corrections to summary disclosures:

• Note 28. Private Finance Initiative (PFI and similar contracts – Homes for Older People)

The total cost was overstated as the service cost should have been presented net of the principal repayments, interest costs and lifecycle replacement payments. This also required correction to the 2018/19 comparator amounts. In addition, the analysis between years has been amended.

• Note 20. Grant Income

Analysis of individual grant disclosures has been reworked including individually disclosing the Covid-19 grant funding received in March 2020.

• Correction to the writeback of depreciation on asset revaluations

The correction has resulted in amendments to note 22. Property, Plant and Equipment, note 49. Revaluation Reserve and note 50. Capital Adjustment Account

• Other Changes

There have also been other minor amendments to the disclosure notes to improve presentation or clarity including the disaggregation of values to give greater transparency. This page is intentionally left blank



xx September 2020

Janet Dawson EY More London Place London SE1 2AF

Dear Janet

This letter of representations is provided in connection with your audit of the financial statements of Oxfordshire County Council ("the Council") for the year ended 31 March 2020. We recognise that obtaining representations from us concerning the information contained in this letter is a significant procedure in enabling you to form an opinion as to whether the financial statements give a true and fair view of the Council financial position of Oxfordshire County Council as of 31 March 2020 and of its financial performance (or operations) and its cash flows for the year then ended in accordance with the CIPFA LASAAC Code of Practice on Local Authority 2019/20.

We understand that the purpose of your audit of our financial statements is to express an opinion thereon and that your audit was conducted in accordance with International Standards on Auditing, which involves an examination of the accounting system, internal control and related data to the extent you considered necessary in the circumstances, and is not designed to identify - nor necessarily be expected to disclose - all fraud, shortages, errors and other irregularities, should any exist.

Accordingly, we make the following representations, which are true to the best of our knowledge and belief, having made such inquiries as we considered necessary for the purpose of appropriately informing ourselves:

A. Financial Statements and Financial Records

- 1. We have fulfilled our responsibilities, under the relevant statutory authorities, for the preparation of the financial statements in accordance with the Accounts and Audit Regulations 2015 and CIPFA LASAAC Code of Practice on Local Authority Accounting in the United Kingdom 2019/20.
- 2. We acknowledge, as members of management of the Council, our responsibility for the fair presentation of the financial statements. We believe the financial statements referred to above give a true and fair view of the financial position, financial performance (or results of operations) and cash flows of the Council in accordance with the CIPFA LASAAC Code of Practice on Local Authority Accounting in the United Kingdom 2019/20. We have approved the council financial statements.
- 3. The significant accounting policies adopted in the preparation of the financial statements are appropriately described in the financial statements.
- 4. As members of management of the Council, we believe that the Council has a system of internal controls adequate to enable the preparation of accurate financial statements in accordance with the CIPFA LASAAC Code of Practice on

Local Authority Accounting in the United Kingdom 2019/20, that are free from material misstatement, whether due to fraud or error.

5. We believe that the effects of any unadjusted audit differences, summarised in the accompanying schedule, accumulated by you during the current audit and pertaining to the latest period presented are immaterial, both individually and in the aggregate, to the financial statements taken as a whole.

B. Non-compliance with law and regulations, including fraud

- 6. We acknowledge that we are responsible to determine that the Council's activities are conducted in accordance with laws and regulations and that we are responsible to identify and address any non-compliance with applicable laws and regulations, including fraud.
- 7. We acknowledge that we are responsible for the design, implementation and maintenance of internal controls to prevent and detect fraud.
- 8. We have disclosed to you the results of our assessment of the risk that the financial statements may be materially misstated as a result of fraud.
- 9. We have disclosed to you, and provided you full access to information and any internal investigations relating to, all instances of identified or suspected non-compliance with law and regulations, including fraud, known to us that may have affected the Group or Council (regardless of the source or form and including, without limitation, allegations by "whistleblowers") including non-compliance matters:
 - involving financial statements;
 - related to laws and regulations that have a direct effect on the determination of material amounts and disclosures in the consolidated or Council's financial statements;
 - related to laws and regulations that have an indirect effect on amounts and disclosures in the financial statements, but compliance with which may be fundamental to the operations of the Group or Council's activities, its ability to continue to operate, or to avoid material penalties;
 - involving management, or employees who have significant roles in internal controls, or others; or
 - in relation to any allegations of fraud, suspected fraud or other noncompliance with laws and regulations communicated by employees, former employees, analysts, regulators or others.

C. Information Provided and Completeness of Information and Transactions

- 10. We have provided you with:
 - Access to all information of which we are aware that is relevant to the preparation of the financial statements such as records, documentation and other matters;

- Additional information that you have requested from us for the purpose of the audit; and
- Unrestricted access to persons within the entity from whom you determined it necessary to obtain audit evidence.
- 11. All material transactions have been recorded in the accounting records and are reflected in the financial statements.
- 12. We have made available to you all minutes of the meetings of the Council and its relevant committees (or summaries of actions of recent meetings for which minutes have not yet been prepared) held through the year to the most recent meeting on the following date: 27 May 2020.
- 13. We confirm the completeness of information provided regarding the identification of related parties. We have disclosed to you the identity of the Council's related parties and all related party relationships and transactions of which we are aware, including sales, purchases, loans, transfers of assets, liabilities and services, leasing arrangements, guarantees, non-monetary transactions and transactions for no consideration for the period ended, as well as related balances due to or from such parties at the [period] end. These transactions have been appropriately accounted for and disclosed in the financial statements.
- 14. We believe that the significant assumptions we used in making accounting estimates, including those measured at fair value, are reasonable.
- 15. We have disclosed to you, and the Council has complied with, all aspects of contractual agreements that could have a material effect on the financial statements in the event of non-compliance, including all covenants, conditions or other requirements of all outstanding debt.

D. Liabilities and Contingencies

- 16. All liabilities and contingencies, including those associated with guarantees, whether written or oral, have been disclosed to you and are appropriately reflected in the financial statements.
- 17. We have informed you of all outstanding and possible litigation and claims, whether or not they have been discussed with legal counsel.
- 18. We have recorded and/or disclosed, as appropriate, all liabilities related litigation and claims, both actual and contingent, and have disclosed in the financial statements all guarantees that we have given to third parties.

E. Subsequent Events

19. Other than those described in Note 58. Of the council financial statements, there have been no events, including events related to the Covid-19 pandemic, subsequent to year end which require adjustment of or disclosure in the council financial statements or notes thereto

F. Other Information

20. We acknowledge our responsibility for the preparation on the other information.

21. We confirm that the content contained within the other information is consistent with the financial statements.

H. Going Concern

22. The Accounting policies disclose all of the matters of which we are aware that are relevant to the Council's ability to continue as a going concern, including significant conditions and events, our pans for future action and the feasibility of those plans.

I. Ownership of Assets

- 23. Except for assets capitalized under finance leases, the Council has satisfactory title to all assets appearing in the balance sheet, and there are no liens or encumbrances on the Council's assets, nor has any asset been pledged as collateral. All assets to which the Council has satisfactory title appear in the balance sheet.
- 24. All agreements and options to buy back assets previously sold have been properly recorded and adequately disclosed in the council financial statements.

J. Reserves

25. We have properly recorded or disclosed in the financial statements the useable and unusable reserves.

K. Use of the Work of a Specialist

26. We agree with the findings of the specialists that we engaged to evaluate the valuation of Property, Plant and Equipment, the IAS 19 actuarial valuations of pension fund liabilities and have adequately considered the qualifications of the specialists in determining the amounts and disclosures included in the financial statements and the underlying accounting records. We did not give or cause any instructions to be given to the specialists with respect to the values or amounts derived in an attempt to bias their work, and we are not otherwise aware of any matters that have had an effect on the independence or objectivity of the specialists.

L. Asset Valuation Estimates

- 27. We believe that the measurement processes, including related assumptions and models, used to determine the accounting estimate(s) have been consistently applied and are appropriate in the context of the CIPFA LASAAC Code of Practice on Local Authority Accounting in the United Kingdom 2019/20.
- 28. We confirm that the significant assumptions used in making the estimates for PPE Valuations and Pensions Liability appropriately reflect our intent and ability to carry out specific courses of action on behalf of the entity.
- 29. We confirm that the disclosures made in the consolidated and council financial statements with respect to the accounting estimates are complete and made in accordance with the CIPFA LASAAC Code of Practice on Local Authority Accounting in the United Kingdom 2019/20.

30. We confirm that no adjustments are required to the accounting estimates and disclosures in the consolidated and council financial statements due to subsequent events, including due to the Covid-19 pandemic.

M. Retirement benefits

31. On the basis of the process established by us and having made appropriate enquiries, we are satisfied that the actuarial assumptions underlying the scheme liabilities are consistent with our knowledge of the business. All significant retirement benefits and all settlements and curtailments have been identified and properly accounted for.

Yours faithfully,

Director of Finance

Chairman of the Audit and Governance Committee

This page is intentionally left blank



Associate Partner

Ernst & Young LLP

Wessex House

19

Threefield Lane

Southampton

SO14 3QB

This matter is being dealt with by Sean Collins Email: sean.collins@oxfordshire.gov.uk

Oxfordshire County Council County Hall New Road OXFORD, OX1 1ND

OXFORDSHIRE COUNTY COUNCIL

www.oxfordshire.gov.uk

Telephone: 01865 792422 Fax: 01865 726155

Yvonne Rees Chief Executive

Date: xx July 2020

Direct Line: 07554 103465 Fax: 01865 783358

Dear Sirs

This letter of representations is provided in connection with your audit of the financial statements of Oxfordshire Pension Fund ("the Fund") for the year ended 31 March 2020. We recognise that obtaining representations from us concerning the information contained in this letter is a significant procedure in enabling you to form an opinion as to whether the financial statements give a true and fair view of the financial transactions of the Fund during the period from 1 April 2019 to 31 March 2020 and of the amount and disposition of the Fund's assets and liabilities as at 31 March 2020, other than liabilities to pay pensions and benefits after the end of the period, have been properly prepared in accordance with the CIPFA/LASAAC Code of Practice on Local Authority Accounting in the United Kingdom 2019/20.

We understand that the purpose of your audit of the Fund's financial statements is to express an opinion thereon and that your audit was conducted in accordance with International Standards on Auditing (UK), which involves an examination of the accounting system, internal control and related data to the extent you considered necessary in the circumstances, and is not designed to identify - nor necessarily be expected to disclose – all fraud, shortages, errors and other irregularities, should any exist.

Accordingly, we make the following representations, which are true to the best of our knowledge and belief, having made such inquiries as we considered necessary for the purpose of appropriately informing ourselves:

A. Financial Statements and Financial Records

- 1. We have fulfilled our responsibilities, under the relevant statutory authorities, for the preparation of the financial statements in accordance with [the Accounts and Audit Regulations 2015 and CIPFA LASAAC Code of Practice on Local Authority Accounting in the United Kingdom 2019/20.
- 2. We confirm that the Fund is a Registered Pension Scheme. We are not aware of any reason why the tax status of the scheme should change.
- 3. We acknowledge, as members of management of the Fund, our responsibility for the fair presentation of the financial statements. We believe the financial statements referred to above



Page 141

give a true and fair view of the financial position and the financial performance of the Fund in accordance with the CIPFA LASAAC Code of Practice on Local Authority Accounting in the United Kingdom 2019/20, and are free of material misstatements, including omissions. We have approved the financial statements.

- The significant accounting policies adopted in the preparation of the financial statements are 4. appropriately described in the financial statements.
- 5. As members of management of the Fund, we believe that the Fund has a system of internal controls adequate to enable the preparation of accurate financial statements in accordance with the CIPFA/LASAAC Code of Practice on Local Authority Accounting in the United Kingdom 2019/20 that are free from material misstatement, whether due to fraud or error.
- 6. There are no unadjusted audit differences identified during the current audit and pertaining to the latest period presented.

B. Non-compliance with laws and regulations including fraud

- 1. We acknowledge that we are responsible to determine that the Fund's activities are conducted in accordance with laws and regulations and that we are responsible to identify and address any non-compliance with applicable laws and regulations, including fraud.
- 2. We acknowledge that we are responsible for the design, implementation and maintenance of internal controls to prevent and detect fraud.
- 3. We have disclosed to you the results of our assessment of the risk that the financial statements may be materially misstated as a result of fraud.
- 4. We have reported to the Pensions Regulator that the scheme breached the regulatory requirement to issue annual benefits statements to all scheme members by 31 August 2017. An action plan has been agreed with the Regulator.
- 5. We have drawn to your attention all correspondence and notes of meetings with regulators.
- We have disclosed to you, and provided you full access to information and any internal 6. investigations relating to, all instances of identified or suspected non-compliance with laws and regulations, including fraud, known to us that may have affected the Fund Scheme (regardless of the source or form and including, without limitation, allegations by "whistleblowers") including non-compliance matters:
 - Involving financial improprieties;
 - Related to laws and regulations that have a direct effect on the determination of material amounts and disclosures in the Fund's financial statements;
 - Related to laws and regulations that have an indirect effect on amounts and disclosures in • the financial statements, but compliance with which may be fundamental to the operations of the Fund, its ability to continue, or to avoid material penalties;
 - Involving management, or employees who have significant roles in internal control, or • others: or
 - In relation to any allegations of fraud, suspected fraud or other non-compliance with laws • and regulations communicated by employees, former employees, analysts, regulators or others.1

Information Provided and Completeness of Information and Transactions С.

¹ ISA (UK) 240.39(c),(d), and ISA (UK) 250A.16 Page 142

- 1. We have provided you with:
 - Access to all information of which we are aware that is relevant to the preparation of the financial statements such as records, documentation and other matters.
 - Additional information that you have requested from us for the purpose of the audit.
 - Unrestricted access to persons within the entity from whom you determined it necessary to obtain audit evidence.
- 2. You have been informed of all changes to the Fund rules.
- 3. All material transactions have been recorded in the accounting records and are reflected in the financial statements.
- 4. We have made available to you all minutes of the meetings of members of the management of the Fund and committees of members of the management of the Fund (or summaries of actions of recent meetings for which minutes have not yet been prepared) held through the period to the most recent meeting on the following date: 22 July 2020.
- 5. We confirm the completeness of information provided regarding the identification of related parties. We have disclosed to you the identity of the Fund's related parties and all related party relationships and transactions of which we are aware, including sales, purchases, loans, transfers of assets, liabilities and services, leasing arrangements, guarantees, non-monetary transactions and transactions for no consideration for the period ended, as well as related balances due to or from such parties at the year end. These transactions have been appropriately accounted for and disclosed in the financial statements.
- 6. We confirm the completeness of information provided regarding annuities held in the name of the members of the management of the Fund.
- 7. We have disclosed to you, and the Fund has complied with, all aspects of contractual agreements that could have a material effect on the financial statements in the event of non-compliance, including all covenants, conditions or other requirements of all outstanding debt.
- 8. No transactions have been made which are not in the interests of the Fund members or the Fund during the fund year or subsequently.
- 9. We believe that the significant assumptions we used in making accounting estimates, including those measured at fair value, are reasonable.

D. Liabilities and Contingencies

- 1. All liabilities and contingencies, including those associated with guarantees, whether written or oral, have been disclosed to you and are appropriately reflected in the financial statements.
- 2. We have informed you of all outstanding and possible litigation and claims, whether or not they have been discussed with legal counsel.
- **3.** We have recorded and/or disclosed, as appropriate, all liabilities related litigation and claims, both actual and contingent, and confirm there are no guarantees that we have given to third parties.

E. Subsequent Events

1. There have been no events subsequent to period end which require adjustment of or disclosure in the financial statements or notes thereto.

F. Other information

1. We acknowledge our responsibility for the preparation of the other information. The other information comprises the Annual Report.

2. We confirm that the content contained within the other information is consistent with the financial statements.

G. Independence

1. We confirm that, under section 27 of the Pensions Act 1995, no members of the management of the Fund] of the Scheme is connected with, or is an associate of, Ernst & Young LLP which would render Ernst & Young LLP ineligible to act as auditor to the Scheme.

H. Derivative Financial Instruments

- 1. We confirm that the Fund has made no direct investment in derivative financial instruments.
- 2. Management has duly considered and deemed as appropriate the assumptions and methodologies used in the valuation of 'over the counter' derivative financial instruments which the Fund is holding, and these have been communicated to you.

I. Pooling investments, including the use of collective investment vehicles and shared services

1. We confirm that all investments in pooling arrangements, including the use of collective investment vehicles and shared services, meet the criteria set out in the November 2015 investment reform and criteria guidance and that the requirements of the LGPS Management and Investment of Funds Regulations 2016 in respect of these investments has been followed.

J. Actuarial valuation

1. The latest report of the actuary Hymans Robertson as at 31 March 2019 and dated 31 March 2020 has been provided to you. To the best of our knowledge and belief we confirm that the information supplied by us to the actuary was true and that no significant information was omitted which may have a bearing on his report.

K. Use of the Work of a Specialist

1. We agree with the findings of the specialists that we have engaged to value the investments held by the Fund and have adequately considered the qualifications of the specialists in determining the amounts and disclosures included in the financial statements and the underlying accounting records. We did not give or cause any instructions to be given to the specialists with respect to the values or amounts derived in an attempt to bias their work, and we are not otherwise aware of any matters that have had an effect on the independence or objectivity of the specialists.

L. Estimates

Valuation of Investments

- 1. We believe that the measurement processes, including related assumptions and models, used to determine the accounting estimate(s) have been consistently applied and are appropriate in the context of the CIPFA/LASAAC Code of Practice on Local Authority Accounting in the United Kingdom 2019/2020.
- We confirm that the significant assumptions used in making the investment valuations appropriately reflect our intent and ability to carry out the obligations of the Fund on behalf of the entity.
- 3. We confirm that the disclosures made in the financial statements with respect to the accounting estimate are complete, including the effects of the COVID-19 pandemic, and made in accordance with the CIPFA/LASAAC Code of Practice on Local Authority Accounting in the United Kingdom 2019/2020.

4. We confirm that no adjustments are required to the accounting estimate(s) and disclosures in the financial statements due to subsequent events, including due to the COVID-19 pandemic.

M. Going Concern

The financial statements disclose all the matters of which we are aware relevant to the Fund's ability to continue as a going concern, including significant conditions and events, our plans for future action, and the feasibility of those plans.

Yours faithfully,

Director of Finance

Chairman of the Audit and Governance Committee

This page is intentionally left blank